# 2022-23 FLORIDA STATE UNIVERSITY FACT BOOK



Office of Institutional Research 318 Westcott Florida State University Tallahassee, FL 32306-1359 ir.fsu.edu

July 2023

## **Executive Summary of Statistics**

First Time in College (FTIC) Admission Statistics (Summer/Fall applications) 2013 2014 2015 2016 2017 2018 2019 2020 2021 2022										
Applied	29,579	30,266	2015	29,027	35,334	50,314	58,936	63,691	65,235	78,088
Admitted	16,803	16,763	16,674	16,840	17,381	18,504	21,202	20,668	24,183	19,552
Enrolled	6,048	6,021	6,100	6,282	6,523	6,324	7,106	6,009	7,619	6,033
Average SAT Enrolled	1199.5	1211.8	1206.1	1201.8	1259.0*	1279.1*	1,275.4*	1,286.4*	1,261.7*	1,291.8*
Average SAT 3 Enrolled	1795.7	1814.2	1804.5	1797.0	1257.0	1277.1	1,275.4	1,200.4	1,201.7	1,271.0
Average ACT Enrolled	26.9	27.2	27.1	27.1	27.6	28.2	28.4	28.8	27.8	28.5
Average High School GPA	3.88	3.92	3.91	3.95	4.02	4.07	4.07	4.16	4.17	4.29
0 0										
* Beginning in 2017, the SAT test was re-designed. There is no longer a separate writing component. The scores have not been concorded.										
New FTIC Students by Res	idency (ar 2013-14	nual total 2014-15	) 2015-16	2016-17	2017-18	2018-19	2019-20	2020-21	2021-22	2022-23
In-state	5,836	5,616	5,635	5,650	5,802	5,581	6,463	5,350	6,516	5,172
Out-of-State	502	745	609	776	758	774	700	716	<u>1,149</u>	883
Total	6,338	6,361	6,244	6,426	6,560	6,355	7,163	6,066	7,665	6,055
Final Student Instruction (SIF)	files									
Student Enrollment - Fall S		2014	2015	2016	2017	2019	2010	2020	2021	2022
Full-time Undergraduate	<b>2013</b> 28,859	<b>2014</b> 29,083	<b>2015</b> 29,104	<b>2016</b> 29,248	<b>2017</b> 29,325	<b>2018</b> 29,192	<b>2019</b> 29,821	<b>2020</b> 29,115	<b>2021</b> 30,111	<b>2022</b> 29,527
		3,538	3,355			3,231		· ·	3,375	
Part-time Undergraduate Full-time Graduate	3,417 5,943	5,945	5,913	3,421 5,894	3,487 5,715	5,649	3,179 5,911	3,405 6,571	6,620	3,268 6,423
Part-time Graduate	2,092	2,027	1,906	2,035	2,148	2,409	2,803	4,039	4,523	4,465
Full-time Unclassified	335	359	372	353	300	366	2,803 310	4,059	266	4,403 314
Part-time Unclassified	831	821	823	<u>916</u>	<u>925</u>	<u> </u>	<u> </u>	672	<u>598</u>	600
Total	41,477	41,773	41,473	41,867	41,900	41,717	42,876	43,953	45,493	44,597
10(41	71,777	1,775	11,175	41,007	71,700	41,717	42,070	+3,755	+3,+75	44,577
Student Enrollment - Fall S			•		2015	2010	2010	2020	2021	2022
	2013	2014	2015	2016	2017	2018	2019	2020	2021	2022
White Female	14,617	14,392	14,045	13,916	13,836	13,753	14,158	14,504	14,787	14,506
White Male	12,255	12,206	11,826	11,513	11,329	10,779	10,832	10,845	10,839	10,499
Black Female	2,236	2,141	2,103	2,258	2,235	2,418	2,530	2,732	2,824	2,638
Black Male	1,270	1,243	1,213	1,243	1,231	1,237	1,308	1,367	1,362	1,322
Black Not Reported	2 45 6	2 75 2	2 077	4 4 5 0	4 200	4 474	4 702	F 01 (	1	0
Hispanic Female	3,456	3,752	3,877	4,152	4,300	4,474	4,723	5,016	5,449	5,339
Hispanic Male	2,770	2,917	3,118	3,259	3,343	3,425	3,573	3,743	3,979	3,833
Hispanic Not Reported	520	F 40	E A C	<b>F</b> < 1	501	(20)	(75	7(2	1	0
Asian Female	532 507	542	546	561	581	628	675 516	763	856	891
Asian Male American Indian Female	507 98	494 64	475	462	470	484 51	516	533 46	607 51	634
American Indian Male	98 61	64 52	54 33	62 38	57 27	31	43 22	40 23	21	38 17
Hawaiian/Pacific Isle Female	32	36	31	38 29	27	32 30	22	18	21	21
Hawaiian/Pacific Isle Male	33	25	24	29	27	22	16	21	22	14
Two/More Races Female	493	599	652	733	829	860	975	1,040	1,121	1,100
Two/More Races Male	354	467	516	550	593	653	691	716	791	717
Non-Resident Alien Female	978	1,074	1,137	1,199	1,149	1,101	1,096	967	1,023	1,140
Non-Resident Alien Male	1,039	1,105	1,141	1,173	1,152	1,131	1,136	1,056	1,142	1,288
Not Reported Female	366	344	364	333	338	309	261	293	316	334
Not Reported Male	380	320	318	360	382	330	300	270	278	266
Total	41,477	41,773	41,473	41,867	41,900	41,717	42,876	43,953	45,493	44,597
		12,110	12,110	12,001	12,700	,	<b>,</b>	10,700	10,170	1 190 5 1
Degrees Awarded	0010 42	0012 44	2014 45	2015 16	2016 45	0015 40	0010 40	2010 20	2020 24	0001 00
D laure et a	2012-13	<b>2013-14</b>	2014-15	2015-16	2016-17	2017-18	2018-19	2019-20	2020-21	2021-22
Baccalaureate	7,938	8,105	8,459 2,154	8,642	8,633	8,797	8,650	8,870	8,828	8,732
Master's	2,316	2,065	2,154	2,065	2,078	2,117	1,962	2,325	2,408	3,070
Specialist	52 295	49	49	53	58	53	44	50 430	53	51
Doctorate	385	436	444	406	417	448 107	446	439	410	443
Juris Doctorate	239 112	262	260	190 120	213	197	170	192	218	216
Medical Doctorate <b>Total</b>	<u>112</u> <b>11,042</b>	<u>115</u> <b>11,032</b>	<u>114</u> <b>11,480</b>	<u>11,476</u>	<u>116</u> 11,515	<u>109</u> <b>11,721</b>	<u>114</u> <b>11,386</b>	<u>115</u> <b>11,991</b>	<u>119</u> <b>12,036</b>	<u>119</u> <b>12,631</b>
101al	11,042	11,032	11,400	11,470	11,515	11,741	11,500	11,771	12,030	12,031

## **Executive Summary of Statistics**

Annual Student Full-Time						2017 19	2019 10	2010 20	2020.21	2021 22
Lower	<b>2012-13</b> 14,630.0	<b>2013-14</b> 14,154.7	<b>2014-15</b> 14,348.6	<b>2015-16</b> 14,748.3	<b>2016-17</b> 14,939.3	<b>2017-18</b> 14,855.3	<b>2018-19</b> 14,619.2	<b>2019-20</b> 15,350.1	<b>2020-21</b> 14,734.5	<b>2021-22</b> 15,449.3
Upper	16,981.0	17,280.0	17,209.9	16,844.1	17,255.4	17,546.7	17,632.2	17,580.3	17,849.8	17,788.6
Graduate	7,553.4	7,454.6	7,337.5	7,317.8	7,395.6	7,241.4	7,493.4	8,071.5	9,133.2	9,767.8
Total	<u>39,164.4</u>	38,889.3	38,896.0	38,910.2	<u>39,589.6</u>	39,643.5	<u>39,744.9</u>	41,002.0	41,717.5	43,005.7
College of Medicine (MD) Headcou		481	482	483	475	470	476	480	489	485
Nine- & Twelve-Month Sta	ate Fundeo	1 Filled F	<b>FE</b> Facult	v Position	s (exclude	s Medicin	e)			
	2013-14	2014-15	2015-16*	2016-17*	2017-18*	2018-19*	2019-20*	2020-21*	2021-22*	2022-23*
Professor	493.4	475.8	469.3	480.2	497.9	497.2	508.5	509.8	504.8	499.3
Associate Professor	327.0	320.0	320.5	311.9	296.3	297.4	299.3	327.5	349.8	352.8
Assistant Professor	254.0	273.8	284.0	287.0	291.0	302.0	347.0	328.0	301.0	271.0
Instructor	7.5	1.0	0.0	0.0	0.0	0.0	0.0	0.0	0.0	0.0
Other All Ranks	<u>371.2</u> <b>1,453.2</b>	<u>388.4</u> <b>1,458.9</b>	<u>718.8</u> <b>1,792.6</b>	<u>659.3</u> <b>1,738.4</b>	<u> </u>	<u> </u>	<u>723.20</u> <b>1,877.9</b>	<u>760.8</u> <b>1,926.1</b>	<u> </u>	<u>782.4</u> 1,905.5
						1,702.4	1,077.9	1,920.1	1,742.7	1,905.5
Nine-Month Filled Faculty						<b>2</b> 040 404	<b>2</b> 040 <b>2</b> 04	0000 04/k	0004 00vk	2022 22th
D (	2013-14	2014-15	2015-16*	2016-17*	<b>2017-18*</b>	<b>2018-19*</b>	<b>2019-20*</b>	2020-21*	<b>2021-22*</b>	2022-23*
Professor Associate Professor	\$114,574	\$115,641	\$120,467 \$25,162	\$127,745	\$132,108 \$05.241	\$135,393	\$138,087	\$140,045	\$140,670 \$102,140	\$141,935 \$104,209
Associate Professor Assistant Professor	\$78,495 \$81,255	\$81,337 \$81,835	\$85,163 \$83,867	\$91,048 \$87,034	\$95,341 \$86,977	\$97,719 \$88,652	\$99,941 \$91,182	\$100,632 \$91,882	\$103,149 \$92,776	\$104 <b>,</b> 298 \$90,808
*Beginning in 2015-16, Filled Fac	0			0	0		0	(C&G and 1	Auxiliary) fa	culty.
Total University Operating				sum to to 2016-17				2020.21	2021 22	2022.22
Education & General	<b>2013-14</b> \$519.2	<b>2014-15</b> \$563.2	<b>2015-16</b> \$599.5	\$630.8	<b>2017-18</b> \$673.8	<b>2018-19</b> \$708.0	<b>2019-20</b> \$699.1	<b>2020-21</b> \$721.8	<b>2021-22</b> \$741.9	<b>2022-23</b> \$828.0
Auxiliary Enterprises	\$263.0	\$253.0	\$255.5	\$050.8 \$252.5	\$075.8 \$262.9	\$708.0 \$270.8	\$099.1 \$283.1	\$721.8 \$276.9	\$337.0	\$828.0 \$476.4
Contracts & Grants	\$225.4	\$225.0	\$224.8	\$209.2	\$202.9 \$211.0	\$245.6	\$243.2	\$278.8	\$333.2	\$291.9
Local Funds	\$241.7	\$240.9	\$254.9	\$255.4	\$242.3	\$304.9	\$326.9	\$347.9	\$398.4	\$357.1
Total	\$1,249.4	\$1,282.2	\$1,334.7	\$1,347.9	\$1,390.0	\$1,529.3	\$1,552.2	\$1,625.4	\$1,810.4	\$1,953.3
Twition & Ease non Credit	Uour (doo	a not inclu	.do o \$20 4		foo or ¢E	ESII Cand	foomoret	udant nor	a a ma a a tam)	
Tuition & Fees per Credit	•						-	-	,	
-	2013-14	2014-15	2015-16	2016-17	2017-18	2018-19	2019-20	2020-21	2021-22	2022-23
Tuition & Fees per Credit	•						-	-	,	
Undergraduate Resident Undergraduate Non-resident	<b>2013-14</b> \$215.55 \$721.10	<b>2014-15</b> \$215.55 \$721.10	<b>2015-16</b> \$215.55 \$721.10	<b>2016-17</b> \$215.55 \$721.10	<b>2017-18</b> \$215.55 \$721.10	<b>2018-19</b> \$215.55 \$721.10	<b>2019-20</b> \$215.55 \$721.10	<b>2020-21</b> \$215.55 \$721.10	<b>2021-22</b> \$215.55 \$721.10	<b>2022-23</b> \$215.55 \$721.10
Undergraduate Resident Undergraduate Non-resident Graduate Resident	<b>2013-14</b> \$215.55 \$721.10 \$479.32	<b>2014-15</b> \$215.55 \$721.10 \$479.32	<b>2015-16</b> \$215.55 \$721.10 \$479.32	<b>2016-17</b> \$215.55 \$721.10 \$479.32	<b>2017-18</b> \$215.55 \$721.10 \$479.32	<b>2018-19</b> \$215.55 \$721.10 \$479.32	<b>2019-20</b> \$215.55 \$721.10 \$479.32	<b>2020-21</b> \$215.55 \$721.10 \$479.32	<b>2021-22</b> \$215.55 \$721.10 \$479.32	<b>2022-23</b> \$215.55 \$721.10 \$479.32
Undergraduate Resident Undergraduate Non-resident Graduate Resident Graduate Non-resident	<b>2013-14</b> \$215.55 \$721.10 \$479.32 \$1,110.72	<b>2014-15</b> \$215.55 \$721.10 \$479.32 \$1,110.72	<b>2015-16</b> \$215.55 \$721.10 \$479.32 \$1,110.72	<b>2016-17</b> \$215.55 \$721.10 \$479.32 \$1,110.72	<b>2017-18</b> \$215.55 \$721.10 \$479.32 \$1,110.72	<b>2018-19</b> \$215.55 \$721.10 \$479.32 \$1,110.72	<b>2019-20</b> \$215.55 \$721.10 \$479.32 \$1,110.72	<b>2020-21</b> \$215.55 \$721.10 \$479.32 \$1,110.72	<b>2021-22</b> \$215.55 \$721.10 \$479.32 \$1,110.72	<b>2022-23</b> \$215.55 \$721.10 \$479.32 \$1,110.72
Undergraduate Resident Undergraduate Non-resident Graduate Resident Graduate Non-resident Law Resident	<b>2013-14</b> \$215.55 \$721.10 \$479.32 \$1,110.72 \$688.11	<b>2014-15</b> \$215.55 \$721.10 \$479.32 \$1,110.72 \$688.11	<b>2015-16</b> \$215.55 \$721.10 \$479.32 \$1,110.72 \$688.11	<b>2016-17</b> \$215.55 \$721.10 \$479.32 \$1,110.72 \$688.11	<b>2017-18</b> \$215.55 \$721.10 \$479.32 \$1,110.72 \$688.11	<b>2018-19</b> \$215.55 \$721.10 \$479.32 \$1,110.72 \$688.11	<b>2019-20</b> \$215.55 \$721.10 \$479.32 \$1,110.72 \$688.11	<b>2020-21</b> \$215.55 \$721.10 \$479.32 \$1,110.72 \$688.11	<b>2021-22</b> \$215.55 \$721.10 \$479.32 \$1,110.72 \$688.11	<b>2022-23</b> \$215.55 \$721.10 \$479.32 \$1,110.72 \$688.11
Undergraduate Resident Undergraduate Non-resident Graduate Resident Graduate Non-resident Law Resident Law Non-resident	<b>2013-14</b> \$215.55 \$721.10 \$479.32 \$1,110.72 \$688.11 \$1,355.18	<b>2014-15</b> \$215.55 \$721.10 \$479.32 \$1,110.72 \$688.11 \$1,355.18	<b>2015-16</b> \$215.55 \$721.10 \$479.32 \$1,110.72 \$688.11 \$1,355.18	<b>2016-17</b> \$215.55 \$721.10 \$479.32 \$1,110.72 \$688.11 \$1,355.18	<b>2017-18</b> \$215.55 \$721.10 \$479.32 \$1,110.72 \$688.11 \$1,355.18	<b>2018-19</b> \$215.55 \$721.10 \$479.32 \$1,110.72 \$688.11 \$1,355.18	2019-20 \$215.55 \$721.10 \$479.32 \$1,110.72 \$688.11 \$1,355.18	<b>2020-21</b> \$215.55 \$721.10 \$479.32 \$1,110.72 \$688.11 \$1,355.18	<b>2021-22</b> \$215.55 \$721.10 \$479.32 \$1,110.72 \$688.11 \$1,355.18	<b>2022-23</b> \$215.55 \$721.10 \$479.32 \$1,110.72 \$688.11 \$1,355.18
Undergraduate Resident Undergraduate Non-resident Graduate Resident Graduate Non-resident Law Resident Law Non-resident Medical Resident*	<b>2013-14</b> \$215.55 \$721.10 \$479.32 \$1,110.72 \$688.11 \$1,355.18 \$24,279	<b>2014-15</b> \$215.55 \$721.10 \$479.32 \$1,110.72 \$688.11 \$1,355.18 \$24,279	<b>2015-16</b> \$215.55 \$721.10 \$479.32 \$1,110.72 \$688.11 \$1,355.18 \$25,611	<b>2016-17</b> \$215.55 \$721.10 \$479.32 \$1,110.72 \$688.11 \$1,355.18 \$25,611	<b>2017-18</b> \$215.55 \$721.10 \$479.32 \$1,110.72 \$688.11 \$1,355.18 \$25,611	<b>2018-19</b> \$215.55 \$721.10 \$479.32 \$1,110.72 \$688.11 \$1,355.18 \$25,611	2019-20 \$215.55 \$721.10 \$479.32 \$1,110.72 \$688.11 \$1,355.18 \$25,611	<b>2020-21</b> \$215.55 \$721.10 \$479.32 \$1,110.72 \$688.11 \$1,355.18 \$25,611	<b>2021-22</b> \$215.55 \$721.10 \$479.32 \$1,110.72 \$688.11 \$1,355.18 \$25,611	<b>2022-23</b> \$215.55 \$721.10 \$479.32 \$1,110.72 \$688.11 \$1,355.18 \$25,611
Undergraduate Resident Undergraduate Non-resident Graduate Resident Graduate Non-resident Law Resident Law Non-resident Medical Resident* Medical Non-resident*	<b>2013-14</b> \$215.55 \$721.10 \$479.32 \$1,110.72 \$688.11 \$1,355.18	<b>2014-15</b> \$215.55 \$721.10 \$479.32 \$1,110.72 \$688.11 \$1,355.18	<b>2015-16</b> \$215.55 \$721.10 \$479.32 \$1,110.72 \$688.11 \$1,355.18	<b>2016-17</b> \$215.55 \$721.10 \$479.32 \$1,110.72 \$688.11 \$1,355.18	<b>2017-18</b> \$215.55 \$721.10 \$479.32 \$1,110.72 \$688.11 \$1,355.18	<b>2018-19</b> \$215.55 \$721.10 \$479.32 \$1,110.72 \$688.11 \$1,355.18	2019-20 \$215.55 \$721.10 \$479.32 \$1,110.72 \$688.11 \$1,355.18	<b>2020-21</b> \$215.55 \$721.10 \$479.32 \$1,110.72 \$688.11 \$1,355.18	<b>2021-22</b> \$215.55 \$721.10 \$479.32 \$1,110.72 \$688.11 \$1,355.18	<b>2022-23</b> \$215.55 \$721.10 \$479.32 \$1,110.72 \$688.11 \$1,355.18
Undergraduate Resident Undergraduate Non-resident Graduate Resident Graduate Non-resident Law Resident Law Non-resident Medical Resident*	<b>2013-14</b> \$215.55 \$721.10 \$479.32 \$1,110.72 \$688.11 \$1,355.18 \$24,279	<b>2014-15</b> \$215.55 \$721.10 \$479.32 \$1,110.72 \$688.11 \$1,355.18 \$24,279	<b>2015-16</b> \$215.55 \$721.10 \$479.32 \$1,110.72 \$688.11 \$1,355.18 \$25,611	<b>2016-17</b> \$215.55 \$721.10 \$479.32 \$1,110.72 \$688.11 \$1,355.18 \$25,611	<b>2017-18</b> \$215.55 \$721.10 \$479.32 \$1,110.72 \$688.11 \$1,355.18 \$25,611	<b>2018-19</b> \$215.55 \$721.10 \$479.32 \$1,110.72 \$688.11 \$1,355.18 \$25,611	2019-20 \$215.55 \$721.10 \$479.32 \$1,110.72 \$688.11 \$1,355.18 \$25,611	<b>2020-21</b> \$215.55 \$721.10 \$479.32 \$1,110.72 \$688.11 \$1,355.18 \$25,611	<b>2021-22</b> \$215.55 \$721.10 \$479.32 \$1,110.72 \$688.11 \$1,355.18 \$25,611	<b>2022-23</b> \$215.55 \$721.10 \$479.32 \$1,110.72 \$688.11 \$1,355.18 \$25,611
Undergraduate Resident Undergraduate Non-resident Graduate Resident Graduate Non-resident Law Resident Law Non-resident Medical Resident* Medical Non-resident* *Block fees – two semesters	<b>2013-14</b> \$215.55 \$721.10 \$479.32 \$1,110.72 \$688.11 \$1,355.18 \$24,279 \$58,830	<b>2014-15</b> \$215.55 \$721.10 \$479.32 \$1,110.72 \$688.11 \$1,355.18 \$24,279 \$60,162	<b>2015-16</b> \$215.55 \$721.10 \$479.32 \$1,110.72 \$688.11 \$1,355.18 \$25,611 \$60,162	<b>2016-17</b> \$215.55 \$721.10 \$479.32 \$1,110.72 \$688.11 \$1,355.18 \$25,611 \$60,162	<b>2017-18</b> \$215.55 \$721.10 \$479.32 \$1,110.72 \$688.11 \$1,355.18 \$25,611 \$60,162	<b>2018-19</b> \$215.55 \$721.10 \$479.32 \$1,110.72 \$688.11 \$1,355.18 \$25,611 \$60,162	2019-20 \$215.55 \$721.10 \$479.32 \$1,110.72 \$688.11 \$1,355.18 \$25,611 \$60,162	<b>2020-21</b> \$215.55 \$721.10 \$479.32 \$1,110.72 \$688.11 \$1,355.18 \$25,611 \$60,162	<b>2021-22</b> \$215.55 \$721.10 \$479.32 \$1,110.72 \$688.11 \$1,355.18 \$25,611 \$60,162	<b>2022-23</b> \$215.55 \$721.10 \$479.32 \$1,110.72 \$688.11 \$1,355.18 \$25,611
Undergraduate Resident Undergraduate Non-resident Graduate Resident Graduate Non-resident Law Resident Law Non-resident Medical Resident* Medical Non-resident*	<b>2013-14</b> \$215.55 \$721.10 \$479.32 \$1,110.72 \$688.11 \$1,355.18 \$24,279 \$58,830	<b>2014-15</b> \$215.55 \$721.10 \$479.32 \$1,110.72 \$688.11 \$1,355.18 \$24,279 \$60,162	<b>2015-16</b> \$215.55 \$721.10 \$479.32 \$1,110.72 \$688.11 \$1,355.18 \$25,611 \$60,162	<b>2016-17</b> \$215.55 \$721.10 \$479.32 \$1,110.72 \$688.11 \$1,355.18 \$25,611 \$60,162	<b>2017-18</b> \$215.55 \$721.10 \$479.32 \$1,110.72 \$688.11 \$1,355.18 \$25,611 \$60,162	<b>2018-19</b> \$215.55 \$721.10 \$479.32 \$1,110.72 \$688.11 \$1,355.18 \$25,611 \$60,162	2019-20 \$215.55 \$721.10 \$479.32 \$1,110.72 \$688.11 \$1,355.18 \$25,611 \$60,162	<b>2020-21</b> \$215.55 \$721.10 \$479.32 \$1,110.72 \$688.11 \$1,355.18 \$25,611 \$60,162	<b>2021-22</b> \$215.55 \$721.10 \$479.32 \$1,110.72 \$688.11 \$1,355.18 \$25,611 \$60,162	<b>2022-23</b> \$215.55 \$721.10 \$479.32 \$1,110.72 \$688.11 \$1,355.18 \$25,611
Undergraduate Resident Undergraduate Non-resident Graduate Resident Graduate Non-resident Law Resident Law Non-resident Medical Resident* Medical Non-resident* *Block fees – two semesters <b>External Sources for Resea</b> Federal Government	2013-14 \$215.55 \$721.10 \$479.32 \$1,110.72 \$688.11 \$1,355.18 \$24,279 \$58,830 rch, Servic 2012-13 \$154,715	2014-15 \$215.55 \$721.10 \$479.32 \$1,110.72 \$688.11 \$1,355.18 \$24,279 \$60,162 ce and Tra 2013-14 \$174,301	2015-16 \$215.55 \$721.10 \$479.32 \$1,110.72 \$688.11 \$1,355.18 \$25,611 \$60,162 inning Fun	2016-17 \$215.55 \$721.10 \$479.32 \$1,110.72 \$688.11 \$1,355.18 \$25,611 \$60,162 ds (in tho 2015-16 \$142,484	2017-18 \$215.55 \$721.10 \$479.32 \$1,110.72 \$688.11 \$1,355.18 \$25,611 \$60,162 usands, m 2016-17 \$162,482	<b>2018-19</b> \$215.55 \$721.10 \$479.32 \$1,110.72 \$688.11 \$1,355.18 \$25,611 \$60,162 <b>ay not sun</b> <b>2017-18</b> \$177,438	2019-20 \$215.55 \$721.10 \$479.32 \$1,110.72 \$688.11 \$1,355.18 \$25,611 \$60,162 m to total of the second seco	<b>2020-21</b> \$215.55 \$721.10 \$479.32 \$1,110.72 \$688.11 \$1,355.18 \$25,611 \$60,162 <b>due to rou</b> <b>2019-20</b> \$213,796	2021-22 \$215.55 \$721.10 \$479.32 \$1,110.72 \$688.11 \$1,355.18 \$25,611 \$60,162 nding) 2020-21 \$237,977	<b>2022-23</b> \$215.55 \$721.10 \$479.32 \$1,110.72 \$688.11 \$1,355.18 \$25,611 \$60,162
Undergraduate Resident Undergraduate Non-resident Graduate Resident Graduate Non-resident Law Resident Law Non-resident Medical Resident* Medical Non-resident* *Block fees – two semesters <b>External Sources for Resea</b> Federal Government State/Local Govt.	2013-14 \$215.55 \$721.10 \$479.32 \$1,110.72 \$688.11 \$1,355.18 \$24,279 \$58,830 rch, Servic 2012-13 \$154,715 \$18,094	2014-15 \$215.55 \$721.10 \$479.32 \$1,110.72 \$688.11 \$1,355.18 \$24,279 \$60,162 ce and Tra 2013-14 \$174,301 \$20,989	2015-16 \$215.55 \$721.10 \$479.32 \$1,110.72 \$688.11 \$1,355.18 \$25,611 \$60,162 s149,605 \$24,028	2016-17 \$215.55 \$721.10 \$479.32 \$1,110.72 \$688.11 \$1,355.18 \$25,611 \$60,162 ds (in tho 2015-16 \$142,484 \$20,985	2017-18 \$215.55 \$721.10 \$479.32 \$1,110.72 \$688.11 \$1,355.18 \$25,611 \$60,162 usands, m 2016-17 \$162,482 \$21,444	2018-19 \$215.55 \$721.10 \$479.32 \$1,110.72 \$688.11 \$1,355.18 \$25,611 \$60,162 ay not sur 2017-18 \$177,438 \$26,067	2019-20 \$215.55 \$721.10 \$479.32 \$1,110.72 \$688.11 \$1,355.18 \$25,611 \$60,162 n to total 2018-19 \$180,670 \$22,273	<b>2020-21</b> \$215.55 \$721.10 \$479.32 \$1,110.72 \$688.11 \$1,355.18 \$25,611 \$60,162 <b>due to rou</b> <b>2019-20</b> \$213,796 \$21,933	2021-22 \$215.55 \$721.10 \$479.32 \$1,110.72 \$688.11 \$1,355.18 \$25,611 \$60,162 nding) 2020-21 \$237,977 \$23,062	2022-23 \$215.55 \$721.10 \$479.32 \$1,110.72 \$688.11 \$1,355.18 \$25,611 \$60,162 2021-22 \$238,732 \$24,821
Undergraduate Resident Undergraduate Non-resident Graduate Resident Graduate Non-resident Law Resident Law Non-resident Medical Resident* Medical Non-resident* *Block fees – two semesters <b>External Sources for Resea</b> Federal Government State/Local Govt. Private and Other	2013-14 \$215.55 \$721.10 \$479.32 \$1,110.72 \$688.11 \$1,355.18 \$24,279 \$58,830 rch, Servic 2012-13 \$154,715 \$18,094 \$27,375	2014-15 \$215.55 \$721.10 \$479.32 \$1,110.72 \$688.11 \$1,355.18 \$24,279 \$60,162 ce and Tra 2013-14 \$174,301 \$20,989 \$34,842	2015-16 \$215.55 \$721.10 \$479.32 \$1,110.72 \$688.11 \$1,355.18 \$25,611 \$60,162 \$60,162 \$149,605 \$24,028 \$27,195	2016-17 \$215.55 \$721.10 \$479.32 \$1,110.72 \$688.11 \$1,355.18 \$25,611 \$60,162 ds (in tho 2015-16 \$142,484 \$20,985 <u>\$26,606</u>	2017-18 \$215.55 \$721.10 \$479.32 \$1,110.72 \$688.11 \$1,355.18 \$25,611 \$60,162 usands, m 2016-17 \$162,482 \$21,444 \$26,450	2018-19 \$215.55 \$721.10 \$479.32 \$1,110.72 \$688.11 \$1,355.18 \$25,611 \$60,162 ay not sur 2017-18 \$177,438 \$26,067 \$22,792	2019-20 \$215.55 \$721.10 \$479.32 \$1,110.72 \$688.11 \$1,355.18 \$25,611 \$60,162 n to total 2018-19 \$180,670 \$22,273 \$30,703	2020-21 \$215.55 \$721.10 \$479.32 \$1,110.72 \$688.11 \$1,355.18 \$25,611 \$60,162 due to rou 2019-20 \$213,796 \$21,933 \$14,327	2021-22 \$215.55 \$721.10 \$479.32 \$1,110.72 \$688.11 \$1,355.18 \$25,611 \$60,162 nding) 2020-21 \$237,977 \$23,062 \$13,938	2022-23 \$215.55 \$721.10 \$479.32 \$1,110.72 \$688.11 \$1,355.18 \$25,611 \$60,162 2021-22 \$238,732 \$24,821 \$23,813
Undergraduate Resident Undergraduate Non-resident Graduate Resident Graduate Non-resident Law Resident Law Non-resident Medical Resident* Medical Non-resident* *Block fees – two semesters <b>External Sources for Resea</b> Federal Government State/Local Govt.	2013-14 \$215.55 \$721.10 \$479.32 \$1,110.72 \$688.11 \$1,355.18 \$24,279 \$58,830 rch, Servic 2012-13 \$154,715 \$18,094	2014-15 \$215.55 \$721.10 \$479.32 \$1,110.72 \$688.11 \$1,355.18 \$24,279 \$60,162 ce and Tra 2013-14 \$174,301 \$20,989	2015-16 \$215.55 \$721.10 \$479.32 \$1,110.72 \$688.11 \$1,355.18 \$25,611 \$60,162 s149,605 \$24,028	2016-17 \$215.55 \$721.10 \$479.32 \$1,110.72 \$688.11 \$1,355.18 \$25,611 \$60,162 ds (in tho 2015-16 \$142,484 \$20,985	2017-18 \$215.55 \$721.10 \$479.32 \$1,110.72 \$688.11 \$1,355.18 \$25,611 \$60,162 usands, m 2016-17 \$162,482 \$21,444	2018-19 \$215.55 \$721.10 \$479.32 \$1,110.72 \$688.11 \$1,355.18 \$25,611 \$60,162 ay not sur 2017-18 \$177,438 \$26,067	2019-20 \$215.55 \$721.10 \$479.32 \$1,110.72 \$688.11 \$1,355.18 \$25,611 \$60,162 n to total 2018-19 \$180,670 \$22,273	<b>2020-21</b> \$215.55 \$721.10 \$479.32 \$1,110.72 \$688.11 \$1,355.18 \$25,611 \$60,162 <b>due to rou</b> <b>2019-20</b> \$213,796 \$21,933	2021-22 \$215.55 \$721.10 \$479.32 \$1,110.72 \$688.11 \$1,355.18 \$25,611 \$60,162 nding) 2020-21 \$237,977 \$23,062	2022-23 \$215.55 \$721.10 \$479.32 \$1,110.72 \$688.11 \$1,355.18 \$25,611 \$60,162 2021-22 \$238,732 \$24,821
Undergraduate Resident Undergraduate Non-resident Graduate Resident Graduate Non-resident Law Resident Law Non-resident Medical Resident* Medical Non-resident* *Block fees – two semesters <b>External Sources for Resea</b> Federal Government State/Local Govt. Private and Other	2013-14 \$215.55 \$721.10 \$479.32 \$1,110.72 \$688.11 \$1,355.18 \$24,279 \$58,830 rch, Servic 2012-13 \$154,715 \$18,094 <u>\$27,375</u> \$200,183 s (includes)	2014-15 \$215.55 \$721.10 \$479.32 \$1,110.72 \$688.11 \$1,355.18 \$24,279 \$60,162 ce and Tra 2013-14 \$174,301 \$20,989 <u>\$34,842</u> \$230,133 s all unive	2015-16 \$215.55 \$721.10 \$479.32 \$1,110.72 \$688.11 \$1,355.18 \$25,611 \$60,162 ining Fun 2014-15 \$149,605 \$24,028 <u>\$27,195</u> \$200,828 rsity librau	2016-17 \$215.55 \$721.10 \$479.32 \$1,110.72 \$688.11 \$1,355.18 \$25,611 \$60,162 ds (in tho 2015-16 \$142,484 \$20,985 <u>\$26,606</u> \$190,075 ries)	2017-18 \$215.55 \$721.10 \$479.32 \$1,110.72 \$688.11 \$1,355.18 \$25,611 \$60,162 usands, m 2016-17 \$162,482 \$21,444 \$26,450 \$210,377	2018-19 \$215.55 \$721.10 \$479.32 \$1,110.72 \$688.11 \$1,355.18 \$25,611 \$60,162 ay not sun 2017-18 \$177,438 \$26,067 \$22,792 \$226,296	2019-20 \$215.55 \$721.10 \$479.32 \$1,110.72 \$688.11 \$1,355.18 \$25,611 \$60,162 m to total of 2018-19 \$180,670 \$22,273 \$30,703 \$233,646	2020-21 \$215.55 \$721.10 \$479.32 \$1,110.72 \$688.11 \$1,355.18 \$25,611 \$60,162 due to rou 2019-20 \$213,796 \$21,933 <u>\$14,327</u> \$250,057	2021-22 \$215.55 \$721.10 \$479.32 \$1,110.72 \$688.11 \$1,355.18 \$25,611 \$60,162 nding) 2020-21 \$237,977 \$23,062 \$13,938 \$274,977	2022-23 \$215.55 \$721.10 \$479.32 \$1,110.72 \$688.11 \$1,355.18 \$25,611 \$60,162 2021-22 \$238,732 \$24,821 \$23,813 \$287,367
Undergraduate Resident Undergraduate Non-resident Graduate Resident Graduate Non-resident Law Resident Law Non-resident Medical Resident* Medical Non-resident* *Block fees – two semesters <b>External Sources for Resea</b> Federal Government State/Local Govt. Private and Other <b>Total</b> University Library Statistic	2013-14 \$215.55 \$721.10 \$479.32 \$1,110.72 \$688.11 \$1,355.18 \$24,279 \$58,830 rch, Servic 2012-13 \$154,715 \$18,094 <u>\$27,375</u> \$200,183 s (includes 2012-13	2014-15 \$215.55 \$721.10 \$479.32 \$1,110.72 \$688.11 \$1,355.18 \$24,279 \$60,162 ce and Tra 2013-14 \$174,301 \$20,989 \$34,842 \$230,133 s all unive 2013-14	2015-16 \$215.55 \$721.10 \$479.32 \$1,110.72 \$688.11 \$1,355.18 \$25,611 \$60,162 ining Fun 2014-15 \$149,605 \$24,028 <u>\$27,195</u> \$200,828 rsity librat 2014-15	2016-17 \$215.55 \$721.10 \$479.32 \$1,110.72 \$688.11 \$1,355.18 \$25,611 \$60,162 ds (in tho 2015-16 \$142,484 \$20,985 <u>\$26,606</u> \$190,075 ties) 2015-16	2017-18 \$215.55 \$721.10 \$479.32 \$1,110.72 \$688.11 \$1,355.18 \$25,611 \$60,162 usands, m 2016-17 \$162,482 \$21,444 \$26,450 \$210,377 2016-17	2018-19 \$215.55 \$721.10 \$479.32 \$1,110.72 \$688.11 \$1,355.18 \$25,611 \$60,162 ay not sun 2017-18 \$177,438 \$26,067 \$22,792 \$226,296 2017-18	2019-20 \$215.55 \$721.10 \$479.32 \$1,110.72 \$688.11 \$1,355.18 \$25,611 \$60,162 n to total 2018-19 \$180,670 \$22,273 <u>\$30,703</u> \$233,646 2018-19	2020-21 \$215.55 \$721.10 \$479.32 \$1,110.72 \$688.11 \$1,355.18 \$25,611 \$60,162 due to rou 2019-20 \$213,796 \$21,933 \$14,327 \$250,057 2019-20	2021-22 \$215.55 \$721.10 \$479.32 \$1,110.72 \$688.11 \$1,355.18 \$25,611 \$60,162 nding) 2020-21 \$237,977 \$23,062 \$13,938 \$274,977 2020-21	2022-23 \$215.55 \$721.10 \$479.32 \$1,110.72 \$688.11 \$1,355.18 \$25,611 \$60,162 2021-22 \$238,732 \$24,821 \$23,813 \$287,367 2021-22
Undergraduate Resident Undergraduate Non-resident Graduate Resident Graduate Non-resident Law Resident Law Non-resident Medical Resident* Medical Non-resident* *Block fees – two semesters <b>External Sources for Resea</b> Federal Government State/Local Govt. Private and Other <b>Total</b> <b>University Library Statistic</b> Volumes (in thousands)	2013-14 \$215.55 \$721.10 \$479.32 \$1,110.72 \$688.11 \$1,355.18 \$24,279 \$58,830 rch, Servic 2012-13 \$154,715 \$18,094 <u>\$27,375</u> \$200,183 s (includes 2012-13 2,327	2014-15 \$215.55 \$721.10 \$479.32 \$1,110.72 \$688.11 \$1,355.18 \$24,279 \$60,162 ce and Tra 2013-14 \$174,301 \$20,989 <u>\$34,842</u> \$230,133 s all unive 2013-14 2,442	2015-16 \$215.55 \$721.10 \$479.32 \$1,110.72 \$688.11 \$1,355.18 \$25,611 \$60,162 ining Fun 2014-15 \$149,605 \$24,028 <u>\$27,195</u> \$200,828 rsity librau 2014-15 2,819	2016-17 \$215.55 \$721.10 \$479.32 \$1,110.72 \$688.11 \$1,355.18 \$25,611 \$60,162 ds (in tho 2015-16 \$142,484 \$20,985 <u>\$26,606</u> \$190,075 ties) 2015-16 2,331	2017-18 \$215.55 \$721.10 \$479.32 \$1,110.72 \$688.11 \$1,355.18 \$25,611 \$60,162 usands, m 2016-17 \$162,482 \$21,444 \$26,450 \$210,377 2016-17 1,754	2018-19 \$215.55 \$721.10 \$479.32 \$1,110.72 \$688.11 \$1,355.18 \$25,611 \$60,162 ay not sun 2017-18 \$177,438 \$26,067 <u>\$22,792</u> \$226,296 2017-18 1,891	2019-20 \$215.55 \$721.10 \$479.32 \$1,110.72 \$688.11 \$1,355.18 \$25,611 \$60,162 n to total 2018-19 \$180,670 \$22,273 <u>\$30,703</u> \$233,646 2018-19 2,146	2020-21 \$215.55 \$721.10 \$479.32 \$1,110.72 \$688.11 \$1,355.18 \$25,611 \$60,162 due to rou 2019-20 \$213,796 \$21,933 <u>\$14,327</u> \$250,057 2019-20 2,241	2021-22 \$215.55 \$721.10 \$479.32 \$1,110.72 \$688.11 \$1,355.18 \$25,611 \$60,162 nding) 2020-21 \$237,977 \$23,062 \$13,938 \$274,977 2020-21 2,380	2022-23 \$215.55 \$721.10 \$479.32 \$1,110.72 \$688.11 \$1,355.18 \$25,611 \$60,162 2021-22 \$238,732 \$24,821 \$23,813 \$287,367 2021-22 1,781
Undergraduate Resident Undergraduate Non-resident Graduate Resident Graduate Non-resident Law Resident Law Non-resident Medical Resident* Medical Non-resident* *Block fees – two semesters <b>External Sources for Resea</b> Federal Government State/Local Govt. Private and Other <b>Total</b> <b>University Library Statistic</b> Volumes (in thousands) e-books (in thousands)	2013-14 \$215.55 \$721.10 \$479.32 \$1,110.72 \$688.11 \$1,355.18 \$24,279 \$58,830 rch, Servic 2012-13 \$154,715 \$18,094 <u>\$27,375</u> \$200,183 s (include: 2012-13 2,327 376	2014-15 \$215.55 \$721.10 \$479.32 \$1,110.72 \$688.11 \$1,355.18 \$24,279 \$60,162 ce and Tra 2013-14 \$174,301 \$20,989 <u>\$34,842</u> \$230,133 s all unive 2013-14 2,442 394	2015-16 \$215.55 \$721.10 \$479.32 \$1,110.72 \$688.11 \$1,355.18 \$25,611 \$60,162 ining Fun 2014-15 \$149,605 \$24,028 <u>\$27,195</u> \$200,828 rsity libran 2014-15 2,819 1,245	2016-17 \$215.55 \$721.10 \$479.32 \$1,110.72 \$688.11 \$1,355.18 \$25,611 \$60,162 ds (in tho 2015-16 \$142,484 \$20,985 <u>\$26,606</u> \$190,075 ies) 2015-16 2,331 1,609	2017-18 \$215.55 \$721.10 \$479.32 \$1,110.72 \$688.11 \$1,355.18 \$25,611 \$60,162 usands, m 2016-17 \$162,482 \$21,444 <u>\$26,450</u> \$210,377 2016-17 1,754 1,929	2018-19 \$215.55 \$721.10 \$479.32 \$1,110.72 \$688.11 \$1,355.18 \$25,611 \$60,162 ay not sun 2017-18 \$177,438 \$26,067 \$22,792 \$226,296 2017-18 1,891 2,847	2019-20 \$215.55 \$721.10 \$479.32 \$1,110.72 \$688.11 \$1,355.18 \$25,611 \$60,162 m to total 2018-19 \$180,670 \$22,273 <u>\$30,703</u> \$233,646 2018-19 2,146 1,825	2020-21 \$215.55 \$721.10 \$479.32 \$1,110.72 \$688.11 \$1,355.18 \$25,611 \$60,162 due to rou 2019-20 \$213,796 \$21,933 <u>\$14,327</u> \$250,057 2019-20 2,241 2,361	2021-22 \$215.55 \$721.10 \$479.32 \$1,110.72 \$688.11 \$1,355.18 \$25,611 \$60,162 nding) 2020-21 \$237,977 \$23,062 \$13,938 \$274,977 2020-21 2,380 1,642	2022-23 \$215.55 \$721.10 \$479.32 \$1,110.72 \$688.11 \$1,355.18 \$25,611 \$60,162 2021-22 \$238,732 \$24,821 <u>\$23,813</u> \$287,367 2021-22 1,781 2,124
Undergraduate Resident Undergraduate Non-resident Graduate Resident Graduate Non-resident Law Resident Law Non-resident Medical Resident* Medical Non-resident* *Block fees – two semesters <b>External Sources for Resea</b> Federal Government State/Local Govt. Private and Other <b>Total</b> University Library Statistic Volumes (in thousands) e-books (in thousands) Electronic Journals	2013-14 \$215.55 \$721.10 \$479.32 \$1,110.72 \$688.11 \$1,355.18 \$24,279 \$58,830 rch, Servic 2012-13 \$154,715 \$18,094 <u>\$27,375</u> \$200,183 s (includes 2012-13 2,327 376 86,570	2014-15 \$215.55 \$721.10 \$479.32 \$1,110.72 \$688.11 \$1,355.18 \$24,279 \$60,162 2013-14 \$174,301 \$20,989 <u>\$34,842</u> \$230,133 s all unive 2013-14 2,442 394 95,299	2015-16 \$215.55 \$721.10 \$479.32 \$1,110.72 \$688.11 \$1,355.18 \$25,611 \$60,162 ining Fun 2014-15 \$149,605 \$24,028 <u>\$27,195</u> \$200,828 rsity librau 2014-15 2,819 1,245 119,385	2016-17 \$215.55 \$721.10 \$479.32 \$1,110.72 \$688.11 \$1,355.18 \$25,611 \$60,162 ds (in tho 2015-16 \$142,484 \$20,985 <u>\$26,606</u> \$190,075 ties) 2015-16 2,331 1,609 125,007	2017-18 \$215.55 \$721.10 \$479.32 \$1,110.72 \$688.11 \$1,355.18 \$25,611 \$60,162 usands, m 2016-17 \$162,482 \$21,444 <u>\$26,450</u> \$210,377 2016-17 1,754 1,929 224,836	2018-19 \$215.55 \$721.10 \$479.32 \$1,110.72 \$688.11 \$1,355.18 \$25,611 \$60,162 ay not sun 2017-18 \$177,438 \$26,067 \$22,792 \$226,296 2017-18 1,891 2,847 335,627	2019-20 \$215.55 \$721.10 \$479.32 \$1,110.72 \$688.11 \$1,355.18 \$25,611 \$60,162 m to total 2018-19 \$180,670 \$22,273 \$30,703 \$233,646 2018-19 2,146 1,825 334,556	2020-21 \$215.55 \$721.10 \$479.32 \$1,110.72 \$688.11 \$1,355.18 \$25,611 \$60,162 due to rou 2019-20 \$213,796 \$21,933 \$14,327 \$250,057 2019-20 2,241 2,361 378,681	2021-22 \$215.55 \$721.10 \$479.32 \$1,110.72 \$688.11 \$1,355.18 \$25,611 \$60,162 nding) 2020-21 \$237,977 \$23,062 \$13,938 \$274,977 2020-21 2,380 1,642 371,783	2022-23 \$215.55 \$721.10 \$479.32 \$1,110.72 \$688.11 \$1,355.18 \$25,611 \$60,162 2021-22 \$238,732 \$24,821 \$23,813 \$287,367 2021-22 1,781 2,124 119,159
Undergraduate Resident Undergraduate Non-resident Graduate Resident Graduate Non-resident Law Resident Law Non-resident Medical Resident* Medical Resident* Medical Non-resident* *Block fees – two semesters <b>External Sources for Resea</b> Federal Government State/Local Govt. Private and Other <b>Total</b> <b>University Library Statistic</b> Volumes (in thousands) e-books (in thousands) Electronic Journals Databases	2013-14 \$215.55 \$721.10 \$479.32 \$1,110.72 \$688.11 \$1,355.18 \$24,279 \$58,830 rch, Servic 2012-13 \$154,715 \$18,094 <u>\$27,375</u> \$200,183 s (include: 2,327 376 86,570 887	2014-15 \$215.55 \$721.10 \$479.32 \$1,110.72 \$688.11 \$1,355.18 \$24,279 \$60,162 ce and Tra 2013-14 \$174,301 \$20,989 <u>\$34,842</u> \$230,133 s all unive 2013-14 2,442 394 95,299 1,047	2015-16 \$215.55 \$721.10 \$479.32 \$1,110.72 \$688.11 \$1,355.18 \$25,611 \$60,162 ining Fun 2014-15 \$149,605 \$24,028 <u>\$27,195</u> \$200,828 rsity libran 2014-15 2,819 1,245	2016-17 \$215.55 \$721.10 \$479.32 \$1,110.72 \$688.11 \$1,355.18 \$25,611 \$60,162 ds (in tho 2015-16 \$142,484 \$20,985 <u>\$26,606</u> \$190,075 ies) 2015-16 2,331 1,609	2017-18 \$215.55 \$721.10 \$479.32 \$1,110.72 \$688.11 \$1,355.18 \$25,611 \$60,162 usands, m 2016-17 \$162,482 \$21,444 <u>\$26,450</u> \$210,377 2016-17 1,754 1,929	2018-19 \$215.55 \$721.10 \$479.32 \$1,110.72 \$688.11 \$1,355.18 \$25,611 \$60,162 ay not sun 2017-18 \$177,438 \$26,067 \$22,792 \$226,296 2017-18 1,891 2,847	2019-20 \$215.55 \$721.10 \$479.32 \$1,110.72 \$688.11 \$1,355.18 \$25,611 \$60,162 m to total 2018-19 \$180,670 \$22,273 <u>\$30,703</u> \$233,646 2018-19 2,146 1,825	2020-21 \$215.55 \$721.10 \$479.32 \$1,110.72 \$688.11 \$1,355.18 \$25,611 \$60,162 due to rou 2019-20 \$213,796 \$21,933 <u>\$14,327</u> \$250,057 2019-20 2,241 2,361	2021-22 \$215.55 \$721.10 \$479.32 \$1,110.72 \$688.11 \$1,355.18 \$25,611 \$60,162 nding) 2020-21 \$237,977 \$23,062 \$13,938 \$274,977 2020-21 2,380 1,642	2022-23 \$215.55 \$721.10 \$479.32 \$1,110.72 \$688.11 \$1,355.18 \$25,611 \$60,162 2021-22 \$238,732 \$24,821 <u>\$23,813</u> \$287,367 2021-22 1,781 2,124
Undergraduate Resident Undergraduate Non-resident Graduate Resident Graduate Non-resident Law Resident Law Non-resident Medical Resident* Medical Resident* Medical Non-resident* *Block fees – two semesters <b>External Sources for Resea</b> Federal Government State/Local Govt. Private and Other <b>Total</b> University Library Statistic Volumes (in thousands) e-books (in thousands) Electronic Journals Databases Library Expenditures (in th	2013-14 \$215.55 \$721.10 \$479.32 \$1,110.72 \$688.11 \$1,355.18 \$24,279 \$58,830 rch, Servic 2012-13 \$154,715 \$18,094 <u>\$27,375</u> \$200,183 s (include: 2012-13 2,327 376 86,570 887 nousands):	2014-15 \$215.55 \$721.10 \$479.32 \$1,110.72 \$688.11 \$1,355.18 \$24,279 \$60,162 ce and Tra 2013-14 \$174,301 \$20,989 <u>\$34,842</u> \$230,133 s all unive 2013-14 2,442 394 95,299 1,047	2015-16 \$215.55 \$721.10 \$479.32 \$1,110.72 \$688.11 \$1,355.18 \$25,611 \$60,162 	2016-17 \$215.55 \$721.10 \$479.32 \$1,110.72 \$688.11 \$1,355.18 \$25,611 \$60,162 ds (in tho 2015-16 \$142,484 \$20,985 <u>\$26,606</u> \$190,075 ties) 2015-16 2,331 1,609 125,007 1,144	2017-18 \$215.55 \$721.10 \$479.32 \$1,110.72 \$688.11 \$1,355.18 \$25,611 \$60,162 usands, m 2016-17 \$162,482 \$21,444 \$26,450 \$210,377 2016-17 1,754 1,929 224,836 434	2018-19 \$215.55 \$721.10 \$479.32 \$1,110.72 \$688.11 \$1,355.18 \$25,611 \$60,162 ay not sun 2017-18 \$177,438 \$26,067 <u>\$22,792</u> \$226,296 2017-18 1,891 2,847 335,627 446	2019-20 \$215.55 \$721.10 \$479.32 \$1,110.72 \$688.11 \$1,355.18 \$25,611 \$60,162 n to total of the second seco	2020-21 \$215.55 \$721.10 \$479.32 \$1,110.72 \$688.11 \$1,355.18 \$25,611 \$60,162 due to rou 2019-20 \$213,796 \$21,933 <u>\$14,327</u> \$250,057 2019-20 2,241 2,361 378,681 632	2021-22 \$215.55 \$721.10 \$479.32 \$1,110.72 \$688.11 \$1,355.18 \$25,611 \$60,162 nding) 2020-21 \$237,977 \$23,062 \$13,938 \$274,977 2020-21 2,380 1,642 371,783 652	2022-23 \$215.55 \$721.10 \$479.32 \$1,110.72 \$688.11 \$1,355.18 \$25,611 \$60,162 2021-22 \$238,732 \$24,821 \$238,732 \$24,821 \$238,732 \$24,821 \$238,732 \$24,821 \$238,732 \$24,821 \$23,813 \$287,367 2021-22 1,781 2,124 119,159 653
Undergraduate Resident Undergraduate Non-resident Graduate Resident Graduate Non-resident Law Resident Law Non-resident Medical Resident* Medical Resident* Medical Non-resident* *Block fees – two semesters <b>External Sources for Resea</b> Federal Government State/Local Govt. Private and Other <b>Total</b> University Library Statistic Volumes (in thousands) e-books (in thousands) Electronic Journals Databases Library Expenditures (in th Books/Related Materials	2013-14 \$215.55 \$721.10 \$479.32 \$1,110.72 \$688.11 \$1,355.18 \$24,279 \$58,830 rch, Servic 2012-13 \$154,715 \$18,094 <u>\$27,375</u> \$200,183 s (include: 2012-13 2,327 376 86,570 887 nousands): \$8,909	2014-15 \$215.55 \$721.10 \$479.32 \$1,110.72 \$688.11 \$1,355.18 \$24,279 \$60,162 ce and Tra 2013-14 \$174,301 \$20,989 <u>\$34,842</u> \$230,133 s all unive 2013-14 2,442 394 95,299 1,047 : \$9,441	2015-16 \$215.55 \$721.10 \$479.32 \$1,110.72 \$688.11 \$1,355.18 \$25,611 \$60,162 	2016-17 \$215.55 \$721.10 \$479.32 \$1,110.72 \$688.11 \$1,355.18 \$25,611 \$60,162 ds (in tho 2015-16 \$142,484 \$20,985 <u>\$26,606</u> \$190,075 ties) 2015-16 2,331 1,609 125,007 1,144 \$10,410	2017-18 \$215.55 \$721.10 \$479.32 \$1,110.72 \$688.11 \$1,355.18 \$25,611 \$60,162 usands, m 2016-17 \$162,482 \$21,444 \$26,450 \$210,377 2016-17 1,754 1,929 224,836 434 \$10,246	2018-19 \$215.55 \$721.10 \$479.32 \$1,110.72 \$688.11 \$1,355.18 \$25,611 \$60,162 ay not sun 2017-18 \$177,438 \$26,067 <u>\$22,792</u> \$226,296 2017-18 1,891 2,847 335,627 446 \$10,653	2019-20 \$215.55 \$721.10 \$479.32 \$1,110.72 \$688.11 \$1,355.18 \$25,611 \$60,162 n to total of the second seco	2020-21 \$215.55 \$721.10 \$479.32 \$1,110.72 \$688.11 \$1,355.18 \$25,611 \$60,162 due to rou 2019-20 \$213,796 \$21,933 <u>\$14,327</u> \$250,057 2019-20 2,241 2,361 378,681 632 \$10,486	2021-22 \$215.55 \$721.10 \$479.32 \$1,110.72 \$688.11 \$1,355.18 \$25,611 \$60,162 nding) 2020-21 \$237,977 \$23,062 \$13,938 \$274,977 2020-21 2,380 1,642 371,783 652 \$9,837	2022-23 \$215.55 \$721.10 \$479.32 \$1,110.72 \$688.11 \$1,355.18 \$25,611 \$60,162 2021-22 \$238,732 \$24,821 \$238,732 \$24,821 \$238,732 \$24,821 \$238,732 \$24,821 \$238,732 \$24,821 \$238,7367 2021-22 1,781 2,124 119,159 653 \$15,348
Undergraduate Resident Undergraduate Non-resident Graduate Resident Graduate Non-resident Law Resident Law Non-resident Medical Resident* Medical Resident* *Block fees – two semesters <b>External Sources for Resea</b> Federal Government State/Local Govt. Private and Other <b>Total</b> University Library Statistic Volumes (in thousands) e-books (in thousands) Electronic Journals Databases Library Expenditures (in th	2013-14 \$215.55 \$721.10 \$479.32 \$1,110.72 \$688.11 \$1,355.18 \$24,279 \$58,830 rch, Servic 2012-13 \$154,715 \$18,094 <u>\$27,375</u> \$200,183 s (include: 2012-13 2,327 376 86,570 887 nousands):	2014-15 \$215.55 \$721.10 \$479.32 \$1,110.72 \$688.11 \$1,355.18 \$24,279 \$60,162 ce and Tra 2013-14 \$174,301 \$20,989 <u>\$34,842</u> \$230,133 s all unive 2013-14 2,442 394 95,299 1,047	2015-16 \$215.55 \$721.10 \$479.32 \$1,110.72 \$688.11 \$1,355.18 \$25,611 \$60,162 	2016-17 \$215.55 \$721.10 \$479.32 \$1,110.72 \$688.11 \$1,355.18 \$25,611 \$60,162 ds (in tho 2015-16 \$142,484 \$20,985 <u>\$26,606</u> \$190,075 ties) 2015-16 2,331 1,609 125,007 1,144	2017-18 \$215.55 \$721.10 \$479.32 \$1,110.72 \$688.11 \$1,355.18 \$25,611 \$60,162 usands, m 2016-17 \$162,482 \$21,444 \$26,450 \$210,377 2016-17 1,754 1,929 224,836 434	2018-19 \$215.55 \$721.10 \$479.32 \$1,110.72 \$688.11 \$1,355.18 \$25,611 \$60,162 ay not sun 2017-18 \$177,438 \$26,067 <u>\$22,792</u> \$226,296 2017-18 1,891 2,847 335,627 446	2019-20 \$215.55 \$721.10 \$479.32 \$1,110.72 \$688.11 \$1,355.18 \$25,611 \$60,162 n to total of the second seco	2020-21 \$215.55 \$721.10 \$479.32 \$1,110.72 \$688.11 \$1,355.18 \$25,611 \$60,162 due to rou 2019-20 \$213,796 \$21,933 <u>\$14,327</u> \$250,057 2019-20 2,241 2,361 378,681 632	2021-22 \$215.55 \$721.10 \$479.32 \$1,110.72 \$688.11 \$1,355.18 \$25,611 \$60,162 nding) 2020-21 \$237,977 \$23,062 \$13,938 \$274,977 2020-21 2,380 1,642 371,783 652	2022-23 \$215.55 \$721.10 \$479.32 \$1,110.72 \$688.11 \$1,355.18 \$25,611 \$60,162 2021-22 \$238,732 \$24,821 \$238,732 \$24,821 \$238,732 \$24,821 \$238,732 \$24,821 \$238,732 \$24,821 \$23,813 \$287,367 2021-22 1,781 2,124 119,159 653

Florida State University - Office of Institutional Research - ir.fsu.edu

This 2022-23 Florida State University Fact Book provides the most current data available for a general description of the activities of the university. Student information is provided through the Fall 2022 semester, or the 2022-23 academic year for annual figures. Other data are as current as could be obtained at the time of publication. A version of this fact book and an archive of past editions may be found online at: <u>https://ir.fsu.edu/factbook.aspx</u>

#### INTRODUCTION

Mission, Vision, and Strategic Priorities of Florida State University	1
Florida State University Perspective	2
Seal of Florida State University	3
History of Florida State University	4
History of Florida State University Accreditations	6
Florida State University Colleges and Schools	
Governing Boards - Florida State University's Board of Trustees	9
Governing Boards - State University System	
Historical Presidents and Current Officers of the University	
Operating Budget, 2022-23	
Education and General Allocated Resources by Program Component, 2022-23	
External Sources for Research, Service, and Training Funds	
Organizational Structure	15
Tallahassee/Leon County, Florida	16

#### **STUDENTS**

Student Characteristics, Fall 2022 1	
First Time in College (FTIC) Admission Statistics	9
New Student Headcount by Residency	0
Headcount Enrollment (by Gender, Ethnicity, Level, Status, Campus, and Age), Fall Semesters	2
Headcount Enrollment (by School/College), Fall Semesters	3
Geographical Origin of Students by Florida County, Fall Semesters	4
Geographical Origin of Students by State, Fall Semesters	6
Geographical Origin of Students by Country, Fall 2022	8
Geographical Origin of First Time in College (FTIC) Students by Florida County, Fall 2022 2	9
First Time in College (FTIC) Students by High School and State, Fall 2022 3	0
Florida Community/Junior/State College Transfers to FSU, Fall Semesters	1
Retention and Graduation Rates for Full-Time FTICs	2
Retention and Graduation Rates for Full-Time Transfers	4
Total Student Credit Hours by Course Level and Class Level, Fall 2022	6
Total Student Credit Hours by Department, Fall 2022 3	7
Total Student Credit Hours and Headcount by Level/Semester4	0
Annual Full-Time Equivalent (National Standard FTE) Enrollment (2016-17 through 2021-22 by Department) 4	1
Annual FTE Enrollment by College (2016-17 through 2021-22) 4	
Headcount Summaries by Academic Department (Fall 2020 – Fall 2022) 5	0
Headcount Summaries by College, Fall Semesters (Fall 2018 – Fall 2022) 5	3
Degrees Awarded by Program: 2021-22 (Summer, Fall, Spring) 5	5
Degrees Awarded by College by Year (2016-17 – 2021-22) 5	
Enrollment History: Headcount by Level (Fall Terms Since 1905) 6	
Residence of Alumni by State	1
Residence of Alumni by Florida County 6	2
Panama City Campus Student Headcount Enrollment, Fall Semesters 6	3
Distance Learning Course Enrollment and Student Credit Hours 6	
Enrollment by Location (Campus, Site, International Location)	7

#### FACULTY AND STAFF

Faculty Characteristics and Citations	69
Faculty Positions	70
Fall Headcount & Annual Student FTE per Filled Faculty Positions	71
Mean Salary by Rank for Nine-Month Filled Faculty, 2022-23	72
Faculty Salary Trends	73
College of Medicine Faculty	74
Sources of Doctoral Degree, Instructional Faculty	. 75
Tenured Faculty by Age, 2022-23	76
Faculty Senate	.77
Full-time Employees by Occupational Category, Ethnicity and Gender, Fall 2022	78
Employee Raise Information - Percentages	79

#### AWARDS AND HONORS

Eminent Scholar Chairs	81
Krafft, Daisy Parker Flory, and McKenzie Professors	82
The President & Provost's Named Professorship Program	83
Robert O. Lawton Distinguished Professors	86
Florida State University Distinguished Teachers	87
University Teaching Awards	88
Distinguished Research Professor Awards	92
Developing Scholars	93
Mentor Awards	95
University Advising Award	96
Diversity & Inclusion, and Other Faculty and Staff Awards	97
Ross Oglesby Award	
Honorary Degrees Awarded and Westcott Distinguished Service Medal Recipients	99

#### SUPPORT SERVICES

Institutes and Research Centers	103
University Libraries	106
FSU Buildings - Some Facts	107
FSU Buildings - Gross Square Feet and Number of Rooms	109
Net Assignable Square Footage (NASF) by College	111
Florida State University Site and Acreage Holdings	112
Center for Academic & Professional Development (CAPD)	113
Division of Student Affairs	
University Housing	117
Office of Financial Aid	
Intercollegiate Athletics	. 119
Florida State University Ensembles	121

#### APPENDIX

Florida State University Degree Program Inventory as of July 2023 App	endix	А
Glossary App	vendix	В

The Florida State University Fact Book is published annually by the Office of Institutional Research. In conjunction with the entire Institutional Research staff and departments across campus, information is compiled by Heather Epstein-Diaz, Andrew Brady, and Interns Maverick Haghighat Schiller (project lead), Karolina Lehel, Gabi Mastando, Martyna Smart, and Zoe Hearns. Inquiries may be directed to Heather Epstein-Diaz (hepstein@fsu.edu), to Andrew Brady (abrady@fsu.edu), or to James Hunt, Director of Institutional Research (jhunt@fsu.edu).

# Introduction



Photo: FSU Photo Lab

Richard McCullough President

## Mission, Vision, and Strategic Priorities of Florida State University

*Prologue:* Florida State University was founded in 1851 and has developed from one of the nation's preeminent women's colleges into a comprehensive graduate-research university, offering a broad array of academic and professional programs at all degree levels.

*Mission:* Florida State University preserves, expands, and disseminates knowledge in the sciences, technology, arts, humanities, and professions, while embracing a philosophy of learning strongly rooted in the traditions of the liberal arts. The university is dedicated to excellence in teaching, research, creative endeavors, and service. The university strives to instill the strength, skill, and character essential for lifelong learning, personal responsibility, and sustained achievement within a community that fosters free inquiry and embraces diversity.

*Vision:* Florida State University will be among the nation's most entrepreneurial and innovative universities, transforming the lives of our students and shaping the future of our state and society through exceptional teaching, research, creative activity, and service. We will amplify these efforts through our distinctive climate—one that places a premium on interdisciplinary inquiry and draws from the rich intellectual and personal diversity of our students, faculty, staff, and alumni. These three forces—entrepreneurship, interdisciplinarity, and diversity—deepen FSU's impact and result in a powerful return to our students and the people of Florida for their continued support and trust.

#### Strategic Priorities for the 2017-2022 Strategic Plan:

Strategic Priority 1.0 - Deepening our distinctive commitment to continuous innovation.

- Goal 1.1 Expand and incentivize FSU's internal capacity for innovation.
- Goal 1.2 Increase the University's role as an engine for Florida's economic development.
- Goal 1.3 Translate FSU research, scholarship, and creative production into applications that enhance economic development and quality of life.

Strategic Priority 2.0 - Amplifying excellence across our academic and research programs.

- Goal 2.1 Define and develop an FSU "faculty for the future".
- Goal 2.2 Enhance the quality of graduate education to achieve preeminence in strategically important areas of study and research.
- Goal 2.3 Strengthen the excellence and reputation of the University's professional schools.
- Goal 2.4 Encourage and incentivize high-impact, interdisciplinary and inter-college initiatives that address pressing societal issues.
- Goal 2.5 Expand innovative teaching strategies.
- Goal 2.6 Enhance FSU's strategy for expanding its global footprint and fostering a culturally rich learning environment on campus.

Strategic Priority 3.0 - Realizing the full potential of diversity and inclusion.

- Goal 3.1 Increase the diversity of FSU's student body, faculty, and staff.
- Goal 3.2 Expand and strengthen academic and co-curricular programs, as well as administrative initiatives, that increase diversity and inclusiveness.
- Goal 3.3 Develop globally and culturally competent students who are prepared to succeed in an increasingly multicultural and international society.

#### Strategic Priority 4.0 - Ensuring student success on campus and beyond.

- Goal 4.1 Expand FSU's high-impact programs of advising, leadership development, community-building, and academic support.
- Goal 4.2 Deepen FSU's tradition as an engaged campus community that makes a difference locally and abroad.
- Goal 4.3 Ensure that FSU remains a welcoming and safe campus community that develops the "whole person" and promotes wellbeing for all students.
- Goal 4.4 Broaden and strengthen engagement with FSU alumni and friends worldwide.

#### Strategic Priority 5.0 - Preparing our graduates for 21st century careers.

- Goal 5.1 Expand experiential, cross-cultural, and collaborative learning.
- Goal 5.2 Provide students strong career advising and mentoring.
- Goal 5.3 Engage graduate students in programs and services that prepare them for employment opportunities within and outside of the academy.
- Goal 5.4 Leverage technology and relationships with employers and workforce development agencies throughout Florida for the benefit of students and alumni.

#### Strategic Priority 6.0 - Investing strategically in our institution and reputation.

- Goal 6.1 Build and promote a public identity for FSU that reflects our impressive academic strengths and achievements.
- Goal 6.2 Strengthen the University's financial foundation.
- Goal 6.3 Provide an up-to-date and adaptable information infrastructure.
- Goal 6.4 Foster a culture of service, problem solving, and teamwork among all FSU employees.
- Goal 6.5 Incorporate sustainable living practices into all FSU activities.

Note: On October 28, 2017, the FSU Board of Trustees approved the prologue, mission, vision, strategic priorities, supporting goals, and initiatives (not included herein), submitted by the 22-member Strategic Planning Committee. More information is available online at: <u>strategicplan.fsu.edu</u>

#### Overview

Florida State University is a public, fully accredited, coeducational research institution, and one of twelve universities comprising State University System of Florida, led by the Board of Governors. Located in Tallahassee, Florida's capital city, the University affords students and faculty opportunities for interaction with state and federal agencies for internships, research, and part-time employment, as well as a myriad of social, cultural, and recreational activities. The main campus is located on 485.7 acres in Tallahassee with other facilities owned in Leon, Bay, Collier, Franklin, Sarasota, and Gadsden counties, and leased in Escambia, Jackson, Leon, Orange, St. Lucie, and Volusia counties in Florida, and other locations overseas. The University owns a total of 1,715.5 acres.

Founded in 1851, Florida State University is a comprehensive, national, graduate-research university offering more than 280 outstanding academic and professional degrees in top flight programs ranging from Business and Physics to Music and Creative Writing. Florida State University provides extraordinary opportunities for undergraduate students to build a strong foundation in their chosen fields; study abroad at the University's overseas campuses; engage in scores of service activities; benefit from world class library and technical facilities; participate in extensive intramural and recreational events; and interact with some of the finest students and faculty in the nation in a distinctive, welcoming environment. The University instills the strength, skill, and character essential for lifelong learning, personal responsibility, and achievement.

With 18 colleges, students may take courses of study leading to the baccalaureate degree in 103 degree programs, to the master's degree in 106 degree programs, to the specialist degree in 6 degree programs, to the doctorate degree in 63 degree programs, and to the professional degree in 4 degree programs. The academic divisions are the Colleges of Applied Studies; Arts & Sciences; Business; Communication & Information; Criminology & Criminal Justice; Education; Engineering; Entrepreneurship; Fine Arts; Health & Human Sciences; Hospitality; Law; Medicine; Motion Picture Arts; Music; Nursing; Social Sciences & Public Policy; and Social Work.

At FSU, 81.3 percent of the enrolled students attend full time. Undergraduates comprise 73.5 percent and graduate students 24.4 percent of the total enrollment of 44,597 students in the Fall of 2022. The remaining 2.1 percent are considered unclassified. The average age of all students is 23.0; of undergraduates, 20.5; and of graduate students; 30.2.

The State University System operates under the supervision of the Board of Governors, State of Florida. Florida State University is governed by a Board of Trustees, which was established in July, 2001. The twelve governor-appointed members of the Board of Trustees are: Peter Collins (chair), Maximo Alvarez, Kathryn Ballard, Bridgett Birmingham (Faculty Representative), Vivian de las Cuevas-Diaz, Jorge Gonzalez, Jim W. Henderson, Justin Roth, Deborah Sargeant, Bob Sasser, John Thiel, Drew Weatherford, and the thirteenth member of Florida State University's Board of Trustees is the current student body president, Jackson "Jack" Hitchcock.

#### **Research and Special Programs**

Florida State University has built a reputation as a strong research center in both the sciences and the humanities. It is expected that more than \$287 million in external funds will be generated this year by the faculty and administration as supplements to state funds used for research. These external funds are in the form of contracts and grants from private foundations, industries, and government agencies, and are used to support research, improve research facilities, and provide stipends for graduate students.

Florida State is well known in the natural sciences for its basic research programs in biology, chemistry, meteorology, nuclear science, oceanography, physics, and psychology. Strong basic and applied research programs are also found in computer science, geology, mathematics, and statistics. As a nationally recognized center of excellence in graduate training in the visual and performing arts, the University offers professional training in music, theatre, and dance performance and theory.

For over 65 years, Florida State University International Programs has been a nationally recognized leader in the field of international higher education. Program opportunities include spring, summer and fall semesters at our four study centers, summer terms in additional locations, Spring Break programs, First Year Abroad for incoming freshmen, and international internships. The year-round study centers are located in Florence, Italy; London, England; Panama City, The Republic of Panama; and Valencia, Spain. FSU credits are earned for all courses and are transferable within the US university system, in accordance with each student's home university regulations. FSU International Programs consistently ranks among the top public universities in the nation for "long-term duration" of study abroad experiences thanks to its unique First Year Abroad program.

FSU operates the Ringling Center for the Cultural Arts in Sarasota, which includes the John and Mable Ringling Museum of Art, the largest museum/university complex in the nation. Also on the property and operated by FSU is the Florida State University Center for the Performing Arts, which houses the Asolo Repertory Theatre.

Florida State University has both an Air Force and an Army Reserve Officers' Training Corps (ROTC) program. FSU students may apply for admission to the Navy ROTC Program offered through Florida Agricultural and Mechanical University in Tallahassee. The FSU Student Veterans Center is the hub for the university's veteran-support programs and resources. Veterans, active military personnel, National Guard and Reserve members, and their dependents can get assistance with their federal educational benefits from the Student Veterans Center.

FSU is a founding member of the Florida LambdaRail, a consortium of universities created to facilitate advanced research, education, & economic development activities. The network consists of 1,540 miles of dark fiber/optical equipment, operating at 10 gigs/sec. & allowing up to 32 independent networks to exist. FSU has a supercomputing grid that enables researchers to use high capacity computing to support complex investigations.

University Libraries provide collections, resources, and services to enhance the learning, teaching, research, and service activities of the Florida State University. The Libraries' collections include over 4.5 million titles, and the website offers access to 653 databases, and more than 119,159 electronic journals. Materials not available online or at the Libraries may be requested through interlibrary loan or the statewide UBorrow system, offering FSU faculty and students access to millions of books from 39 other state university and college libraries. The Library Express Delivery Service (LEDS) delivers books and articles to faculty, post-docs, graduate, teaching, and research assistants daily. Strozier and Dirac Libraries fully reopened in the Fall of 2022 after limited hours during the COVID-19 pandemic. For 2021-2022, both libraries reported over one million visitors, down from pre-pandemic visitor counts, but up from last fiscal year when libraries' hours varied from closed and partially reopened. The FSU Libraries include Robert Manning Strozier Library (Main), Paul A. M. Dirac Science Library, Mildred and Claude Pepper Library, the FAMU-FSU College of Engineering Library, and FSU Panama City - Florida Library and Learning Center. The following are designated dean-directed libraries: Warren Allen Music Library, College of Law Legal Research Center, College of Medicine Medical Library, and the John & Mable Ringling Museum of Art Library in Sarasota, Florida. International Programs study centers also provide library services, resources, and spaces.

Among the special programs which have won national or international distinction in research are the Program in Nuclear Research, Institute for Molecular Biophysics, FSU Marine Laboratory, Center for Music Research, Learning Systems Institute, Institute of Science and Public Affairs, Resilient Infrastructure & Disaster Response Center, and the College of Motion Picture Arts. FSU was awarded the Association of Public and Land-grant Universities (APLU) 2021 Degree Completion Award. The award is recognized as the most prominent in the country for student success. The APLU selected FSU for achieving a record-high 74 percent four-year graduation rate last year while nearly eliminating gaps by race, ethnicity, and income level.

In 1990, the National Science Foundation announced that FSU would be the home of the National High Magnetic Field Laboratory. A joint project with the University of Florida and Los Alamos National Laboratory, the lab became the nation's top center for research on magnets millions of times more powerful than the Earth's magnetic field. This facility is the first national lab to be located in Florida and went into operation in 1994. Research at the lab is conducted in such diverse fields as biology, materials science, medicine, physics, chemistry, engineering, and superconductivity.

Online Resource: Florida State University's website can be accessed at http://www.fsu.edu



#### Seal of Florida State University

The seal of Florida State University, which was designed by the combined talents of the Art and Classics Departments, has its origins in the first decade of the 20th century during the administration of President Albert A. Murphree. It was updated in the year 2000 to accurately reflect the year that Florida State University was created, 1851. In 2005, minor cosmetic updates were made.

The torches of the seal symbolize the fire given to man by the Greek god Prometheus. This fire enabled man to elevate himself above the animals and become human. The torches of the FSU seal symbolize the purpose of the University: the passing on of knowledge from generation to generation. The torch on the left is Vires: strength of all kinds, physical, moral and intellectual. The center torch is Artes: that which we acquire - knowledge which transcends skills, the appreciation of beauty. The torch on the right is Mores: customs, character and tradition. Through these three ideals the student is educated physically, mentally and morally.

Source: Florida State College for Women: Notes on the Formative Years, by William G. Dodd Online Resource: The history of the FSU seal and university identity guidelines can be viewed at: <u>http://unicomm.fsu.edu/brand/</u> Florida State University, one of the largest and oldest of the twelve institutions of higher learning in the State University System of Florida, had its beginnings as early as 1823 when the Territorial Legislature began to plan a higher education system. In 1825, the Federal Government reserved two townships for the purpose of maintaining institutions of higher education in the territory, and on March 3, 1845, the United States Congress, in an act supplemental to the act admitting Florida as a state in the Union, added two more townships. These townships were granted to the State for the use of two seminaries of learning, one to be located east and the other west of the Suwannee River. The Legislature of the State of Florida in a Legislative Act of January 24, 1851, provided for the establishment of the two institutions of learning, their first purpose to be "the instruction of persons, both male and female, in the art of teaching all the various branches that pertain to a good common school education; and next to give instruction in the mechanic arts, in husbandry, in agricultural chemistry, in the fundamental laws, and in what regards the rights and duties of citizens."

By 1854, the City of Tallahassee had established a school for boys called the Florida Institute with the hope that the State could be induced to take it over as one of the seminaries, and in the 1854 session of the Legislature of Florida, the City of Tallahassee presented a memorial asking that the institution west of the Suwannee be located in that city. That effort was not successful, but in 1856 the Intendant (Mayor) of Tallahassee again offered the Institute's land and building to the Legislature. Francis Eppes, who spent his formative years on the estate of his grandfather President Thomas Jefferson at Monticello in Virginia and shared his views of the importance to a democracy of a liberally educated citizenry, was the Mayor of Tallahassee who made the offer. This time they chose to accept the offer and designated Tallahassee as the site of one of the state seminaries because of its railway connections, its "salubrious climate," and its "intelligent, refined, and moral community." The bill to locate the Seminary in Tallahassee passed both houses and was signed by the Governor on January 1, 1857. On February 7, 1857, the first meeting of the Board of Education of the State Seminary West of the Suwannee River was held, and the institution began offering postsecondary instruction to male students. Francis Eppes served as President of the Seminary's Board of Education for eight years and instilled in the institution the Jeffersonian ideals which characterize it today. The school first became co-educational the following year (1858) when it absorbed the Tallahassee Female Academy, begun in 1843 as the Misses Bates School. Thus the West Florida Seminary, founded in 1851, began operating in 1857, only twelve years after Florida achieved statehood. It was located on the hill where the Westcott Building now stands, which has been the site of an institution of higher education longer than any other site in Florida.

Classes were held at the West Florida Seminary from 1857 until 1863, when the state legislature changed the name to The Florida Military and Collegiate Institute to reflect the addition of a military section which trained cadets. During the Civil War, cadets from the school, ranging in age from twelve to eighteen, fought in the Battle of Natural Bridge and helped make Tallahassee the only Confederate capitol east of the Mississippi not captured during the war. As a result of the brave action of the West Florida cadets in this battle, the Florida State University Army ROTC cadet corps today is one of only three in the nation authorized to display a battle streamer with its flag, which bears the words NATURAL BRIDGE 1865. After the end of the war in 1865, however, Union troops under General McCook descended upon Tallahassee and occupied the city (including campus buildings), remaining for more than a month.

Following the war, the institution entered a period of growth and development. In 1884, the first diplomas, Licentiates of Instruction, were awarded, and by 1891, the Institute had begun to focus clearly on what we would today call post-secondary education; seven Bachelor of Arts degrees were awarded that year. By 1897, the institution had evolved into the first liberal arts college in the state, and in 1901, it became Florida State College, a four-year institution organized in four departments: the College, the School for Teachers, the School of Music, and the College Academy. Florida State College was empowered to award the degree of Master of Arts, and the first master's degree was offered in 1902. That year, the student body numbered 252 men and women, and degrees were available in classical, literary and scientific studies. In 1903, the first university library was begun. The following quote from the 1903 Florida State College Catalogue adds an interesting footnote to this period:

"In 1883 the institution, now long officially known as the West Florida Seminary, was organized by the Board of Education as The Literary College of the University of Florida. Owing to lack of means for the support of this more ambitious project, and also owing to the fact that soon thereafter schools for technical training were established, this association soon dissolved. It remains to be remarked, however, that the legislative act passed in 1885, bestowing upon the institution the title of the University of Florida, has never been repealed. The more pretentious name is not assumed by the college owing to the fact that it does not wish to misrepresent its resources and purposes."

In a 1905 reorganization of Florida's educational system by the Legislature, six state institutions of higher learning were consolidated into two when the University of Florida in Gainesville was established and designated a men's school and the Florida State College became a women's school called the Florida Female College. The male student body moved from Tallahassee to Gainesville, taking with it the fraternity system and the College football team, which had been state champions in 1902, 1903, and 1905. In 1909 the name of the college was changed to Florida State College for Women, an institution which grew to become the third largest women's college in the nation during the 1930s. The College became fully accredited in 1915, and a chapter of the National Honor Society of Phi Kappa Phi was installed in 1925, the year after the College was placed on the list of standard colleges and universities approved by the Association of American Universities and became a member of the Association of

American Colleges. In 1935, the first chapter of Phi Beta Kappa in the state, Alpha Chapter of Florida, was installed at the College, a mark of its status as a true liberal arts college

The year 1947 saw many changes. Demand by returning World War II veterans had brought men back to the campus in 1946 with the establishment of the Tallahassee Branch of the University of Florida, and on May 15, 1947, the Governor signed an act of the Legislature returning Florida State College for Women to coeducational status and naming it Florida State University. A permanent president's residence was acquired. The student body, numbering 4,056, chose a new alma mater and selected the Seminole as their mascot. The Flying High Circus was born, and football was started again when the first home game since 1905 was played in October. Three years later Campbell Stadium was built. The first Student Union was established and housed in the "O Club" on West Campus, a former Army Air Base which housed mainly male students and provided some classroom space three miles west of the main campus.

The 1950s brought further development and expansion to the University. To the colleges and schools which had existed since the Florida State College days (Arts and Sciences, Education, Home Economics, and Music) were added Library Science, Social Welfare (later split into Social Work and Criminology), Business, Journalism (discontinued in 1959), and Nursing. A student in the Department of Chemistry was awarded the University's first Ph.D. in 1952. A new building was completed for the Developmental Research School, which in 1905 had evolved from the High School and the College Academy of earlier days as the Observation and Practice School, created to provide on-site opportunities for experience and research to students in Education. Tully Gymnasium, Strozier Library, and the Business Building were completed to enhance the education of the ever-increasing student population.

In the 1960s the University acquired the Shaw Poetry Collection, established the institutes of Molecular Biophysics and Space Biosciences, and constructed nine new buildings, including the Oglesby Union and the Fine Arts Building. During this period, the Panama Canal Branch was opened, and the Program in Medical Sciences was established. The first black student enrolled in 1962, and the first black Ph.D. candidates graduated in 1970. Programs in African American Studies and Women's Studies were established. Continuing the liberal arts tradition begun in the 1890's, the Liberal Studies Program required of all undergraduates was expanded and strengthened.

Before 1887, the institution's chief executive officer had the title Principal, but this was changed to President with the appointment of George Edgar in 1887. He was followed by Alvin Lewis in 1892, and Dr. A. A. Murphree in 1897. Dr. Murphree, who came to the Seminary in 1896, became president of Florida Female College in 1905. When he left to become president of the University of Florida in 1909, Dr. Edward Conradi became president of Florida State College for Women. In 1941, Dr. Doak S. Campbell became president. When Dr. Campbell retired as president of Florida State University on June 30, 1957, Dr. Albert B. Martin served as acting president until September 1, 1957, when Dr. Robert Strozier became president. At Dr. Strozier's death in April of 1960, Dr. Milton W. Carothers became acting president to serve until Dr. Gordon Blackwell took over the duties of president on September 16, 1960.

On February 1, 1965, Dr. John E. Champion became acting president replacing Dr. Gordon Blackwell, who resigned. Dr. Champion was named president on June 22, 1965; he resigned February 17, 1969, and Dr. J. Stanley Marshall was appointed acting president on the same date. On June 6, 1969, the Board of Regents named Dr. Marshall President; he resigned August 31, 1976. Dr. Bernard Francis Sliger became Interim President upon Dr. Marshall's resignation, and on February 7, 1977, the Board of Regents named Dr. Sliger President. At the Fall Meeting of the General Faculty on September 18, 1990, the Dean of the Faculties read a statement on Dr. Sliger's behalf announcing his resignation as president effective August 1, 1991. On March 11, 1991, Dr. Dale W. Lick was designated to succeed Dr. Sliger as president on August 1, 1991. After Dr. Lick's resignation on August 31, 1993, Dr. Sliger was again named Interim President. On November 29, 1993, H. Talbot "Sandy" D'Alemberte was designated president effective January 3, 1994. He was succeeded by Dr. Thomas K. Wetherell on January 6, 2003. Eric J. Barron took the position of 14<sup>th</sup> president on February 1, 2010. Following Barron's resignation, the Florida State University Board of Trustees named Dr. Garnett S. Stokes as Interim President effective April 2, 2014. John Thrasher became FSU's 15<sup>th</sup> president on November 6, 2014 and served until August 15, 2021. Richard McCullough was named the 16<sup>th</sup> president on August 16<sup>th</sup>, 2021.

In each succeeding decade, Florida State University has added to its academic organization and presently is comprised of eighteen independent colleges. It has expanded from the original few acres and buildings to 394 buildings on 1,715.5 acres, including the downtown Tallahassee main campus of 485.7 acres, a farm which for many decades supplied the Florida State College for Women with food, the Seminole Reservation--a recreational facility, the Coastal and Marine Laboratory on the Gulf Coast, the FAMU/FSU College of Engineering facility, the National High Magnetic Field Laboratory and Division of Research at Innovation Park, and the branch campus in Panama City, Florida. One hundred and seventy-one years after its founding, Florida State University started the 2022-2023 academic year with a student population of 44,597 and recognition as a major graduate research institution with an established international reputation.

#### Source: Office of the Dean of the Faculties Online Resource: The history of Florida State University can be accessed online at <u>https://www.fsu.edu/about/history.html</u>

## Accreditations

The Southern Association of Colleges and Schools Commission on Colleges serves as the accreditor for Florida State University. The University received its first accreditation in 1915. Discipline-specific accrediting agencies and governing bodies grant accreditation to some academic programs.

College/School/Program <u>L</u>	Level	Accrediting Agency
		Accrediting Agency
Florida State University A	A11	Southern Association of Colleges and Schools Commission on Colleges (SACSCOC)
College of Applied Studies		
Nurse Anesthesia P	)	Council on Accreditation of Nurse Anesthesia Educational Programs (COA)
College of Arts & Sciences		
Computer Science B Psychology M	3 M,D	Computing Accreditation Commission of ABET The Clinical Psychology doctoral program is accredited by the American Psychological Association (APA); The Master's Program in Psychology with a Specialty in Applied Behavior Analysis is accredited by the Association for Behavior Analysis International
Business AdministrationBBusiness AnalyticsMManagementBFinanceBMarketingBRisk Management/InsuranceBReal EstateBManagement Information SystemsB	3,M 3,M 3 3,M	The College of Business is Accredited by AACSB International, the Association to Advance Collegiate Schools of Business, for all its business programs Accounting is accredited separately by AACSB from the general
		college accreditation
College of Communication and Information		
Communication Disorders M	Л	Council on Academic Accreditation in Audiology and Speech/ Language Pathology (CAA)
Information M	А	American Library Association (ALA)
College of Education Combined Program in Counseling Psychology & School Psychology	)	American Psychological Association (APA)
Career Counseling & Mental Health Counseling S		Council for Accreditation of Counseling & Related Educational Programs (CACREP)
School Psychology S	<b>;</b>	National Association of School Psychologists (NASP)
FAMU-FSU College of EngineeringBCivil EngineeringBElectrical EngineeringBMechanical EngineeringBIndustrial EngineeringBComputer EngineeringBChemical EngineeringBChemical EngineeringB	3 3 3 3	These bachelor's degree programs at the College of Engineering are accredited by the Engineering Accreditation Commission of ABET, Inc., <u>http://www.abet.org</u>
College of Fine Arts		
	3,M 3,M	National Association of Schools of Dance (NASD) The bachelor's program is accredited by both Council for Interior Design Accreditation (CIDA) and National Association of Schools of Art & Design (NASAD). The master's program is accredited by National Association of Schools of Art & Design (NASAD)
Studio Art B	3,М	National Association of Schools of Art & Design (NASAD) National Association of Schools of Art & Design (NASAD)

## Accreditations

College/School/Program	Degree <u>Level</u>	Accrediting Agency
<b>College of Fine Arts, continued</b> Art Education	B,M,D	National Association of Schools of Art & Design (NASAD), and Commission on Accreditation of Allied Health Programs (CAAHEP)
Art History Theatre	B,M,D B,M,D	National Association of Schools of Art & Design (NASAD) National Association of Schools of Theatre (NAST)
College of Health and Human Sciences		
Dietetics Marriage & Family Therapy	B,M D	Accreditation Council for Education in Nutrition & Dietetics (ACEND) Commission on Accreditation for Marriage & Family Therapy Education (COAMFTE)
College of Law	Р	American Bar Association (ABA)
College of Medicine	Р	Liaison Committee on Medical Education (LCME) of the Association of American Medical Colleges (AAMC), and the American Medical Association (AMA)
Residency Programs Physician Assistant	Residency M	Accreditation Council for Graduate Medical Education (ACGME) Accreditation Review Commission on Education for the Physician Assistant (ARC-PA) (Accreditation – Probation*)
College of Music	DMD	
Music Music Therapy	B,M,D B,M	National Association of Schools of Music American Music Therapy Association (AMTA) & National Association of Schools of Music (NASM)
Music Education	B,M,D	National Association of Schools of Music (NASM)
College of Nursing	B,D	Commission on Collegiate Nursing Education (CCNE)
College of Social Sciences & Public Policy		
Public Administration	Μ	Network of Schools of Public Policy, Affairs, and Administration (NASPAA)
Urban & Regional Planning	M	Planning Accreditation Board (PAB)
Public Health	М	Council on Education for Public Health (CEPH)
College of Social Work	В,М	Council on Social Work Education (CSWE)
KEY: B = Accredited Bachelor's program S = Accredited Specialist program		redited Master's program edited Professional program D = Accredited Doctoral program

Source: Office of the Provost

\*See https://med.fsu.edu/pa/accreditation for a full description of the accreditation status for the Physician Assistant Program

Finda State University is complised of eighteen active coneges							
			Fall 2022	Fall 2022			
School/College	Founded	Current Dean	Students	Employees	Changes		
College of Arts and Sciences	1905	Sam Huckaba	11,219	925			
College of Education	1905	Damon Andrew	2,434	343			
College of Health and Human Sciences	1918	Damon Andrew	1,732	67	2021****		
College of Music	1921	Todd Queen	1,029	136			
College of Information	1947				2009***		
College of Social Work	1949	David Springer	1,157	95			
College of Business	1950	Michael Hartline	6,891	157			
College of Nursing	1950	Jing Wang	822	100			
School of Public Administration	1949				1959+		
School of Journalism	1950				1959*		
School of Engineering Science	1963				1972*		
College of Law	1966	Erin O'Hara O'Connor	1,165	138			
College of Criminology & Criminal Justice	1973	Thomas Blomberg	1,896	39			
College of Social Sciences & Public Policy	1973	Timothy Chapin	5,059	239			
College of Communication	1973				2009***		
School of Theatre	1973				2005**		
College of Fine Arts	1973	James Frazier	1,126	180	2014****		
FAMU/FSU College of Engineering	1981	Murray Gibson	2,421	167			
College of Motion Picture Arts	1988	Reb Braddock	164	41			
College of Medicine	2001	Alma Littles	1,354	508			
College of Communication & Information	2009	Michelle Kazmer	2,495	143			
College of Applied Studies	2010	Randall Hanna	395	165			
College of Entrepreneurship (Jim Moran)	2017	Susan Fiorito	537	33			
College of Hospitality (Dedman)	2017	Donald Farr	563	19			

#### Florida State University is comprised of eighteen active colleges

\* Discontinued in the year noted.

\*\* Absorbed by the College of Fine Arts (formerly College of Visual Arts, Theatre and Dance) in the year noted.

\*\*\* Merged to form the new College of Communication and Information in the year noted.

\*\*\*\* Changed name from the College of Visual Arts, Theatre and Dance to the College of Fine Arts in the year noted.

\*\*\*\*\* Changed name from the College of Human Sciences to the College of Health and Human Sciences in the year noted.

+ The School of Public Administration discontinued as a stand-alone School in 1959, but is currently housed in the College of Social Sciences and Public Policy.

#### Other Academic Divisions of the University

School/College	Founded	Current Dean/Director	Fall 2022 Students	Changes
Undergraduate Studies	1888*	Joe O'Shea	32,795	-
Graduate Studies	1905	Mark Riley	10,888	
Panama City (FL) Campus	1967	Randall Hanna	1,147	1982**
Republic of Panama Campus	1957	Carlos Langoni	422	

\* Bachelor of Arts & Bachelor of Letters curricula announced in the year noted.

\*\* Administration of the Panama City Campus was transferred to Florida State University in the year noted.

Source: Office of Institutional Research

#### Florida State University's Board of Trustees

Peter Collins (Chair), of Tampa, is Co-Founder and Managing Principal of Forge Capital Partners, LLC ("Forge"). Mr. Collins directs all private equity activities for Forge and is the CEO of Forge's real estate private equity fund business. Over the last 20 years, Mr. Collins has overseen more than \$1.5 billion of real estate and corporate transactions including over eight million square feet of commercial and residential real estate development/acquisitions/dispositions. Peter is a Trustee of the Florida State University ("FSU") Foundation and recently completed a 2-year term as Chair of the FSU Endowment. Peter is a member of the Executive Committee of the FSU College of Business Board of Governors.

**Maximo Alvarez**, born in Havana, Cuba, received his bachelor's degree from Florida State University in 1969 and his master's degree in 1970. Maximo founded Sunshine Gasoline Distributors, Inc, and grew the company from four gas stations to over 300 locations and supplies another 250 branded retail facilities. Because of his humble beginnings, Maximo has always believed in helping the community as well as the industry in which he has spent most of his career. Maximo has been involved in the Florida Petroleum Marketers Association and was elected Chairman of the Board in 2000 and inducted into its Hall of Fame in 2005. Maximo has been married to his wife, Esther, for over forty years, and they have three children.

Kathryn Ballard, of Tallahassee, has a long history of charitable and community work, including service on the Board of Directors of the Florida Special Olympics, the Florida State University College of Human Sciences Board, and the Board of Trustees of the Maclay School of Tallahassee. She also served as Chairman of the Maclay School Capital Campaign. Mrs. Ballard has been honored for Outstanding Achievement by the Florida Trust for Historic Preservation and the Tallahassee/Leon County Historic Preservation Commission for her efforts to restore Tallahassee's historic Lively House. Mrs. Ballard graduated from Florida State University in 1987 with a Bachelor of Science degree from the College of Human Sciences.

**Bridgett Birmingham**, of Tallahassee, joined the faculty of Florida State University in 2004 and currently serves as the Diversity and Inclusion Librarian for the University Libraries. Her research areas are primarily in design strategies for libraries including accessibility and usability of library spaces, services, and staff. She also collaborates with colleagues across her field of academic libraries to improve the leadership pipeline for academic libraries and to develop best practices for shared governance and service for research libraries. She has been a full University Librarian since and was the FSU Fred Standley Librarian of the Year in 2016.

Vivian de las Cuevas-Diaz, of Miami, was appointed to the Florida State University ("FSU") Board of Trustees by Governor Ron DeSantis on June 10, 2021. She works as an attorney at the Holland & Knight law firm and serves as the firmwide deputy section leader of the Real Estate Section. She received her bachelor's degree from FSU and her law degree from Tulane University. Outside of FSU, de las Cuevas-Diaz serves on the board of the Coral Gables Community Foundation and as a board member of the Miami-Dade Beacon Council.

Jorge Gonzalez, of Walton County, is the president and chief executive of The St. Joe Company, a Florida-based real estate development and operating company with additional interests in resorts, leisure, and forestry. Jorge holds undergraduate and graduate degrees from Florida State University. He serves or has served on various community, civic, and business-related organizations including the Florida Chamber Board of Directors, Enterprise Florida Board of Directors, Bay Economic Development Alliance (current Chairman), Northwest Florida Manufacturer's Council, Gulf Coast Regional Medical Center, FSU Panama City Development Board (former President), The St. Joe Community Foundation Board of Trustees, and Panama City Beach Chamber Board of Directors. Jorge is married to Pamela, who is also a proud FSU graduate, and they have one son, Jake.

Jim Henderson, of Longwood, is Chairman, CEO, and Founder of AssuredPartners, a national insurance brokerage firm. Prior to establishing AssuredPartners in March of 2011, Jim Henderson brought his insurance expertise to Brown & Brown when he joined the company as its CFO in 1985. Jim served in a variety of roles including President and Chief Operating Officer as well as Vice Chairman. Jim is a graduate of Florida State University with a BSBA in Accounting and Economics. Jim and his wife, Carole, have three children and eight grandchildren that all reside in Florida.

Justin Roth, of Miami, FL, is a partner at LINK Public Affairs, where he leads the Washington, D.C. office and provides strategic advice and counsel to clients on public affairs matters. Roth is a seasoned political and policy professional with expertise in legislative strategies, critical domestic policy matters and foreign affairs. He has more than two decades of experience in government affairs and lobbying for multiple trade organizations.

**Deborah Sargeant**, of Gulf Stream, is a Florida native who spent three years at Florida State University before finishing her bachelor's degree in accounting at California State University Long Beach. She is a former member of the Governor's Mansion Commission and volunteers her time with the Bethesda Hospital Foundation, Cason United Methodist Church, and the Delray Beach Historical Society.

**Bob Sasser**, of Norfolk, Virginia, is the Chief Executive Officer of Dollar Tree Stores, the nation's largest discount variety store. Bob is a graduate of Florida State University with a Bachelor of Science degree in Marketing. He was inducted into the College of Business Hall of Fame in 2009 and returns to FSU when possible to share his experience and ideas with students and faculty. Bob serves on the FSU Board of Trustees and the Foundation Board of Trustees. He is a lifetime member of the FSU Alumni association, a member of Seminole Boosters, a Double Golden Chief, and a member of the FSU Presidents Club.

John Thiel, of Florida, is an FSU alumnus and former Merrill Lynch executive. Thiel is a dynamic board director, trusted business advisor, and visionary financial services CEO. During his 28-year career with Merrill Lynch, Thiel served as head of U.S. Global Wealth Management, steering the iconic financial firm through a period of unprecedented change, including its acquisition by Bank of America and overseeing a \$15 billion business with 23,000 employees.

**Drew Weatherford**, of Tampa, is a Founding Partner of Weatherford Capital, a private investment firm focused on growth equity in tech businesses. Prior to this, Weatherford co-founded Strategos Group, a leading business consultancy and advocacy firm in Florida. Drew led the Florida State University football team for three years as starting quarterback for the Seminoles and graduated with a Bachelor's degree in Finance and Real Estate. He then went on to earn an MBA from Northwestern University.

Jackson "Jack" Hitchcock, of Gulf Breeze, FL, Florida State University's student body president, is the 13th member of the Board of Trustees.

Online Resource: The Florida State University Board of Trustee's website can be accessed online at <u>http://trustees.fsu.edu/</u>

#### State Board of Education

The mission of the Board of Education is to increase the proficiency of all students within one seamless, efficient system by providing them with the opportunity to expand their knowledge and skills through learning opportunities and research valued by students, parents, and communities, and to maintain an accountability system that measures student progress toward the following goals: highest student achievement, seamless articulation and maximum access, skilled workforce and economic development, and quality efficient services. The eight-member Board, which consists of seven appointed members, plus the automatic inclusion of the Commissioner of Education, are:

Ben Gibson (Chair) Ryan Petty (Vice Chair) Manny Diaz, Jr. (Commissioner of Education) Monesia Brown Esther Byrd Grazie P. Christine Kelly Garcia	Tallahassee Parkland Tallahassee Tallahassee Neptune Beach Key Biscayne Tampa
MaryLynn Magar	Tequesta

Online Resource: the website for the Florida Department of Education can be accessed online at: <u>http://www.fldoe.org/</u>

#### Florida Board of Governors

The Board of Governors is comprised of seventeen members, fourteen of whom are appointed by the Florida Governor and confirmed by the Florida Senate for a term of seven years. The remaining members include the Chair of the Advisory Council of Faculty Senates, the Commissioner of Education, and the Chair of the Florida Student Association. The Board oversees the operation and management of the Florida public university system's twelve institutions.

The Board of Governors are:

Brian Lamb (Chair) Eric Silagy (Vice-Chair)	Tampa Juno Barch
	Juno Beach
Manny Diaz, Jr. (Commissioner of Education)	Tallahassee
Alan M. Levine	Naples
Aubrey Edge	Jacksonville
Charles H. Lydecker	Daytona Beach
Craig Mateer	Orlando
Darlene L. Jordan	Palm Beach
Deanna Michael	St. Petersburg
Edward Haddock	Orlando
Jose Oliva	Hialeah
Ken Jones	Tampa
Jackson "Jack" Hitchcock – Student Member	Gulf Breeze
Patricia Frost	Miami Beach
Steven M. Scott	Palm Beach
Timothy M. Cerio	Tallahassee

Online Resource: the website for the Florida Board of Governors can be accessed online at: <u>https://www.flbog.edu/</u>

#### Chancellor of Florida's Colleges and Universities

#### **Raymond Rodrigues**

Ray Rodrigues is Chancellor of the State University System of Florida. Prior to his appointment as Chancellor, Ray Rodrigues served as the Florida State Senator for District 27 which covers the majority of Lee County. Prior to his service in the State Senate, he was elected and served four terms in the Florida House of Representative. In his professional career, Ray Rodrigues worked 17 years for Florida Gulf Coast University (FGCU) where he held the positions of Director of Interagency Partnerships, Director of Community Relations and Business Manager for the College of Arts and Sciences. Ray Rodrigues previously worked a decade for a corporate component of General Electric where he managed their U.S. Import Compliance team.

Online Resource: Read more about Raymond Rodrigues online at: <u>https://www.flbog.edu/about-us/chancellor/</u>

-	
George Edgar	1887 - 1892
Alvin Lewis	1892 – 1897
Albert A. Murphree	1897 - 1909
Edward Conradi	1909 – 1941
Doak S. Campbell	1941 – 1957
Albert B. Martin (Acting President)	1957
Robert M. Strozier	1957 – 1960
Milton W. Carothers (Acting President)	1960
Gordon W. Blackwell	1960 - 1965
John E. Champion (Acting President)	1965
John E. Champion	1965 – 1969
Stanley Marshall (Acting President)	1969
Stanley Marshall	1969 – 1976
Bernard F. Sliger (Interim President)	1976 – 1977
Bernard F. Sliger	1977 – 1991
Dale W. Lick	1991 – 1993
Bernard F. Sliger (Interim President)	1993
Talbot "Sandy" D'Alemberte	1994 - 2002
T.K. Wetherell	2003 - 2010
Eric J. Barron	2010 - 2014
Garnett S. Stokes (Interim President)	2014
John Thrasher	2014 - 2021
Richard McCullough	2021 -

#### Presidents of the University Since 1887\*

\*Prior to 1887, the school's executive officer was called the principal.

Source: Office of the President Online Resource: The Office of the President's website can be accessed online at <u>http://president.fsu.edu/</u>

#### President Richard McCullough

Richard McCullough became the 16<sup>th</sup> president of Florida State University on August 16<sup>th</sup>, 2021. Prior to joining FSU, McCullough served as vice provost for research and professor of materials science and engineering at Harvard University since 2012. Previously, McCullough spent 22 years at Carnegie Mellon University where he began his academic career as an assistant professor of chemistry in 1990. At Carnegie Mellon, he developed the Greenlighting Start-ups Initiative that exponentially increased the generation of university spin-out companies and corporate engagement, adding to his rich background in entrepreneurship and innovation.

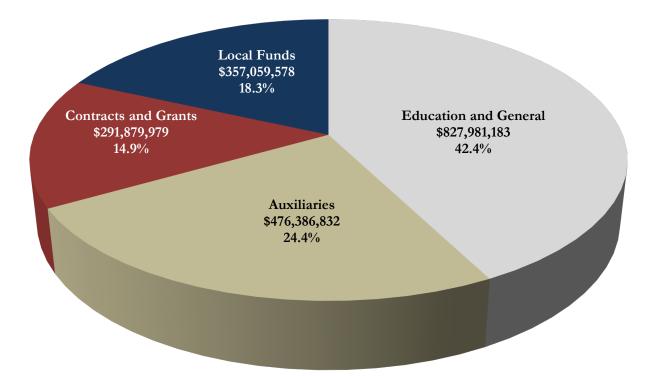
A first-generation college student from Mesquite, Texas, McCullough attended Eastfield Community College before earning a bachelor's degree in chemistry from the University of Texas at Dallas in 1982 and a doctoral degree in organic chemistry from Johns Hopkins University in 1988. He also spent two years as a postdoctoral fellow at Columbia University in New York.

He and his wife, Jai Vartikar, have two children and two granddaughters.

#### Senior Administration Team of Florida State University

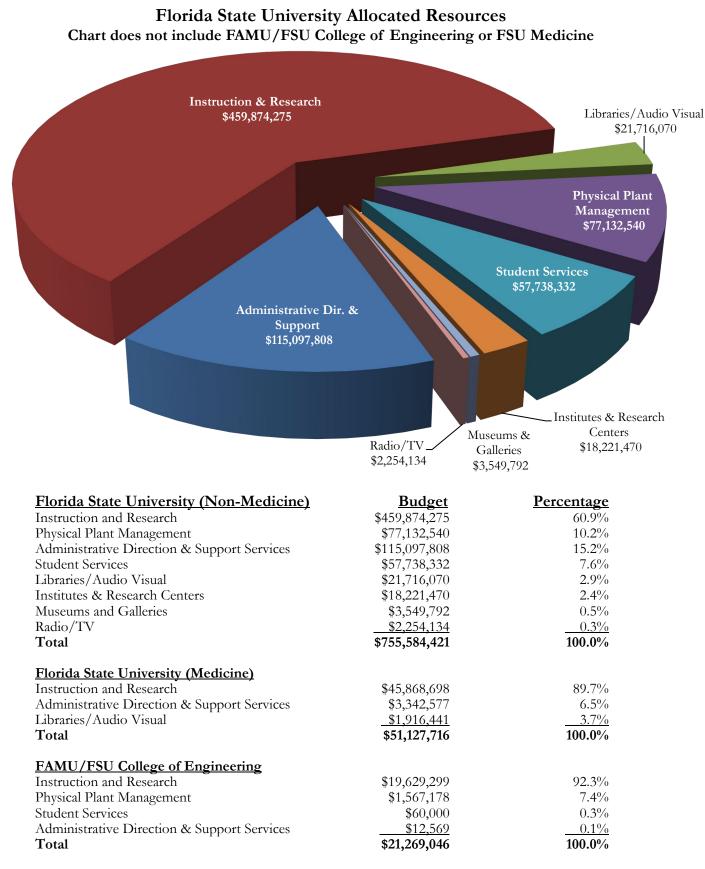
Provost & Executive Vice President for Academic Affairs	Jim Clark
Vice President and Director of Athletics	Michael Alford
Vice President for Faculty Development and Advancement	Janet Kistner
Vice President - Finance and Administration	Kyle Clark
Vice President for Legal Affairs and General Counsel	Carolyn Egan
Vice President for Research	Stacey Patterson
Vice President for Student Affairs	Amy Hecht
Vice President for University Advancement	Marla Vickers
Assistant Vice President for University Communications	Dennis Schnittker
Chief of Staff	Marissa Langston
Others Reporting Directly to the President	
Director, Student Veterans Center	Billy Francis
Chief Legislative Affairs Officer	Clay Ingram
ource: A directory for the senior administration team of Florida State is available online at http://presi	lant fou adul staff!

Online Resource: A directory for the senior administration team of Florida State is available online at <u>http://president.fsu.edu/staff/</u>



	<b>Budget</b>	<u>% of Total</u>
Education and General		
Non-Medicine	\$755,584,421	
Medicine	\$51,127,716	
FAMU/FSU Engineering	\$21,269,046	
Education and General Total	\$827,981,183	42.4%
Auxiliary Enterprises		
Auxiliary Operations	\$423,720,035	
Debt Services	\$43,055,000	
Auxiliary Enterprises Total	\$466,775,035	23.9%
Auxiliary (Florida Medical Practice Plan)	\$9,611,797	0.5%
Contracts and Grants		
Sponsored Research	\$275,218,129	
Developmental Research School	\$16,661,850	
Contracts and Grants Total	\$291,879,979	14.9%
Local Funds		
Student Activities	\$16,910,687	
Student Financial Aid	\$224,612,559	
Intercollegiate Athletics	\$106,348,023	
Vending	\$610,597	
Technology Fee	\$8,577,712	
Local Funds Total	\$357,059,578	18.3%
Total	\$1,953,307,572	100.0%

Source: FSU 2022-23 Operating Budget Online Resource: The Budget Office's website can be accessed online at <u>https://budget.fsu.edu</u>



Source: Florida State University 2022-23 Beginning Operating Budget Online Resource: The Budget Office's website can be accessed online at <u>https://budget.fsu.edu/</u>

Source of Aw	vards			
<u>Source</u> Federal Government	<u>2019-20</u> \$213,796,359	<u>2020-2</u> \$237,976,80		<u>2021-22</u> 8,732,497
Percent of Total Awards	85.5%	86.5%	%	83.0%
Corporation for National & Community Services	\$38,000	\$187,00	0	\$141,000
Environmental Protection Agency	<b>\$</b> 0	\$	0	\$636,852
General Services Administration	<b>\$</b> 0	\$	0	\$15,672
Health & Human Services	\$55,577,960	\$46,352,33	1 \$5	7,544,063
National Aeronautics & Space Administration	\$3,588,770	\$2,691,50	1 \$	5,155,226
National Foundation on the Arts & Humanities	\$324,117	<b>\$935,</b> 70	9	\$150,903
National Science Foundation	\$69,324,232	\$48,484,29	1 \$8	3,392,116
Other Government Agencies	\$312,940	\$29,05	0 \$	6,076,169
Peace Corps	\$0	\$23,00		\$48,298
U.S. Department of Agriculture	\$891,880	\$1,183,59	5 \$	51,097,126
U.S. Department of Commerce	\$1,066,695	\$1,846,98		2,128,672
U.S. Department of Defense	\$26,404,140	\$16,071,25		7,671,320
U.S. Department of Education	\$35,221,224	\$93,524,97		2,722,645
U.S. Department of Energy	\$13,235,023	\$11,006,46		0,461,577
U.S. Department of Homeland Security	\$444,413	\$	0	\$0
U.S. Department of Housing & Urban Development	<b>\$</b> 0	\$502,30		\$348,898
U.S. Department of Interior	\$629,532	\$1,237,78		\$514,946
U.S. Department of Justice	\$869,291	\$1,765,31		51,096,347
U.S. Department of State	\$2,470,406	\$8,055,05		6,122,323
U.S. Department of Transportation	\$2,892,896	\$2,798,47		2,503,730
U.S. Department of the Treasury	\$372,341	\$1,109,09		\$760,000
Veterans Administration	\$132,500	\$170,77		
U.S Library of Congress	₩10 <b>_,</b> 000 \$0	\$1,84		\$0
State/Local Government Percent of Total Awards	\$21,933,261 <i>8.7%</i>	\$23,061,69 <i>8.4</i> 9		4,820,817 <i>8.6%</i>
Private and Other Sources Percent of Total Awards	\$14,326,976 <i>5.7%</i>	\$13,938,22 5.09		3,813,306 <i>8.3%</i>
Total Awards	\$250,056,596	\$274,976,72	7 \$28	7,366,620
General Information on R	Research Activitie	es		
		2019-20	2020-21	2021-22
Proposals Submitted to Prospective Funding Agencies		1,240	1,375	1,304
New Contract or Grant Awards Received		527	538	613
Extensions or Renewals, Continuations, Supplements of Ex	sisting Projects	500	491	552
Projects Active During the Fiscal Year		1,619	1,680	1,763
Applications for Copyrights Submitted		2	5	2
Copyrights Granted		1	6	3
Applications for U.S. Patents Submitted*		76	76	81
U.S. Patents Granted		53	46	29

\* These numbers indicate U.S. patents only. There have been additional foreign patents applied for and granted.

Source: Annual Report on Contracts and Grants

Online Resource: The Division of Sponsored Research's website can be accessed online at <u>http://www.research.fsu.edu/contractsgrants/</u>.

#### Brief History of the State of Florida and the City of Tallahassee

Thousands of years of Native American culture preceded the European discovery of the Florida peninsula. An estimated 100,000 Native Americans were living here at the time of its discovery by Juan Ponce de Leon in early 1513. As Ponce de Leon's arrival coincided with the Spring Pascua Florida festivities in Spain, he named the new land "Florida," which meant "filled with flowers." La Florida was also explored by another Spanish adventurer – Hernando de Soto. It is believed that de Soto and his army of over 600 men spent the winter of 1539-40 in an abandoned Apalachee Indian village located in what is now the city of Tallahassee.

Prior to 1821; Florida had consisted of two Spanish colonies that were ceded to Great Britain in the settlement of the Seven Years' War (1756-1763). In 1821, President James Monroe appointed Andrew Jackson as territorial governor. One of the new governor's first acts was to organize the territory into two counties, Escambia and St. Johns, with the Suwannee River serving as the dividing line. (In 1822, two more counties were added – Duval in the east and Jackson in the west). The legislative council met at Pensacola, the capital of West Florida, in 1822, and at St. Augustine, the capital of East Florida, in 1823. As these two chief settlements of the territory were separated by 400 miles of wilderness, it was desirable to select a central site as a capital. Two commissioners appointed by Governor William Pope Duval selected the then uninhabited area known as Tallahassee as the site for the permanent capital and the governor proclaimed it the capital on March 4, 1824. The territorial council met there for the first time in November of that year. Tallahassee had been the site of Indian settlements prior to and during the Colonial Era. Its name is a Creek Indian phrase generally believed to mean "old town" or "old fields." Florida was admitted to the union as the 27<sup>th</sup> state on March 3, 1845.

#### **Population Statistics**

According to the latest US Census estimates, Florida ranks 3<sup>rd</sup> in population in the United States of America, Leon county ranks 22<sup>nd</sup> in population in the state of Florida and Tallahassee is the 7<sup>th</sup> largest city in the state.

	Tallahassee	Leon County	Florida	United States
Population 2021 (estimated US Census)	197,102	296,081	21,828,069	332,031,554
Population 2020 (actual US Census)	196,169	292,198	21,538,187	331,449,281
Male	47.4%	47.4%	49.2%	49.5%
Female	52.6%	52.6%	50.8%	50.5%
White	50.5%	56.1%	57.7%	61.1%
African American	35.0%	30.4%	15.1%	12.4%
Asian	4.5%	3.6%	3.0%	6.0%
American Indian/Alaskan Native	0.3%	0.3%	0.4%	1.1%
Native Hawaiian/Pacific Islander	0.1%	0.1%	0.1%	0.2%
Two or More Races	7.5%	7.4%	16.5%	10.2%
Other	2.2%	2.1%	7.3%	8.4%
Hispanic or Latino (of any race)	8.5%	7.8%	26.8%	18.7%
Bachelor's Degree or Higher	49.2%	47.1%	31.5%	33.7%

Source: United States Census Bureau

#### Tallahassee/Leon County Weather Facts

The average annual mean temperature at Tallahassee is 68.5°F; the average annual high temperature is 79.7°F, and the average annual low temperature is 57.2°F (based on the 1991-2020 period). July is typically the hottest month, with an average high temperature of 92.1°F and an average low temperature of 73.0°F, although August is a close second. January is the coldest month, with average high and low temperatures of 63.9°F and 40.5°F, respectively. The official record-high temperature is 105°F, which was observed on June 15, 2011. The official record-low temperature is -2°F, which was observed on February 13, 1899, which gives Tallahassee the distinction of being the only location in Florida ever to have recorded a sub-zero temperature. Since that morning in 1899, the lowest temperature recorded in the modern historical record since 1940 was 6°F on January 21, 1985.

The average annual total rainfall is 58.81 inches. June ranks typically as the wettest month, with an average monthly rainfall total of 7.76 inches, and November ranks as the driest month with an average monthly rainfall total of 3.10 inches. Summer is the wettest season, and autumn is the driest. The record 24-hour total rainfall is 10.13 inches, which occurred on June 11-12, 2001. The average annual snowfall is less than a trace. Although snow flurries are seen every few years, on average, measurable snow (0.1 inches or greater, by definition) is seldom observed in Tallahassee, having occurred only ten times since 1938 and last occurred on January 3, 2018, when 0.1 inch was recorded. The largest snowfall ever observed was 2.8 inches on February 12-13, 1958.

In 2022, the temperature ranged from a minimum of 18°F (in December) to a maximum of 104°F (in June). The mean annual temperature was 69.1°F. 2022 recorded a total of 20 freezes, which marked the eighth year in a row with below average annual freezes (since 2014). 2022 experienced three consecutive 100+ degree days from June 22-24, which was the first time since August 2014 temperatures reached 100+ degrees for three or more consecutive days. 2022 also experienced six consecutive hard freeze days from December 23-28, which has only been exceeded twice since 1940 (with a record of 9 consecutive hard freeze days which occurred in 2001). Total annual rainfall for 2022 in Tallahassee was 58.39 inches, which ranked as the 39th driest year on record since 1940.

For the latest National Weather Service forecast or marine forecast, call the Weatherline Forecast Service at 850-942-8851. For additional climate information for Tallahassee or other locations in Florida, visit <u>climatecenter.fsu.edu</u>.

Source: Florida Climate Center/Center for Ocean-Atmospheric Prediction Studies https://coaps.fsu.edu/

## Students



Photo: FSU News Photo Gallery

Nicole Povelikin and Jack Lyons 2022-23 Barry Goldwater Scholarship Recipients

### HIGHLIGHTS

- Enrollment was 44,597 with 32,795 (73.5%) undergraduates, 10,888 (24.4%) graduate/professional, 914 (2.0%) unclassified
- 80.2% of all students were Floridians, and 94.4% were from the United States
- Eighteen Florida counties contributed over 500 students each (in descending order): Leon, Broward, Miami-Dade, Palm Beach, Hillsborough, Orange, Duval, Pinellas, St. John's, Seminole, Bay, Sarasota, Brevard, Lee, Collier, Pasco, Manatee, and Volusia
- Students from all 50 states and the District of Columbia were in attendance
- Nineteen states contributed 100 or more students each (in descending order): Florida, Georgia, New York, New Jersey, North Carolina, Virginia, Pennsylvania, Texas, Illinois, Maryland, California, Ohio, Tennessee, Alabama, South Carolina, Michigan, Connecticut, Massachusetts, and Colorado
- Twenty-five foreign countries contributed 30 or more students each (in descending order): China, Panama, India, South Korea, Brazil, Venezuela, Canada, Nigeria, Colombia, Bangladesh, Iran, Jamaica, United Kingdom, Mexico, Haiti, Turkey, Italy, Spain, Cuba, Pakistan, France, Taiwan, Germany, Peru, and Vietnam
- Women accounted for 58.3 percent of the total enrollment
- Minorities, including students who reported two or more races, made up 37.1% of the student enrollment who reported ethnicity. Of those 16,564 students, 55.4% were Hispanic, 23.9% Black, 9.2% Asian, 0.3% American Indian/Alaskan, 0.2% Native Hawaiian/Pacific Islander, 11.0% Two or More Races
- Foreign students comprise 5.4% of the 44,597 students enrolled in Fall 2022; 1.3% did not report ethnicity
- Average age of all students was 23.0; of undergraduates, 20.5; of graduates, 30.2; of unclassified students, 26.6
- Students enrolled full-time represented 81.3 percent of those in attendance
- The middle 50% high school GPA for the summer/fall 2022 freshman class was 4.1-4.5; middle 50% SAT scores were 1220-1360; and middle 50% ACT composite scores were 26-31
- Since the Goldwater Scholarship and Excellence in Education Program was established by Congress in 1986, a total of thirty students from Florida State University have been honored:

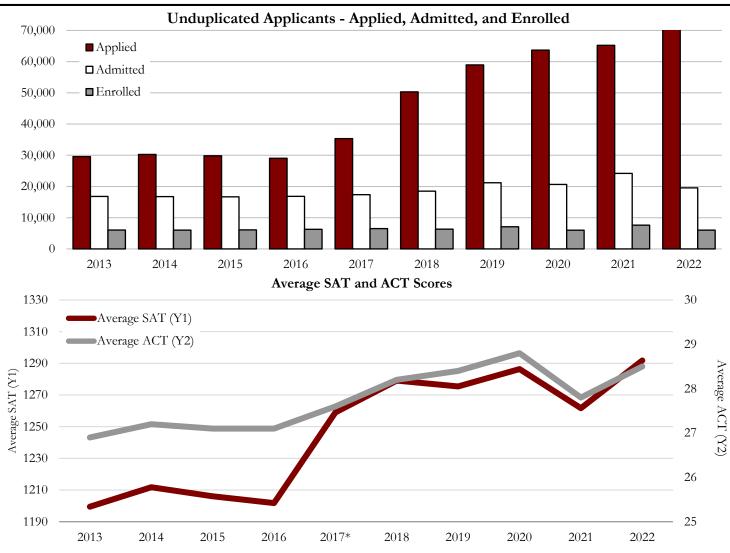
1990: Michael Owens	1999: Minesh Bacrania	2008: Rebecca Stone	2020: Jessica Dixon
1992: Krishna Nayak	2000: Johan Gonzalez	2009: Alan Kuhnle	2021: Trystan Loustau
1994: James Thompson	2000: Christina Oberlin	2010: Vivek Pal	2021: Jessica Moser
1995: William Huttner	2001: Ronald Hills	2010: Kristen Ramsey	2021: Kylee Hillman
1995: Darren Oldson	2001: Daniel Roberts	2012: Daniel Stribling	2022: Dhenu Patel
1996: Gabriel Bouch	2002: Dan Warren	2013: Matthew Vedrin	2022: Sophie Allen
1998: Jenifer Austin	2002: Keola Wierschem	2015: Molly Gordon	2023: Nicole Povelikin
1998: Frederick Hankins	2007: Priya Pal	2019: Shae Machlus	2023: Jack Lyons

• Standard tuition and fees charged for one credit hour in 2022-23 (does not include \$25 per semester student affairs facility use/FSUCard fee):

	Florida Residents	Non-Florida Residents
Undergraduate	\$215.55	\$721.10
Graduate	\$479.32	\$1,110.72
Law	\$688.11	\$1,355.18
Medical (annual block fee)	\$25,610.61	\$60,161.80
	Merit, Achievement, and Hispanic Finalists	

	National Merit Scholars			Achievement Scholars			Hispanic Scholars			Total		
	2020	2021	2022	2020	2021	2022	2020	2021	2022	2020	2021	2022
New Freshmen	42	59	32	0	0	0	0	0	0	42	59	32
Other Undergraduates	<u>63</u>	<u>83</u>	<u>121</u>	<u>0</u>	<u>0</u>	<u>0</u>	<u>1</u>	<u>0</u>	<u>0</u>	<u>64</u>	<u>83</u>	<u>121</u>
Total	105	142	153	0	0	0	1	0	0	106	142	153

Source: Fall Preliminary Student Instruction File (SIFP)



## First-Time-in-College (FTIC) Admission Statistics, 2013-2022

\* Beginning in 2017, the SAT test was re-designed. The scores have not been concorded.

	Un	duplicated Applica	ants	Enrolled Students				
Summer/ Fall	Applied	Admitted	Enrolled	Number Taking SAT	Average SAT 2	Average SAT 3	Number Taking ACT	Average ACT
2013	29,579	16,803	6,048	2,652	1199.5	1795.7	3,396	26.9
2014	30,266	16,763	6,021	2,541	1211.8	1814.2	3,480	27.2
2015	29,828	16,674	6,100	2,493	1206.1	1804.5	3,607	27.1
2016	29,027	16,840	6,282	2,400	1201.8	1797.0	3,882	27.1
2017	35,334	17,381	6,523	2,448	1259.0*		4,075	27.6
2018	50,314	18,504	6,324	4,106	1279.1*		2,219	28.2
2019	58,936	21,202	7,106	4,967	1275.4*		2,139	28.4
2020	63,691	20,668	6,009	3,916	1286.4*		2,093	28.8
2021	65,235	24,183	7,619	4,916	1261.7*		2,703	27.8
2022	78,088	19,552	6,033	4,107	1291.8*		1,926	28.5

\* Beginning in 2017, the SAT test was re-designed. There is no longer a separate writing component. The scores have not been concorded.

Note: Applied consists of unduplicated applications for the summer and fall terms. Enrolled students are FTICs attending in the fall semester or the previous summer who continue into the fall.

#### 2022-23 2020-21 2021-22 Summer <u>Fall</u> Spring Year Summer Fall Spring Year Summer Fall **Spring** Year **FTICs** 2,001 3,329 5,350 2,249 4,250 6,516 2,974 5,172 In-state 20 17 2,186 12 700 210 488 493 679 Out-of-State 11 641 15 1,149 196 8 883 2,984 7,163 28 2,742 32 2,382 3,653 20 Total 4,151 4,891 7,665 6,055 Transfers-Florida Community/State/Junior College with AA 1,837 In-state 195 1,146 496 1801,155 453 1,788 170 1,058 543 1,771 Out-of-State 29 11 44 41 10 <u>55</u> 42 13 59 4 4 4 Total 1,175 199 507 1,881 184 1,196 463 1,843 174 1,100 556 1,830 Transfers-Florida Community/State/Junior College w/out AA 17 13 477 In-state 107 546 666 108 481 606 13 126 338 Out-of-State 2 31 37 4 1 4 82 87 0 7 41 48 15 111 703 112 13 133 379 Total 577 18 563 693 525 **Transfers-Others** 49 27 259 In-state 31 341 186 558 280128 457 137 423 Out-of-State 49 116 77 242 11 139 71 221 12 137 33 182 80 Total 457 263 800 60 419 199 678 39 396 170 605 Transfers-Total 239 1,594 1,228 3,061 246 1,543 1,062 2,851 210 1,443 1,018 2,671 In-state Out-of-State 149 119 323 16 55 16 184 163 363 186 87 289 Total 294 1,743 1,347 3,384 262 1,727 1,225 3,214 226 1,629 1,105 2,960 Seeking a Second Baccalaureate In-state 32 53 45 130 18 63 42 123 21 45 45 111 Out-of-State 1 8 \_\_\_\_3 12 2 22 -9 33 9 11 10 30 33 61 48 142 85 51 30 Total 20 156 56 55 141 Undergraduate Total 2,272 4,976 1,293 8,541 2,513 5,856 1,121 9,490 2,417 4,462 1,075 7,954 In-state Out-of-State 266 645 140 1,051 511 847 187 1,545 221 876 105 1,202 Total 2,538 5,621 1,433 9,592 3,024 6,703 1,308 11,035 2,638 5,338 1,180 9,156 Law (JD-seeking) 2 5 2 2 In-state 3 158 163 5 140 150 99 103 Out-of-State 0 40 0 40 1 48 3 52 1 36 0 37 3 198 2 203 188 8 202 3 135 2 140 Total 6 Medicine (MD-seeking) In-state 117 0 0 117 118 0 0 118 119 0 0 119 Out-of-State 3 0 0 3 2 0 0 2 0 0 1 1 120 120 0 0 120 120 0 0 120 120 0 0 Total Graduate (excludes Professional) In-state 525 2,576 533 3,634 661 1,899 499 3,059 554 1,565 519 2,638 1,011 Out-of-State 170 218 1.399 199 882 251 1,332 178 641 183 1.002Total 695 3,587 751 5,033 860 2,781 750 4,391 732 2,206 702 3,640 **Graduate** Total 784 In-state 645 2,734 535 3,914 2,039 504 3,327 675 1,664 521 2,860 Out-of-State 173 1,051 218 1,442 202 930 254 1,386 180 677 183 1.040 986 818 3,785 753 5,356 2,969 758 4,713 855 2,341 704 3,900 Total **Total All Students** In-state 2,917 7,710 1,828 12,455 3,297 7,895 1,625 12,817 3,092 6,126 1,596 10,814 Out-of-State 2,493 713 1,777 2,931 401 1,553 288 2,242 439 1,696 358 441 Total 4,010 3,356 9,406 2,186 14,948 9,672 2,066 15,748 3,493 7,679 1,884 13,056

## New Student Headcount by Residency

Source: Final Student Instruction (SIF) files

## New Student Distribution by Residency

		2020-	21			2021-	22			2022	-23	
	<u>Summer</u>	<u>Fall</u>	<u>Spring</u>	Year	<u>Summer</u>	<u>Fall</u>	<u>Spring</u>	Year	<u>Summer</u>	<u>Fall</u>	<u>Spring</u>	Year
FTICs						o 4 oo 4		o <b>-</b> oo (				
In-state		87.2%		88.2%	82.0%			85.0%	91.8%	81.4%		85.4%
Out-of-State			47.4%			13.1%		15.0%	8.2%			14.6%
Total			100.0%			100.0%	100.0%	100.0%	100.0%	100.0%	100.0%	100.0%
Transfers-Flor						04.494	07.00/	07.00/		04.004	0	04.004
In-state			97.8%		97.8%			97.0%	97.7%	96.2%	97.7%	96.8%
Out-of-State <b>Total</b>			<u>2.2%</u> 100.0%		<u>2.2%</u>	<u>3.4%</u> 100.0%	<u> </u>	<u>3.0%</u>	<u>2.3%</u> 100.0%	<u>3.8%</u> 100.0%	<u>2.3%</u> 100.0%	<u>3.2%</u>
							100.0%	100.070	100.0%	100.0%	100.070	100.0%
Transfers-Flor							05 40/	07 40/		o / <b>-</b> 0 /		00.00/
In-state			94.6%		94.4%			87.4%	100.0%	94.7%	89.2%	90.9%
Out-of-State	<u>13.3%</u>					<u>3.6%</u>		12.6%	0.0%	$\frac{5.3\%}{100.00}$	10.8%	9.1%
Total	100.0%	100.0%	100.0%	100.0%	100.0%	100.0%	100.0%	100.0%	100.0%	100.0%	100.0%	100.0%
Transfers-Oth												
In-state		74.6%		69.8%	81.7%			67.4%	69.2%	65.4%	80.6%	69.9%
Out-of-State		25.4%				33.2%		32.6%	30.8%	<u>34.6%</u>		30.1%
Total	100.0%	100.0%	100.0%	100.0%	100.0%	100.0%	100.0%	100.0%	100.0%	100.0%	100.0%	100.0%
Transfers-Tota												
In-state		91.5%		90.5%	93.9%			88.7%	92.9%	88.6%	92.1%	90.2%
Out-of-State			8.8%			10.7%		11.3%	7.1%	11.4%	7.9%	9.8%
Total	100.0%	100.0%	100.0%	100.0%	100.0%	100.0%	100.0%	100.0%	100.0%	100.0%	100.0%	100.0%
Seeking a Seco	ond Baccala	ureate										
In-state	97.0%	86.9%	93.8%	91.5%	90.0%			78.8%	70.0%	80.4%	81.8%	78.7%
Out-of-State	3.0%			8.5%		25.9%		21.2%	<u>30.0%</u>	<u>19.6%</u>	<u>18.2%</u>	<u>21.3%</u>
Total	100.0%	100.0%	100.0%	100.0%	100.0%	100.0%	100.0%	100.0%	100.0%	100.0%	100.0%	100.0%
Undergraduate	e Total											
In-state		88.5%	90.2%	89.0%	83.1%	87.4%	85.6%	86.0%	91.6%	83.6%	91.1%	86.9%
Out-of-State	10.5%			11.0%	16.9%	12.6%	14.4%	14.0%	8.4%	11.5%	8.7%	9.6%
Total	100.0%	100.0%	100.0%	100.0%	100.0%	100.0%	100.0%	100.0%	100.0%	100.0%	100.0%	100.0%
Law (JD-seeki	ng)											
In-state	0,	79.8%	100.0%	80.3%	83.3%	74.5%	62.5%	74.3%	66.7%	73.3%	100.0%	73.6%
Out-of-State	0.0%	<u>20.2%</u>	0.0%	<u>19.7%</u>	16.7%	25.5%	37.5%	25.7%	33.3%	<u>26.7%</u>	0.0%	26.4%
Total			100.0%		100.0%	100.0%	100.0%	100.0%	100.0%	100.0%	100.0%	100.0%
Medicine (MD	)-seeking)											
In-state	97.5%	0.0%	0.0%	97.5%	98.3%	0.0%	0.0%	98.3%	99.2%	0.0%	0.0%	99.2%
Out-of-State	2.5%	0.0%		2.5%	1.7%	0.0%		1.7%	0.8%	0.0%	0.0%	0.8%
Total	100.0%	0.0%		100.0%	100.0%	0.0%	0.0%	100.0%	100.0%	0.0%	0.0%	100.0%
Graduate (excl	udes Profes	ssional)										
In-state		71.8%	71.0%	72.2%	76.9%	68.3%	66.5%	69.7%	75.7%	70.9%	73.9%	72.5%
Out-of-State	24.5%			27.8%		31.7%	33.5%	30.3%	24.3%	29.1%	26.1%	27.5%
Total			100.0%			100.0%	100.0%		100.0%	100.0%	100.0%	100.0%
Graduate Tota	1											
In-state		72.2%	71.0%	73.1%	79.5%	68.7%	66.5%	70.6%	78.9%	71.1%	74.0%	73.3%
Out-of-State	21.1%			<u>26.9%</u>	20.5%	31.3%		29.4%	21.1%	28.9%	26.0%	26.7%
Total			100.0%			100.0%	100.0%		100.0%	100.0%	100.0%	
Total All Stude	ents											
In-state	86.9%	82.0%	83.6%	83.3%	82.2%	81.6%	78.6%	81.4%	88.5%	79.8%	84.7%	82.8%
Out-of-State	13.1%	18.0%	16.4%	16.7%	17.8%	18.4%		18.6%	11.5%	20.2%	15.3%	17.2%
Total	100.0%	100.0%	100.0%	100.0%	100.0%	100.0%	100.0%	100.0%	100.0%	100.0%	100.0%	100.0%
	dent Instruction	(OTT) a	,									

Florida State University – Office of Institutional Research – ir.fsu.edu

## Headcount Enrollment, Fall Semesters

By Gender	20	18	20	19	202	20	202	21	202	2
Male	18,093	43.4%	18,394	42.9%	18,574	42.3%	19,042	41.9%	18,590	41.7%
Female	23,624	56.6%	24,482	57.1%	25,379	57.7%	26,449	58.1%	26,007	58.3%
Unknown	-		-		-		2	0.0%	0	0.0%
Total	41,717		42,876		43,953		45,493		44,597	
By Ethnicity*	<u>20</u> 2		<u>20</u>		<u>202</u>		<u>202</u>	_	<u>202</u>	_
Non-Res. Alien	2,232	5.4%	2,232	5.3%	2,023	4.7%	2,165	4.8%	2,428	5.4%
Hispanic	7,899	19.2%	8,296	19.6%	8,759	20.2%	9,429	20.7%	9,172	20.6%
American Indian	83	0.2%	65	0.2%	69	0.2%	72	0.2%	55	0.1%
Asian	1,112	2.7%	1,191	2.8%	1,296	3.0%	1,463	3.2%	1,525	3.4%
Black	3,655	8.9%	3,838	9.1%	4,099	9.4%	4,187	9.2%	3,960	8.9%
Native Hawaiian	52	0.1%	37	0.1%	39	0.1%	45	0.1%	35	0.1%
White	24,532	59.7%	24,990	59.1%	25,349	58.4%	25,626	56.3%	25,005	56.1%
Two or More Races	1,513	3.7%	1,666	3.9%	1,756	4.0%	1,912	4.2%	1,817	4.1%
Subtotal	41,078		42,315		43,390		44,899		43,997	
Not Reported	639		561		563		594		600	
Total	41,717		42,876		43,953		45,493		44,597	
*See the <i>race/ethnicity</i> entry	in this book'	s glossary for	r information	n on the repo	orting metho	dology requ	uired by the U	.S. Dept. of	Education.	
By Level	<u>20</u> 2	<u>18</u>	<u>20</u>	<u>19</u>	<u>202</u>	<u>20</u>	<u>202</u>	<u>21</u>	202	2
Freshman	5,106	12.2%	5,459	12.7%	4,618	10.5%	5,795	12.7%	3,891	8.7%
Sophomore	7,038	16.9%	7,102	16.6%	7,203	16.4%	6,393	14.1%	7,588	17.0%
Junior	9,287	22.3%	9,314	21.7%	9,336	21.2%	9,847	21.6%	9,155	20.5%
Senior	10,992	26.3%	11,125	25.9%	11,363	25.9%	11,451	25.2%	12,161	27.3%
Graduate	8,058	19.3%	8,714	20.3%	10,610	24.1%	11,143	24.5%	10,888	24.4%
Unclassified	1,236	3.0%	1,162	2.7%	823	1.9%	864	1.9%	914	2.0%
Total	41,717		42,876		43,953		45,493		44,597	
By Status	<u>20</u>		<u>20</u>		<u>202</u>		<u>202</u>		202	_
Full-time	35,207	84.4%	36,042	84.1%	35,837	81.5%	36,997	81.3%	36,264	81.3%
Part-time	6,510	15.6%	6,834	15.9%	8,116	18.5%	8,496	18.7%	8,333	18.7%
Total	41,717		42,876		43,953		45,493		44,597	
By Campus	<u>20</u> 2		<u>20</u>		<u>202</u>		<u>202</u>		<u>202</u>	_
Main	39,818	95.4%	41,031	95.7%	42,536	96.8%	43,500	95.6%	42,982	96.5%
Panama City	999	2.4%	977	2.3%	1,010	2.3%	1,178	2.6%	1,173	2.6%
Other, Florida	87	0.2%	75	0.2%	38	0.1%	46	0.1%	36	0.1%
Florence	73	0.2%	82	0.2%	0	0.0%	131	0.3%	111	0.2%
London	167	0.4%	135	0.3%	0	0.0%	128	0.3%	156	0.3%
Valencia	140	0.3%	156	0.4%	0	0.0%	137	0.3%	127	0.3%
Panama	424	1.0%	419	1.0%	369	1.0%	373	0.8%	433	0.9%
Other, Overseas	6	0.0+%	1	0.0+%	0	0.0%	0	0.0%	0	0.0%
Total	41,717		42,876		43,953		45,493		44,597	
Note: Main campus does University's main campus		students tak	ting one or i	more classes	off campus	. 43,028 sti	udents took a	t least one o	course on Flo	rida State

By Age		<u>2018</u>			<u>2019</u>			<u>2020</u>			<u>2021</u>			<u>2022</u>	
	UG	G	Ν	UG	G	Ν	UG	G	Ν	UG	G	Ν	UG	G	Ν
17 & below	46	0	43	49	0	33	48	0	48	65	0	41	38	0	40
18-19	10,748	2	267	11,546	2	249	10,843	1	182	11,941	1	206	11,345	2	233
20-22	18,196	678	369	18,194	844	340	18,472	1,150	150	18,792	1,155	185	18,840	1,122	249
23-25	2,133	2,501	178	2,023	2,656	155	1,965	3,139	108	1,694	3,178	108	1,693	2,950	110
26-30	669	2,475	119	626	2,531	112	593	2,910	77	488	3,046	81	449	3,002	73
31-35	278	1,113	64	242	1,207	65	260	1,461	73	226	1,526	57	183	1,501	51
36-40	132	561	51	115	624	50	118	802	47	95	860	54	109	874	41
41 & above	221	728	145	205	850	158	221	<u>1,147</u>	138	<u>185</u>	1,377	132	<u>138</u>	1,437	<u>117</u>
Total	32,423	8,058	1,236	33,000	8,714	1,162	32,520	10,610	823	33,486	11,143	864	32,795	10,888	914
K	ey: U	G – Uno	dergradu	uate Stude	ents	G – (	Graduate	Studer	nts	N – Unc	lassified	Studer	nts		

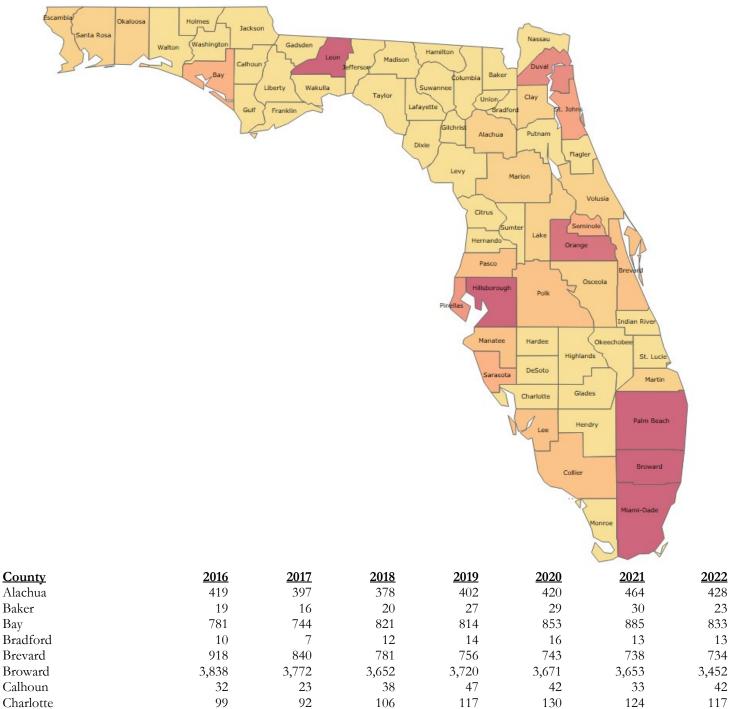
Source: Fall Preliminary Student Instruction Files (SIFP); full reports can be accessed online at: http://ir.fsu.edu/student.aspx

## Headcount Enrollment, Fall Semesters

Ed Eng Crimin Health at Medicine - 1,3 Law - 1,165	ommunicati lucation -2,4 gineering - 2 ology - 1,89	434		ial Scienc 1 - 2,495		usiness - 9	6,891			
Ed Eng Crimin Health at Medicine - 1,3 Law - 1,165	lucation -2,4 gineering - 2	434								
Ed Eng Crimin Health at Medicine - 1,3 Law - 1,165	lucation -2,4 gineering - 2	434			:es - 5,05:	9				
Ed Eng Crimin Health at Medicine - 1,3 Law - 1,165	lucation -2,4 gineering - 2	434	ormation	2,495						
Eng Crimin Health at Medicine - 1,3 Law - 1,165	gineering - 2									
Crimin Health a Medicine - 1,3 Law - 1,165		2,421								
Crimin Health a Medicine - 1,3 Law - 1,165		,								
Health a Medicine - 1,3 Law - 1,165	ology - 1,89	-								
Medicine - 1,3 Law - 1,165		0								
Law - 1,165	nd Human	Sciences	- 1,732							
	54									
Secial W/cml 11	157									
Social Work - 1,2	157									
Fine Arts - 1,126										
Music - 1,029										
Nursing - 822										
Hospitality - 563										
Entrepreneurship - 537										
Applied Studies - 395										
Motion Picture Arts 164										
0 1,000 2,000 3	,000 4,0	000	5,000	6,000	7,000	8,000	9,00	00 10,	000 1	1,000
College	<u>20</u> 2	<u>18</u>	<u>20</u>	<u>19</u>	<u>20</u>	<u>20</u>	<u>20</u> 2	<u>21</u>	<u>202</u>	<u>22</u>
Applied Studies	303	0.7%	285	0.7%	371	0.8%	383	0.8%	395	0.9%
Arts & Sciences	10,456	25.1%	10,694	24.9%	10,764	24.5%	11,277	24.8%	11,219	25.2%
Business										15.5%
										5.4%
	519	1.2%	766	1.8%	677	1.5%	579	1.3%	537	1.2%
Fine Arts	1,212	2.9%	1,257	2.9%	1,228	2.8%	1,177	2.6%	1,126	2.5%
The Graduate School	12	0.0+%	14	0.0+%	16	0.0+%	N/A	N/A	N/A	N/A
Hospitality	545	1.3%	575	1.3%	542	1.2%	584	1.3%	563	1.3%
Health and Human Sciences	2,185		1,951		1,918	4.4%	1,846			3.9%
										2.6%
. , , ,							485		481	1.1%
8										
Social Sciences & Dublis Dollar-										
Social Sciences & Public Policy Social Work										4.8%
Social Sciences & Public Policy Social Work Special/Undecided		100.0%	42,876	100.0%	43,953	100.0%	45,493	100.0%	<u>44,597</u>	<u>100.0%</u>
Motion Picture Arts - 164 0 1,000 2,000 3 College Applied Studies Arts & Sciences Business Communication and Information Criminology & Criminal Justice Education Engineering Entrepreneurship Fine Arts The Graduate School Hospitality Health and Human Sciences Law Medicine (M.D. Students) Medicine (non-M.D. Students) Motion Picture Arts Music Nursing	$\begin{array}{c} \underline{20}\\ 303\\ 10,456\\ 6,092\\ 2,218\\ 1,912\\ 1,797\\ 2,097\\ 519\\ 1,212\\ 12\\ 545\\ 2,185\\ 727\\ 476\\ 971\\ 176\\ 1,061\\ 852\\ 4,684\\ 853\\ \underline{2,569}\end{array}$	18           0.7%           25.1%           14.6%           5.3%           4.6%           4.3%           5.0%           1.2%           2.9%           0.0+%           1.3%           5.2%           1.7%           1.1%           2.3%           0.4%           2.5%           2.0%           11.2%           2.0%           1.2%           2.0%           6.2%	$\begin{array}{c} 285\\ 10,694\\ 6,240\\ 2,289\\ 1,933\\ 1,965\\ 2,123\\ 766\\ 1,257\\ 14\\ 575\\ 1,951\\ 852\\ 480\\ 986\\ 175\\ 1,051\\ 852\\ 480\\ 986\\ 175\\ 1,099\\ 808\\ 4,655\\ 1,048\\ 2,681\\ \end{array}$	$\begin{array}{c} 0.7\%\\ 24.9\%\\ 14.6\%\\ 5.3\%\\ 4.5\%\\ 4.6\%\\ 5.0\%\\ 1.8\%\\ 2.9\%\\ 0.0+\%\\ 1.3\%\\ 4.6\%\\ 2.0\%\\ 1.1\%\\ 2.3\%\\ 0.4\%\\ 2.6\%\\ 1.9\%\\ 1.9\%\\ 1.9\%\\ 2.4\%\\ 6.3\%\\ \end{array}$	$\begin{array}{c} 371\\ 10,764\\ 6,816\\ 2,494\\ 2,062\\ 2,246\\ 2,197\\ 677\\ 1,228\\ 16\\ 542\\ 1,918\\ 1,024\\ 489\\ 963\\ 169\\ 1,052\\ 745\\ 4,871\\ 1,215\\ 2,094 \end{array}$	$\begin{array}{c} 0.8\%\\ 24.5\%\\ 15.5\%\\ 5.7\%\\ 4.7\%\\ 5.1\%\\ 5.0\%\\ 1.5\%\\ 2.8\%\\ 0.0+\%\\ 1.2\%\\ 4.4\%\\ 4.4\%\\ 1.1\%\\ 2.2\%\\ 0.4\%\\ 2.4\%\\ 1.7\%\\ 1.1\%\\ 2.8\%\\ 4.8\%\\ 4.8\%\end{array}$	20) 383 11,277 7,073 2,523 2,063 2,514 2,406 579 1,177 N/A 584 1,846 1,148 485 867 170 1,040 799 5,179 1,222 2,158	21 0.8% 24.8% 15.5% 5.5% 5.5% 5.3% 1.3% 2.6% N/A 1.3% 4.1% 2.5% 1.1% 1.9% 0.4% 2.3% 1.8% 1.8% 1.4% 2.7% 4.7%	202 395 11,219 6,891 2,495 1,896 2,434 2,421 537 1,126 N/A 563 1,732 1,165 481 873 164 1,029 822 5,059 1,157 2,138	$\begin{array}{c} 0.9\%\\ 25.2\%\\ 15.5\%\\ 5.6\%\\ 4.3\%\\ 5.5\%\\ 5.4\%\\ 1.2\%\\ 2.5\%\\ N/A\\ 1.3\%\\ 3.9\%\\ 2.6\%\\ 1.1\%\\ 2.0\%\\ 0.4\%\\ 1.8\%\\ 11.3\%\\ 2.6\%\\ 4.8\%\\ \end{array}$

Source: Fall Preliminary Student Instruction Files (SIFP)

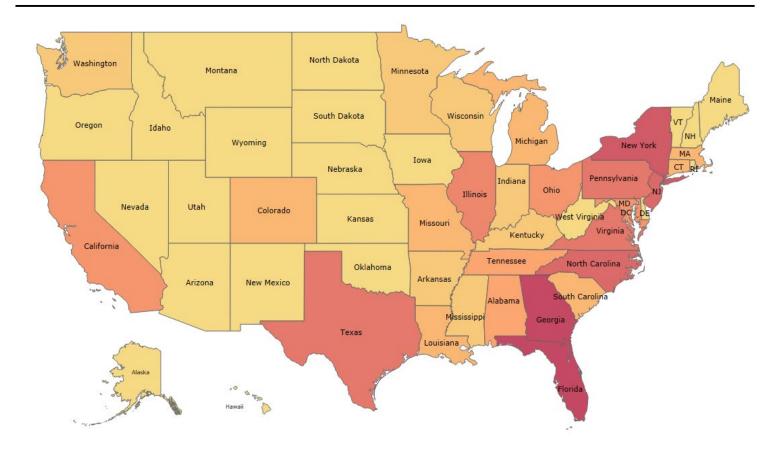
## Geographical Origin of Students by Florida County, Fall Semesters



Brevard	918	840	/81	/56	/43	/38	734
Broward	3,838	3,772	3,652	3,720	3,671	3,653	3,452
Calhoun	32	23	38	47	42	33	42
Charlotte	99	92	106	117	130	124	117
Citrus	97	91	89	82	95	90	99
Clay	386	378	396	410	411	423	380
Collier	544	535	516	572	622	673	669
Columbia	50	62	62	58	59	56	54
Miami-Dade	2,950	3,024	3,037	3,200	3,304	3,572	3,416
DeSoto	13	12	8	5	7	8	12
Dixie	8	3	5	2	5	2	4
Duval	1,448	1,494	1,464	1,500	1,552	1,588	1,536
Escambia	382	351	355	372	416	398	390
Flagler	91	92	94	89	98	89	95
Franklin	28	30	37	38	28	29	26
Gadsden	182	151	145	150	165	154	150

## Geographical Origin of Students by Florida County, Fall Semesters

<u>County</u>	<u>2016</u>	<u>2017</u>	<u>2018</u>	<u>2019</u>	<u>2020</u>	<u>2021</u>	<u>2022</u>
Gilchrist	16	7	4	5	3	5	5
Glades	7	6	6	4	6	5	6
Gulf	41	37	41	27	35	38	38
Hamilton	9	10	23	24	13	8	9
Hardee	15	15	9	11	13	15	11
Hendry	23	19	22	21	22	24	26
Hernando	128	134	136	144	141	123	109
Highlands	50	50	54	50	55	52	51
Hillsborough	2,269	2,323	2,335	2,448	2,656	2,710	2,729
Holmes	35	30	2,333	33	2,030	2,710	33
Indian River	234	218	20	201	204	205	191
Jackson	115	93	108	115	126	115	106
Jefferson	66	61	76	80	63	57	48
Lafayette	10	7	8	10	11	9	9
Lake	266	266	288	312	340	323	304
Lee	676	739	762	741	709	720	705
Leon	4,538	4,447	4,518	4,550	4,716	4,639	4,368
Levy	16	13	14	10	12	15	17
Liberty	23	27	21	20	19	16	12
Madison	21	27	31	47	42	39	27
Manatee	485	472	458	483	529	582	583
Marion	303	306	320	350	353	367	337
Martin	396	384	373	359	322	306	300
Monroe	127	150	150	142	139	148	123
Nassau	102	106	118	127	128	128	135
Okaloosa	512	494	467	458	478	458	439
Okeechobee	19	18	10	4	5	12	11
Orange	1,778	1,865	1,931	2,019	2,122	2,240	2,154
Osceola	221	224	251	289	309	321	307
Palm Beach	2,943	3,014	2,947	2,986	2,913	2,934	2,760
Pasco	452	475	485	506	544	610	2,700 610
Pinellas						1,478	
Piliellas Polk	1,418	1,343	1,323	1,342	1,393 516		1,507
	515	503	484	505		546	489
Putnam	22	22	29	23	19	24	16
St. Johns	826	891	884	988	1,065	1,100	1,143
St. Lucie	232	234	252	264	236	247	245
Santa Rosa	343	330	326	337	346	368	918
Sarasota	669	697	688	724	741	784	787
Seminole	909	873	848	897	918	938	981
Sumter	26	28	27	31	30	30	28
Suwannee	30	33	31	34	33	36	34
Taylor	40	39	35	38	38	36	37
Union	5	6	12	17	11	7	9
Volusia	507	516	491	479	492	493	509
Wakulla	188	188	199	202	228	208	220
Walton	132	145	148	162	167	190	192
Washington	57	66	58	55	59	64	48
Florida Counties Total	34,110	34,065	34,053	35,049	36,008	36,813	35,619
Non-Florida	5,107	5,367	5,331	5,516	5,861	6,453	6,505
Non-USA	2,650	2,468	2,333	2,311	2,084	2,227	2,473
Total	41,867	41,900	41,717	42,876	43,953	45,493	44,597



<u>State</u>	<u>2016</u>	<u>2017</u>	<u>2018</u>	<u>2019</u>	<u>2020</u>	<u>2021</u>	<u>2022</u>
Alabama	142	158	161	169	155	155	154
Alaska	8	10	10	6	8	10	9
Arizona	34	38	39	41	36	42	53
Arkansas	36	23	24	41	51	52	46
California	160	165	183	202	201	229	228
Colorado	89	72	82	89	94	110	115
Connecticut	103	114	118	117	108	115	117
Delaware	21	19	23	30	30	28	21
District of Columbia	14	10	15	18	22	19	14
Florida	34,110	34,064	34,030	34,929	36,038	36,813	35,766
Georgia	846	933	922	1,000	1,051	1,123	1,047
Hawaii	11	10	12	12	15	20	12
Idaho	20	21	11	16	16	15	11
Illinois	192	230	227	225	239	280	299
Indiana	57	70	69	71	80	68	67
Iowa	22	22	23	27	34	39	28
Kansas	36	38	39	42	41	46	41
Kentucky	68	67	73	72	73	93	78
Louisiana	61	66	69	91	104	101	92
Maine	20	19	13	17	19	15	11

Geographical	Origin	of Students	by State.	Fall Semesters
B	8			

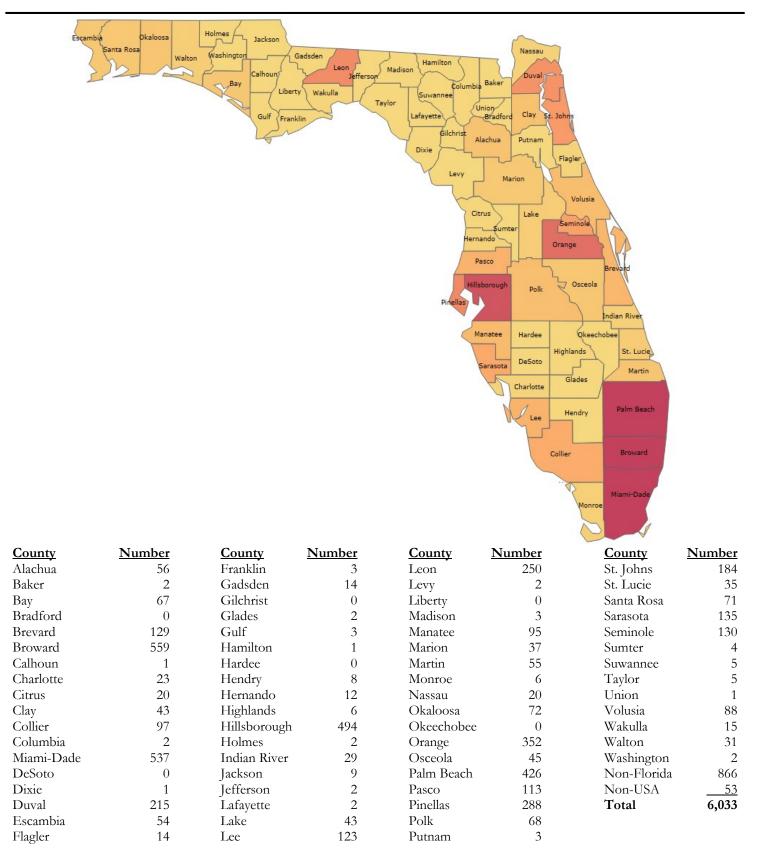
State	<u>2016</u>	<u>2017</u>	<u>2018</u>	2019	<u>2020</u>	<u>2021</u>	<u>2022</u>
Maryland	209	201	198	198	202	234	241
Massachusetts	109	116	112	113	113	120	116
Michigan	101	98	89	111	129	138	127
Minnesota	59	68	59	54	61	73	75
Mississippi	51	47	44	45	51	61	47
Missouri	67	72	85	96	92	106	96
Montana	5	4	5	5	7	7	7
Nebraska	23	27	28	29	36	37	39
Nevada	9	18	22	24	24	29	31
New Hampshire	22	23	27	34	32	42	41
New Jersey	279	290	354	345	352	375	412
New Mexico	18	15	11	17	18	21	20
New York	385	394	380	385	370	431	445
North Carolina	240	272	302	353	372	396	363
North Dakota	18	15	13	23	29	31	31
Ohio	148	164	160	164	168	203	213
Oklahoma	20	26	33	33	33	29	31
Oregon	21	15	7	10	16	17	23
Pennsylvania	212	210	222	239	238	300	324
Rhode Island	19	24	21	20	18	20	22
South Carolina	107	106	127	138	140	144	128
South Dakota	4	6	5	4	5	8	8
Tennessee	159	173	172	152	178	195	199
Texas	238	263	261	269	284	341	321
Utah	32	31	28	27	33	35	35
Vermont	7	8	10	13	11	17	18
Virginia	332	314	294	292	280	322	326
Washington	48	42	52	59	60	58	63
West Virginia	20	21	22	21	20	18	20
Wisconsin	69	71	70	69	66	73	80
Wyoming	4	6	8	5	5	5	9
States Total	39,212	39,427	39,383	40,563	41,858	43,259	42,120
	-		,	·	ŗ	·	·
Guam	2	1	0	0	0	0	0
Puerto Rico	19	16	13	11	7	4	2
U.S. Virgin Islands	_1	_1	_1	3	_3_	<u>1</u> 5	2 _ <u>1</u> _3
	22	18	14	14	10	5	3
*Non-U.S.A.	2,633	2,455	2,320	2,299	2,085	2,234	<u>2,474</u>
Total	41,867	41,900	41,717	42,876	43,953	45,493	44,597

<u>Country</u>	Total	<u>Country</u>	<u>Total</u>	<u>Country</u>	Total
Afghanistan	2	Haiti	47	Saint Lucia	1
Albania	3	Honduras	28	Saint Martin	2
Algeria	3	Hong Kong	12	Saudi Arabia	23
Argentina	27	Hungary	4	Serbia	4
Australia	16	India	359	Singapore	9
Austria	5	Indonesia	12	Slovakia	1
Azerbaijan	2	Iran	66	Slovenia	1
Bahamas	7	Iraq	1	South Africa	12
Bahrain	1	Ireland	7	Spain	40
Bangladesh	70	Israel	7	Sri Lanka	5
Barbados	3	Italy	40	St Vincent and the Grenadines	1
Belarus	7	Jamaica	56	Sudan	3
Belgium	4	Japan	16	Suriname	1
Belize	2	Jordan	4	Sweden	11
Bolivia		5			
	10	Kazakhstan	8	Switzerland	2
Bosnia and Herzegovina	1	Kenya	3	Syria	7
Botswana	1	Korea	150	Taiwan	33
Brazil	127	Kuwait	6	Thailand	2
Bulgaria	6	Lebanon	13	Trinidad and Tobago	12
Burkina Faso	2	Lithuania	2	Tunisia	5
Canada	83	Macedonia	1	Turkey	44
Cayman Islands	3	Malaysia	9	Turkmenistan	1
Chile	11	Mali	1	Uganda	2
China	414	Mexico	49	Ukraine	10
Colombia	79	Moldova	1	United Arab Emirates	1
Congo	1	Mongolia	1	United Kingdom	53
Costa Rica	8	Morocco	3	United States	41,409
Côte d'Ivoire	4	Myanmar	5	Uruguay	9
Cuba	39	Namibia	3	Uzbekistan	6
Cyprus	1	Nepal	21	Venezuela	124
Czech Republic	2	Netherlands	17	Vietnam	30
Denmark	6	Netherlands Antilles	1	Virgin Islands (U.S)	1
Dominica	4	New Zealand	5	Western Sahara	1
Dominican Republic	20	Nicaragua	13	Yemen	2
Ecuador	10	Nigeria	82	Zambia	4
Egypt	18	Norway	2	Zimbabwe	$\frac{2}{44.507}$
El Salvador	12	Pakistan	37	Total	44,597
Eritrea	2	Palestine Panama	3		
Ethiopia	1		404		
Finland France	3	Paraguay	1		
	35	Peru	32 21		
Georgia	3	Philippines			
Germany	32 25	Poland	5		
Ghana Greece	25 9	Portugal Puerto Rico	5 2		
Greece Guatemala		Romania	2		
	6 1	Russia	2 25		
Guyana	1	1105512	23		

Note: Countries are those listed by students at the time of their enrollment. Actual names for the countries are taken from the internal file documentation and may not accurately reflect the current name or status of a particular nation. 3,188 students from 129 countries other than the United States were enrolled in Fall 2022. This number includes 2,428 Non-Resident Alien students.

Source: Fall Preliminary Student Instruction File (SIFP)

## Geographical Origin of FTICs by Florida County, Fall 2022



Note: FTICs include summer FTICs who continue into the fall. Source: Fall Preliminary Student Instruction File (SIFP)

Online Resource: FTIC enrollment reports can be accessed online at: <u>http://ir.fsu.edu/students.aspx</u>

#### High Schools Contributing 26 or More FTICs

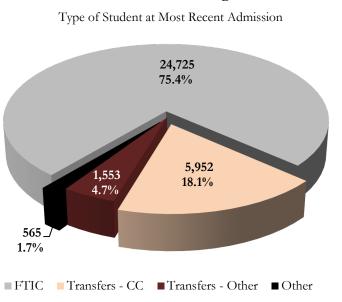
#### FTIC Students by State

		NT 1		, ,
High School	<u>City</u>	Number	<u>State</u>	<u>Number</u>
H. B. Plant	Tampa	90 95	Alabama	14
Lawton Chiles	Tallahassee	85	Arkansas	1
Cypress Bay	Weston	81	Arizona	3
Newsome	Lithia	62	California	15
Marjory Stoneman Douglas	Parkland	61	Colorado	27
Winter Park	Winter Park	53	Connecticut	16
Ponte Vedra	Ponte Vedra Beach	51	Delaware	1
Saint Petersburg	St. Petersburg	47	Florida	5,115
Saint Thomas Aquinas	Ft. Lauderdale	47	Georgia	140
Leon	Tallahassee	46	Idaho	2
Lincoln	Tallahassee	43	Illinois	51
Palm Harbor	Palm Harbor	43	Indiana	7
Riverview	Sarasota	43	Iowa	3
Alexander W Dreyfoos Jr	West Palm Beach	42		
Coral Reef	Miami	42	Kansas	4
Jesuit	Tampa	42	Kentucky	11
Boca Raton	Boca Raton	39	Louisiana	15
Windermere	Windermere	39	Maine	1
Allen D Nease	Ponte Vedra	37	Maryland	36
Gulf Breeze	Gulf Breeze	37	Massachusetts	19
Belen Jesuit Preparatory	Miami	36	Michigan	7
Duncan U Fletcher	Neptune Beach	36	Minnesota	13
Spruce Creek	Port Orange	35	Mississippi	1
William R Boone	Orlando	35	Missouri	17
Jupiter	Jupiter	34	Montana	1
Miami Palmetto	Miami	34	Nebraska	9
Creekside	Saint Johns	33	Nevada	3
Our Lady of Lourdes	Miami	33	New Hampshire	4
Stanton College Prep	Jacksonville	33	*	81
Archbishop McCarthy	Southwest Ranch	30	New Jersey	
East Lake	Tarpon Springs	30	New Mexico	2
Niceville	Niceville	30	New York	76
Bartram Trail	Saint Johns	29	North Carolina	28
Fort Myers	Fort Myers	28	Ohio	39
George M Steinbrenner	Lutz	28	Oklahoma	4
Wellington	Wellington	28	Oregon	4
Osceola	Kissimmee	27	Pennsylvania	55
Pine View	Osprey	27	Rhode Island	2
Lakewood Ranch	Bradenton	26	South Carolina	12
Seminole	Seminole	26	Tennessee	42
Spanish River	Boca Raton	26	Texas	39
Walter L Sickles	Tampa	26	Vermont	2
			Virginia	41
			Washington	7
42 High Schools Contributing 26		1,700	Ũ	
1,204 High Schools Contributing	25 or Fewer FTICs	4,223	West Virginia	2
Home Schooled		37	Wisconsin	8
Unknown, or High School Not F	ound on List	73	Non-USA	<u>53</u>
Total		6,033	Total	6,033
			Note: Alaska, District of Colu	mbia, Hawaii, North

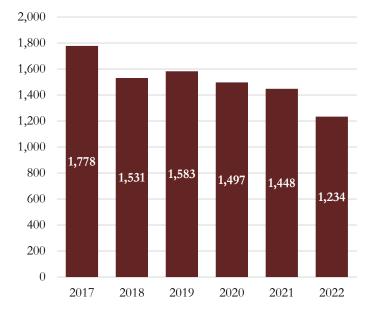
Note: Alaska, District of Columbia, Hawaii, North Dakota, South Dakota, Utah, and Wyoming did not produce FTICs in 2022.

Source: Fall Preliminary Student Instruction File (SIFP)

Online Resource: FTIC enrollment reports can be accessed online at <u>http://ir.fsu.edu/students.aspx</u>



#### Source of Fall 2022 Undergraduates



#### CC Transfers by Summer/Fall Cohort

#### Florida Community/State College Transfers by Summer/Fall Cohort

	<u>County</u>	Community/State College	<u>2017</u>	<u>2018</u>	<u>2019</u>	<u>2020</u>	<u>2021</u>	<u>2022</u>
1.	Broward	Broward College	60	52	42	53	37	40
2.	Jackson	Chipola College	42	42	32	38	31	26
3.	Marion	College of Central Florida	14	5	5	9	6	9
4.	Monroe	College of the Florida Keys	3	1	2	0	0	1
5.	Volusia	Daytona State College	27	18	17	12	15	10
6.	Brevard	Eastern Florida State College	25	27	19	17	16	9
7.	Lee	Florida SouthWestern State College	15	8	19	13	11	10
8.	Columbia	Florida Gateway College	7	5	3	4	2	5
9.	Duval	Florida State College at Jacksonville	50	34	32	36	23	21
10.	Bay	Gulf Coast State College	130	116	101	117	101	87
11.	Hillsborough	Hillsborough Community College	26	25	32	33	35	31
12.	St. Lucie	Indian River State College	34	20	27	9	15	16
13.	Lake	Lake-Sumter State College	11	5	5	9	5	1
14.	Manatee	State College of Florida, Manatee-Sarasota	26	22	23	17	16	19
15.	Miami-Dade	Miami-Dade College	86	28	63	59	71	52
16.	Madison	North Florida College	10	11	8	12	12	9
17.	Okaloosa	Northwest Florida State College	40	30	37	22	18	21
18.	Palm Beach	Palm Beach State College	70	54	52	42	52	30
19.	Pasco	Pasco-Hernando State College	18	7	14	12	7	8
20.	Escambia	Pensacola State College	16	18	15	9	14	7
21.	Polk	Polk State College	10	9	8	11	10	11
`22.	Putnam	St. Johns River State College	13	11	8	12	8	12
23.	Pinellas	St. Petersburg College	39	36	27	20	23	29
24.	Alachua	Santa Fe College	38	28	34	30	38	24
25.	Seminole	Seminole State College of Florida	22	7	10	21	12	12
26.	Highlands	South Florida State College	6	2	3	5	2	2
27.	Leon	Tallahassee Community College	884	869	918	848	830	688
28.	Orange	Valencia College	56	41	27	27	38	44
	Total		1,778	1,531	1,583	1,497	1,448	1,234

Note: The cohort consists of community/state college transfers from the fall semester and the previous summer who continue into the fall.

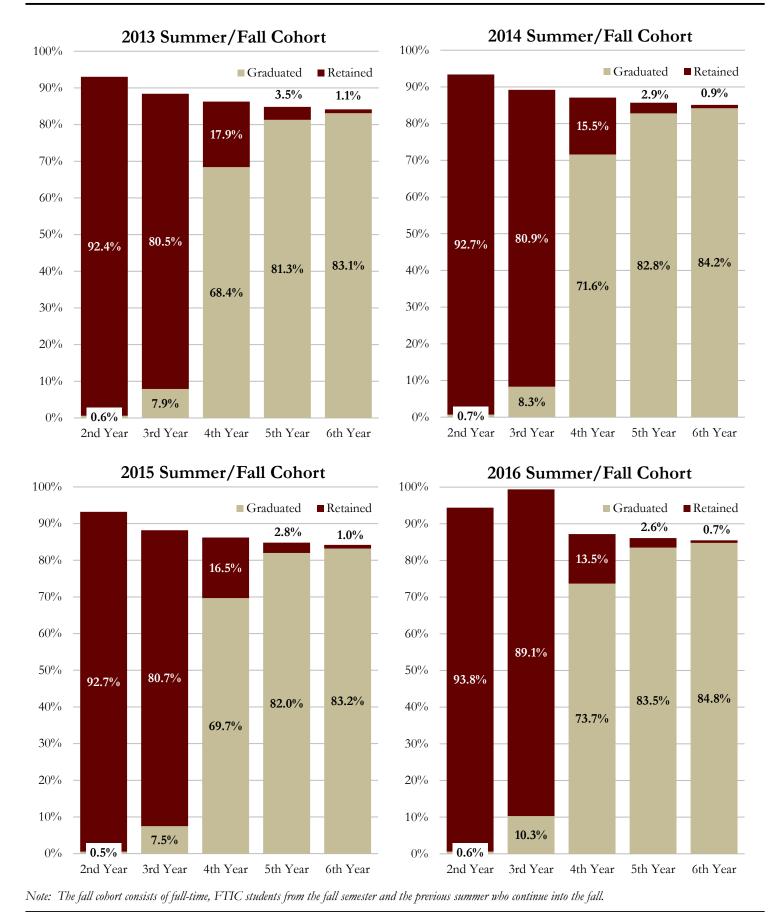
Source: Fall Preliminary Student Instruction Files (SIFP)

Year		<u>2012</u>	<u>2013</u>	<u>2014</u>	<u>2015</u>	<u>2016</u>	<u>2017</u>	<u>2018</u>	<u>2019</u>	<u>2020</u>	<u>2021</u>
1 <sup>st</sup>	Number Enrolled	5,749	6,096	6,071	6,022	6,201	6,419	6,227	7,029	5,901	7,444
1	Total Graduated	0	0,010	0,011	0,0 <u></u>	0,201	0	1	0	1	1
	Percent Graduated	0.0%	0.0%	0.0%	0.0%	0.0%	0.0%	0.0%	0.0%	0.0%	0.0%
2nd	Number Re-Enrolled	5,284	5,672	5,670	5,614	5,819	5,967	5,832	6,681	5,555	
	Total Graduated	27	36	42	33	38	56	81	96	91	
	Percent Graduated	0.5%	0.6%	0.7%	0.6%	0.6%	0.9%	1.3%	1.4%	1.6%	
	Number Retained	5,284	5,672	5,670	5,614	5,819	5,967	5,833	6,681	5,556	
	Percent Retained	91.9%	93.0%	93.4%	93.2%	93.8%	93.0%	93.7%	95.1%	94.2%	
3 <sup>rd</sup>	Number Re-Enrolled	5,018	5,354	5,371	5,281	5,485	5,589	5,532	6,261		
	Total Graduated	375	447	460	421	600	630	738	876		
	Percent Graduated	7.0%	7.9%	8.3%	7.5%	10.3%	10.7%	13.2%	13.8%		
	Number Retained	5,045	5,390	5,413	5,314	5,523	5,645	5,614	6,357		
	Percent Retained	87.8%	88.4%	89.2%	88.2%	89.1%	87.9%	90.2%	90.4%		
4 <sup>th</sup>	Number Re-Enrolled	4,529	4,776	4,785	4,738	4,768	4,857	4,678			
	Total Graduated	3,392	3,685	3,842	3,741	3,932	3,978	3,783			
	Percent Graduated	66.0%	68.4%	71.6%	69.7%	73.7%	72.7%	73.9%			
	Number Retained	4,931	5,259	5,287	5,192	5,406	5,543	5,498			
	Percent Retained	85.8%	86.3%	87.1%	86.2%	87.2%	86.4%	88.3%			
$5^{\rm th}$	Number Re-Enrolled	1,048	1,004	859	912	768	773				
	Total Graduated	855	791	685	743	610	574				
	Percent Graduated	80.9%	81.4%	82.8%	82.0%	83.5%	81.6%				
	Number Retained	4,842	5,172	5,203	5,107	5,338	5,437				
	Percent Retained	84.2%	84.8%	85.7%	84.8%	86.1%	84.7%				
	Adjusted Cohort (retention	n/graduati	ion percer	ntages bel	ow this po	oint are ba	esed on ad	ljusted co	hort)		
	Original Cohort	5,749	6,096	6,071	6,022	6,201					
	Allowable Exclusions*	3	2	4	4	4					
	Adjusted Cohort	5,747	6,092	6,067	6,018	6,194					
$6^{th}$	Number Re-Enrolled	175	171	137	131	116					
	Total Graduated	114	105	77	70	72					
	Percent Graduated	82.9%	83.1%	84.1%	83.2%	84.8%					
	Number Retained	4,824	5,130	5,166	5,069	5,296					
	Percent Retained	83.9%	84.2%	85.1%	84.2%	85.5%					
7 <sup>th</sup>	Number Re-Enrolled	55	64	61	63						
	Total Graduated	30	24	34	28						
	Percent Graduated	83.4%	83.5%	84.7%	83.6%						
	Number Retained	4,818	5,128	5,167	5,071						
	Percent Retained	83.8%	84.1%	85.1%	84.2%						
$8^{th}$	Number Re-Enrolled	26	43	20							
	Total Graduated	12	20	7							
	Percent Graduated	83.6%	83.8%	84.8%							
	Number Retained	4,819	5,131	5,160							
	Percent Retained	83.8%	84.2%	85.0%							

### **Retention & Graduation Rates for Full-Time FTICs**

\* Allowable exclusions for FTIC students include those who left to serve in the military, church missions, foreign aid service of the federal government (e.g., Peace Corps), or any members of the original cohort who are deceased or permanently disabled.

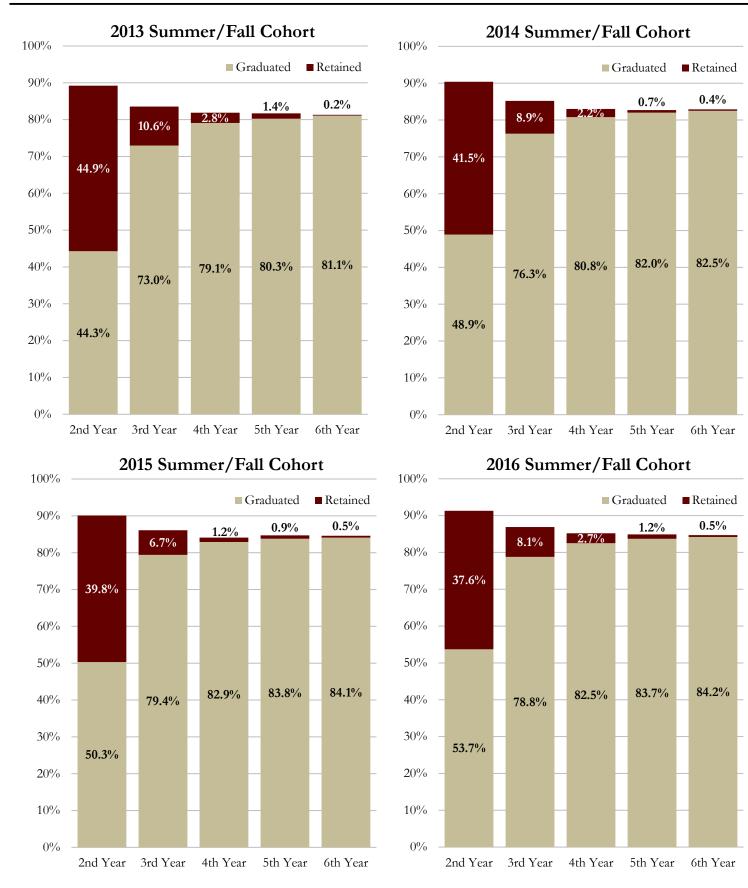
Note: The fall cohort consists of full-time, FTIC students from the fall semester and the previous summer who continue into the fall. Students are followed through the end of summer so that each year begins with fall and ends with summer semester. The number re-enrolled is the number of students from the original fall cohort that were enrolled in the fall, spring or summer semester of the year indicated. The percent graduated is cumulative. Retention includes the number who re-enrolled plus the graduates of previous years.



Year		<u>2012</u>	<u>2013</u>	<u>2014</u>	<u>2015</u>	<u>2016</u>	<u>2017</u>	<u>2018</u>	<u>2019</u>	<u>2020</u>	<u>2021</u>
1 <sup>st</sup>	Number Enrolled	1,378	1,484	1,403	1,299	1,376	1,249	1,116	1,147	1,109	1,135
	Total Graduated	18	12	10	10	9	12	9	4	8	7
	Percent Graduated	1.3%	0.8%	0.7%	0.8%	0.7%	1.0%	0.8%	0.3%	0.7%	0.6%
$2^{nd}$	Number Re-Enrolled	1,222	1,312	1,258	1,161	1,247	1,135	1,027	1,074	1,016	
	Total Graduated	595	646	676	644	730	689	616	614	623	
	Percent Graduated	44.5%	44.3%	48.9%	50.3%	53.7%	56.1%	56.0%	53.9%	56.9%	
	Number Retained	1,240	1,324	1,268	1,171	1,256	1,147	1,036	1,078	1,024	
	Percent Retained	90.0%	89.2%	90.4%	90.1%	91.3%	91.8%	92.8%	94.0%	92.3%	
3 <sup>rd</sup>	Number Re-Enrolled	559	583	509	465	457	409	377	397		
	Total Graduated	398	426	386	378	345	311	314	292		
	Percent Graduated	73.4%	73.0%	76.4%	79.4%	78.8%	81.0%	84.1%	79.3%		
	Number Retained	1,172	1,241	1,195	1,119	1,196	1,110	1,002	1,015		
	Percent Retained	85.1%	83.6%	85.2%	86.1%	86.9%	88.9%	89.8%	88.5%		
4 <sup>th</sup>	Number Re-Enrolled	129	132	94	61	89	79	45			
	Total Graduated	76	90	63	45	51	45	31			
	Percent Graduated	78.9%	79.1%	80.9%	82.9%	82.5%	84.6%	86.9%			
	Number Retained	1,140	1,216	1,166	1,093	1,173	1,091	984			
	Percent Retained	82.7%	81.9%	83.1%	84.1%	85.2%	87.3%	88.2%			
$5^{th}$	Number Re-Enrolled	45	38	26	23	33	26				
	Total Graduated	24	18	17	12	17	20				
	Percent Graduated	80.6%	80.3%	82.1%	83.8%	83.7%	86.2%				
	Number Retained	1,132	1,212	1,161	1,100	1,168	1,083				
	Percent Retained	82.1%	81.7%	82.8%	84.7%	84.9%	86.7%				
6 <sup>th</sup>	Number Re-Enrolled	20	14	12	9	13					
	Total Graduated	8	11	6	4	7					
	Percent Graduated	81.2%	81.1%	82.5%	84.1%	84.2%					
	Number Retained	1,131	1,206	1,164	1,098	1,165					
	Percent Retained	82.1%	81.3%	83.0%	84.5%	84.7%					
7 <sup>th</sup>	Number Re-Enrolled	15	8	7	5						
	Total Graduated	8	6	4	4						
	Percent Graduated	81.8%	81.5%	82.8%	84.4%						
	Number Retained	1,134	1,211	1,165	1,098						
	Percent Retained	82.3%	81.6%	83.0%	84.5%						
8 <sup>th</sup>	Number Re-Enrolled	7	3	5							
	Total Graduated	5	3	4							
	Percent Graduated	82.1%	81.7%	83.1%							
	Number Retained	1,134	1,212	1,167							
	Percent Retained	82.3%	81.7%	83.2%							

### **Retention & Graduation Rates for Full-Time Transfers**

Note: The fall cohort consists of full-time, AA transfers from the fall semester and the previous summer who continue into the fall. Students are followed through the end of summer so that each year begins with fall and ends with summer semester. The number re-enrolled is the number of students from the original fall cohort that were enrolled in the fall, spring or summer semester of the year indicated. The percent graduated is cumulative. Retention includes the number who re-enrolled plus the graduates of previous years.



#### **Retention & Graduation Rates for Full-Time Transfers**

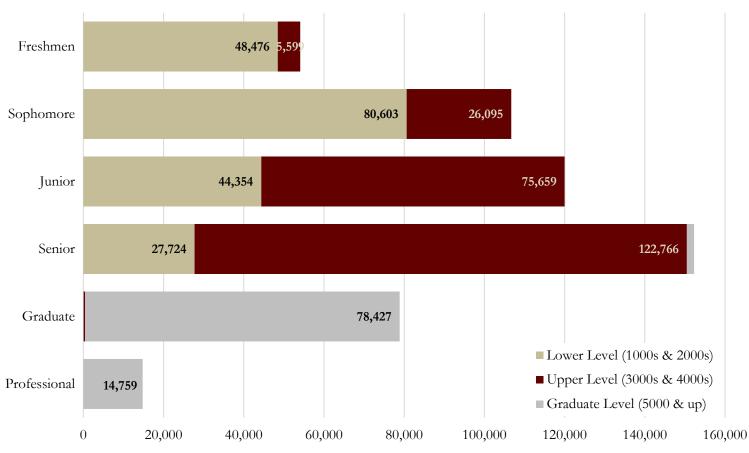
Note: The fall cohort consists of AA transfers from the fall semester and the previous summer who continue into the fall.

Florida State University – Office of Institutional Research – ir.fsu.edu

			Leve	el of Course					
								Thesis/	
<u>Class of Student</u>	<u>Headcount</u>	<u>1000</u>	<u>2000</u>	<u>3000</u>	<u>4000</u>	<u>5000</u>	<u>6000+</u>	Diss	<u>Total</u>
Freshman	3,837	20,088	28,388	5,104	495	0	0	0	54,075
Sophomore	7,759	24,232	56,371	22,016	4,079	3	0	0	106,701
Junior	9,043	11,452	32,902	52,496	23,163	129	0	0	120,142
Senior	12,100	6,856	20,868	557,564	65,202	1,758	30	0	152,278
Graduate – Masters	6,829	21	54	132	230	44,889	6,646	578	52,550
Graduate – Specialists	185	0	0	0	0	1,589	156	0	1,745
Graduate – Doctoral	2,878	4	0	0	3	8,851	6,638	9,080	24,576
Graduate – J.D.	497	21	0	0	0	1,820	4,945	6	6,792
Graduate – M.D.	481	0	0	0	0	0	7,988	0	7,988
Special – High School	81	91	161	129	3	3	0	0	387
Special – Post HS	471	1,363	2,101	992	682	0	19	0	5,170
Special – Post Bacc	358	46	141	162	188	1,418	160	0	2,115
Total	44,519	64,174	140,986	138,595	94,045	60,473	26,582	9,664	534,519

#### All Student Credit Hours Produced, Fundable and Non-Fundable

Source: Fall Preliminary Student Instruction File (SIFP)



### Fall 2022 Student Credit Hours Produced

Note: Professional students include those seeking Medical Doctorates and Juris Doctorates.

AD College of Applied Studies	Lower 045	Upper 6 045	<u>Grad I</u>	<u>Grad II</u>	<u>Total</u> 0.754
AP - College of Applied Studies Percent of University Student Credit Hours	945 <i>0.5%</i>	6,945 <i>3.0%</i>	1,209 <i>2.2%</i>	655 <i>2.0%</i>	9,754 <i>1.8%</i>
APCOMM - Professional Communication	945	848	231	<b>2.070</b> 0	2,024
APNRS - Nurse Anesthesia	0	0	360	655	1,015
APPSS - Public Safety and Security	Ő	6,097	618	0	6,715
				10.00	-
AS - College of Arts and Sciences Percent of University Student Credit Hours	134,973 <i>65.8%</i>	69,840 <i>30.0%</i>	5,439 <i>9.8%</i>	10,826 <i>32.7%</i>	221,078 <i>41.4%</i>
ASANT - Anthropology	1,845	1,041	153	<b>52.770</b> 6	3,045
ASARO - Aerospace Studies	92	159	0	0	251
ASBIO - Biological Sciences	13,383	7,072	214	974	21,643
ASCHM - Chemistry and Biochemistry	13,113	2,272	69	1,421	16,875
Classical Languages, Literature, & Civilization Subtotal:	3,083	3,793	210	102	7,188
ASCLS - Classics	2,679	3,769	155	81	6,684
ASCLSGK - Greek	56	6	43	15	120
ASCLSLT - Latin	348	18	12	6	384
ASCMS - Scientific Computing	105	244	57	154	605
ASCOP - Computer Science	5,634	10,820	1,969	639	19,062
ASENG - English	15,362	6,092	463	1,136	23,053
ASEOS - Earth, Ocean & Atmospheric Science	5,859	2,260	449	488	9,056
ASHIS - History	5,739	3,591	180	371	9,881
ASHPS - History & Philosophy of Science	0	144	0	0	144
ASHUM_INT - Humanities	5,054	1,785	6	15	6,860
ASMIL - Military Science	82	156	0	0	238
Modern Languages Subtotal:	11,686	3,373	345	284	15,688
ASMLL - Modern Languages, general	78	549	87	18	732
ASMLLARA - Arabic	258	54	0	0	312
ASMLLCHI - Chinese	464	207	6	0	677
ASMLLFRE - French	1,752	483	24	87	2,346
ASMLLGER - German	716	135	48	12	911
ASMLLHBR - Hebrew	88	0	0	0	88
ASMLLITL - Italian	1,458	609	36	0	2,103
ASMLLJPN - Japanese	656	310	6	0	972
ASMLLRUS - Russian	332	147	60	3	542
ASMLLSLA - Slavic	0	78	3	0	81
ASMLLSPN - Spanish	5,884	801	75	164	6,924
ASMOB_INT - Molecular Biophysics	0	39	9	150	198
ASMTH - Mathematics	19,980	1,909	227	939	23,055
ASPHI - Philosophy	6,381	1,398	120	322	8,221
ASPHY - Physics	8,260	808	48	1,115	10,231
ASPSY - Psychology	6,928	17,984	372	1,268	26,552
ASREL - Religion	2,974	3,400	92	328	6,794
ASTIC - Statistics	9,368	1,500	456	1,114	12,438
BU - College of Business	12,040	45,374	6,115	389	63,918
Percent of University Student Credit Hours	5.9%	19.5%	11.0%	1.2%	<i>12.0%</i>
BUACC - Accounting	5,403	3,456	1,563	51	10,473
BUBAISSC - Business Analytics, Info. Sys. & Supply Chain	2,976	4,365	1,290	27	8,658
BUFIN - Finance	0	9,815	918	83	10,816
BUMAN - Management	700	11,658	880	138	13,376
BUMRK – Rockwood School of Marketing	0	11,013	558	48	11,619
BURIR - Risk Mgmt/Ins, Real Estate & Legal Studies	2,961	5,067	906	42	8,976

CI - College of Communication and Information	<u>Lower</u> 7,220	<u>Upper</u> 12,642	<u>Grad I</u> 6,889	<u>Grad II</u> 481	<u>Total</u> 27,232
Percent of University Student Credit Hours	3.5%	5.4%	12.4%	1.5%	5.1%
CICOM – Communication	4,839	8,311	1,391	141	14,682
CICSI - Communication Disorders	1,094	1,715	2,137	91 240	5,037
CILIS – Information	1,287	2,616	3,361	249	7,513
<b>CR</b> - College of Criminology and Criminal Justice <i>Percent of University Student Credit Hours</i>	1,122 <i>0.5%</i>	9,076 <i>3.9%</i>	1,743 <i>3.1%</i>	385 <i>1.2%</i>	12,326 <i>2.3%</i>
ED - College of Education	4,600	8,410	6,866	5,629	25,505
Percent of University Student Credit Hours	2.2%	3.6%	12.3%	17.0%	4.8%
EDLPS - Educational Leadership & Policy Studies	1,422	304	723	1,509	3,958
EDPLS - Educational Psychology & Learning Systems	1,303	1,361	1,818	3,309	7,791
EDSPM - Sport Mgmt. Recreational Mgmt.& Physical Ed.	1,124	3,366	2,112	175	6,777
EDTED - Teacher Education	751	3,379	2,213	636	6,979
EG - College of Engineering	577	11,888	1,346	1,726	15,537
Percent of University Student Credit Hours	0.3%	5.1%	2.4%	5.2%	2.9%
EG - College of Engineering	0	0	0	83	83
EGCBE - Chemical and Biomedical Engineering	0	2,365	78	322	2,765
EGCEE - Civil and Environmental Engineering	278	2,741	258	309	3,586
EGECE - Electrical and Computer Engineering	273	2,223	195	427	3,118
EGIND - Industrial and Manufacturing Engineering	26	1,129	485	160	1,800
EGMCH - Mechanical Engineering	0	3,430	330	425	4,185
ET - College of Entrepreneurship	1,077	5,165	470	17	6,729
Percent of University Student Credit Hours	0.5%	2.2%	0.8%	0.1%	1.3%
ET - Jim Moran Entrepreneurship	744	3,836	407	14	5,001
ETRMP - Retail Entrepreneurship	333	1,329	63	3	1,728
VA - College of Fine Arts	8,574	7,280	2,060	567	18,481
Percent of University Student Credit Hours	4.2%	3.1%	<i>3.7%</i>	1.7%	3.5%
VAAED - Art Education	0	459	657	285	1,401
VAAHS - Art History	3,789	1,166	240	198	5,393
VAART - Art	1,552	1,890	252	0	3,694
VADAN - Dance	535	806	144	6	1,491
VAIND - Interior Design	384	974	149	3	1,510
VATHE - School of Theatre	2,314	1,985	618	75	4,992
HP - College of Hospitality	2,640	5,548	69	0	8,257
Percent of University Student Credit Hours	<i>1.3%</i>	2.4%	0.1%	0.0%	1.5%
			938	660	
HS - College of Health and Human Sciences Percent of University Student Credit Hours	4,518 <i>2.2%</i>	10,412 <i>4.5%</i>	938 1.7%	000 2.0%	16,528 <i>3.1%</i>
HSFCS - Human Development Family Sciences	2,628	<b>4.</b> <i>5</i> ,714	124	396	8,862
HSNES - Nutrition and Integrative Physiology	1,890	4,698	814	264	7,666
	-				-
LW - College of Law	0	0	3,990	6,746	10,736
Percent of University Student Credit Hours	0.0%	0.0%	7.2%	20.4%	2.0%
MD - College of Medicine (non-M.D.)	354	322	2,795	379	3,850
Percent of University Student Credit Hours	0.2%	0.1%	5.0%	1.1%	0.7%
MD - College of Medicine	0	47	108	0	155
MDHSI - Health Sciences Interdisciplinary	204	275	18	379	876
MDPHYAST - Physician Assistant	150	0	2,669	0	2,819
MP - College of Motion Picture Arts	1,171	625	856	0	2,652
Percent of University Student Credit Hours	0.6%	0.3%	1.5%	0.0%	0.5%
MU - College of Music	6,233	3,405	1,296	1,580	12,514
Percent of University Student Credit Hours	3.0%	1.5%	2.3%	4.8%	2.3%
NR - College of Nursing	0	4,960	449	1,072	6,481
Percent of University Student Credit Hours	0.0%	4,900 <i>2.1%</i>	0.8%	<i>3.2%</i>	<i>1.2%</i>
	5.0,0		5.070	2.2,0	

SW - College of Social Work Percent of University Student Credit Hours	<u>Lower</u> 13 0.0+%	<u>Upper</u> 1,887 <i>0.8%</i>	<u>Grad I</u> 7,536 <i>13.5%</i>	<u>Grad II</u> 171 <i>0.5%</i>	<u>Total</u> 9,607 <i>1.8%</i>
SS - College of Social Sciences and Public Policy	18,760	28,831	5,580	1,802	54,973
Percent of University Student Credit Hours	9.1%	<i>12.4%</i>	10.0%	5.4%	10.3%
SSAFA_INT - African American Studies	90	180	0	0	270
SSECO - Economics	7,890	4,872	278	403	13,443
SSGEO - Geography	2,793	1,897	267	214	5,171
SSHPR - Health Policy Research	0	3,402	447	0	3,849
SSIAF_INT - International Affairs	491	663	209	1	1,364
SSISS_INT - Interdisciplinary Social Science	38	671	121	0	830
SSPAD - School of Public Administration & Policy	0	6,080	2,800	340	9,220
SSPOS - Political Science	3,939	5,434	597	282	10,252
SSSOC - Sociology	3,249	5,035	78	434	8,796
SSURP - Urban & Regional Planning	270	597	783	128	1,778
RG – Registrar's Office	343	30	0	0	373
Percent of University Student Credit Hours	0.2%	0.0%	0.0%	0.0%	0.1%
UNIVERSITY TOTALS	205,160	232,640	55,646	33,085	526,531
MD - College of Medicine (M.D. Instruction)				<u>Grad III</u> 7,988	<u>Total</u> 534,519

### Total Student Credit Hours by Department, Fall 2022

#### Arts & Sciences 0 25,000 50,000 75,000 100,000 125,000 225,000 150,000 175,000 200,000 Business Social Sciences Comm. & Information Education Fine Arts Human Sciences Engineering Music Criminology Medicine Law Applied Studies Social Work Lower Hospitality ■ Upper Entrepreneurship ■ Graduate Nursing Motion Picture Arts 0 10,000 20,000 30,000 40,000 50,000 60,000

#### Total Student Credit Hours, Fall 2022

Online Resource: The student credit hour and FTE reports can be accessed online at http://ir.fsu.edu/sch.aspx

Source: Fall Final Student Instruction File, All Campus

#### **Total Student Credit Hours**

#### Headcount Enrollments

2017-18	Summer	Fall	Spring	Total	Annual FTE	2017-18	Summer	Fall	Spring
Lower	56,987	204,932	183,741	445,660	14,855.3	Lower	4,962	12,563	10,073
Upper	67,297	227,670	231,435	526,402	17,546.7	Upper	12,921	20,155	21,300
Grad I	20,339	35,743	34,657	90,739	3,780.8	Graduate	5,323	7,849	7,548
Grad II	<u>16,494</u>	<u>33,845</u>	<u>32,716</u>	83,055	3,460.6	Unclassified	1,072	1,233	1,126
Total	<u>161,117</u>	502,190	482,549	1,145,856	39,643.5	Total	24,278	41,800	40,047
Grad III	4,999	7,645	8,712	21,356	470*	Total	24,270	41,000	+0,0+1
07444 111	1,777	/,015	0,772	21,550	170				
2018-19	Summer	Fall	Spring	Total	Annual FTE	2018-19	Summer	Fall	Spring
Lower	56,390	203,709	178,478	438,577	14,619.2	Lower	5,043	12,057	9,500
Upper	69,825	226,289	232,852	528,966	17,632.2	Upper	13,156	20,259	21,663
Grad I	21,399	37,784	36,946	96,129	4,005.4	Graduate	5,342	8,032	7,883
Grad II	<u>16,575</u>	<u>33,961</u>	<u>33,177</u>	83,713	3,488.0	Unclassified	1,040	1,236	1,138
Total	164,189	501,743	481,453	1,147,385	39,744.9	Total	24,530	41,584	40,134
Grad III	4,905	8,245	8,500	21,650	476*				
2019-20	Summer	Fall	Spring	Total	Annual FTE	2019-20	Summer	Fall	Spring
Lower	61,950	211,878	186,675	460,503	15,350.1	Lower	5,356	12,399	9,883
Upper	67,733	227,191	232,486	527,410	17,580.3	Upper	13,112	20,510	21,829
Grad I	24,000	42,415	41,530	107,945	4,497.7	Graduate	5,492	8,705	8,450
Grad II	17,076	34,895	33,801	85,772	3,573.8	Unclassified	967	1,165	1,050
Total	170,759	516,379	494,492	1,181,630	41,002.0	Total	25,287	42,779	41,212
Grad III	4,957	8,003	8,628	21,588	480*				,
2020-21	Summer	Fall	Spring	Total	Annual FTE	2020-21	Summer	Fall	Spring
	Summer 69,372		<b>Spring</b> 172,888						<b>Spring</b> 8,896
Lower	69,372	199,774	172,888	442,034	14,734.5	Lower	5,789	11,497	8,896
	69,372 72,485	199,774 229,157	172,888 233,853	442,034 535,495	14,734.5 17,849.8			11,497 20,966	8,896 22,488
Lower Upper	69,372	199,774 229,157 54,881	172,888 233,853 53,599	442,034	14,734.5	Lower Upper Graduate	5,789 14,171	11,497	8,896
Lower Upper Grad I	69,372 72,485 24,991	199,774 229,157	172,888 233,853	442,034 535,495 133,471	14,734.5 17,849.8 5,561.3	Lower Upper	5,789 14,171 6,188	11,497 20,966 10,590	8,896 22,488 10,271 <u>873</u>
Lower Upper Grad I Grad II	69,372 72,485 24,991 <u>17,868</u>	199,774 229,157 54,881 <u>34,512</u>	172,888 233,853 53,599 <u>33,346</u>	442,034 535,495 133,471 <u>85,726</u>	14,734.5 17,849.8 5,561.3 <u>3,571.9</u>	Lower Upper Graduate Unclassified	5,789 14,171 6,188 <u>678</u>	11,497 20,966 10,590 <u>825</u>	8,896 22,488 10,271
Lower Upper Grad I Grad II <b>Total</b>	69,372 72,485 24,991 <u>17,868</u> <b>184,716</b>	199,774 229,157 54,881 <u>34,512</u> <b>518,324</b> <i>8,041</i>	172,888 233,853 53,599 <u>33,346</u> <b>493,686</b> <i>8,513</i>	442,034 535,495 133,471 <u>85,726</u> <b>1,196,726</b> <i>21,806</i>	14,734.5 17,849.8 5,561.3 <u>3,571.9</u> <b>41,717.5</b> <i>489*</i>	Lower Upper Graduate Unclassified	5,789 14,171 6,188 <u>678</u> <b>26,826</b>	11,497 20,966 10,590 <u>825</u> <b>43,878</b>	8,896 22,488 10,271 <u>873</u> <b>42,528</b>
Lower Upper Grad I Grad II <b>Total</b> <i>Grad III</i>	69,372 72,485 24,991 <u>17,868</u> <b>184,716</b> <i>5,252</i> <b>Summer</b>	199,774 229,157 54,881 <u>34,512</u> <b>518,324</b> <i>8,041</i> <b>Fall</b>	172,888 233,853 53,599 <u>33,346</u> <b>493,686</b> <i>8,513</i> <b>Spring</b>	442,034 535,495 133,471 <u>85,726</u> <b>1,196,726</b> <i>21,806</i> <b>Total</b>	14,734.5 17,849.8 5,561.3 <u>3,571.9</u> <b>41,717.5</b> <i>489*</i> <b>Annual FTE</b>	Lower Upper Graduate Unclassified <b>Total</b> 2021-22	5,789 14,171 6,188 <u>678</u> <b>26,826</b> Summer	11,497 20,966 10,590 <u>825</u> <b>43,878</b> Fall	8,896 22,488 10,271 <u>873</u> <b>42,528</b> Spring
Lower Upper Grad I Grad II <b>Total</b> <i>Grad III</i> <b>2021-22</b> Lower	69,372 72,485 24,991 <u>17,868</u> <b>184,716</b> <i>5,252</i> <b>Summer</b> 65,120	199,774 229,157 54,881 <u>34,512</u> <b>518,324</b> <i>8,041</i> <b>Fall</b> 209,347	172,888 233,853 53,599 <u>33,346</u> <b>493,686</b> <i>8,513</i> <b>Spring</b> 189,015	442,034 535,495 133,471 <u>85,726</u> <b>1,196,726</b> <i>21,806</i>	14,734.5 17,849.8 5,561.3 <u>3,571.9</u> <b>41,717.5</b> <i>489*</i> <b>Annual FTE</b> 15,449.4	Lower Upper Graduate Unclassified <b>Total</b> 2021-22 Lower	5,789 14,171 6,188 <u>678</u> <b>26,826</b> Summer 5,635	11,497 20,966 10,590 <u>825</u> <b>43,878</b> Fall 12,073	8,896 22,488 10,271 <u>873</u> <b>42,528</b> Spring 9,701
Lower Upper Grad I Grad II <b>Total</b> <i>Grad III</i> <b>2021-22</b>	69,372 72,485 24,991 <u>17,868</u> <b>184,716</b> <i>5,252</i> <b>Summer</b> 65,120 67,639	199,774 229,157 54,881 <u>34,512</u> <b>518,324</b> <i>8,041</i> <b>Fall</b> 209,347 230,539	172,888 233,853 53,599 <u>33,346</u> <b>493,686</b> <i>8,513</i> <b>Spring</b> 189,015 235,484	442,034 535,495 133,471 <u>85,726</u> <b>1,196,726</b> <i>21,806</i> <b>Total</b> 463,482 533,662	14,734.5 17,849.8 5,561.3 <u>3,571.9</u> <b>41,717.5</b> <i>489*</i> <b>Annual FTE</b> 15,449.4 17,788.7	Lower Upper Graduate Unclassified <b>Total</b> 2021-22	5,789 14,171 6,188 <u>678</u> <b>26,826</b> Summer 5,635 13,930	11,497 20,966 10,590 <u>825</u> <b>43,878</b> Fall 12,073 21,352	8,896 22,488 10,271 <u>873</u> <b>42,528</b> Spring
Lower Upper Grad I Grad II <b>Total</b> <i>Grad III</i> <b>2021-22</b> Lower Upper Grad I	69,372 72,485 24,991 <u>17,868</u> <b>184,716</b> <i>5,252</i> <b>Summer</b> 65,120 67,639 35,899	199,774 229,157 54,881 <u>34,512</u> <b>518,324</b> <i>8,041</i> <b>Fall</b> 209,347 230,539 59,087	172,888 233,853 53,599 <u>33,346</u> <b>493,686</b> <i>8,513</i> <b>Spring</b> 189,015 235,484 55,926	442,034 535,495 133,471 <u>85,726</u> <b>1,196,726</b> <i>21,806</i> <b>Total</b> 463,482 533,662 150,912	14,734.5 17,849.8 5,561.3 <u>3,571.9</u> <b>41,717.5</b> <i>489*</i> <b>Annual FTE</b> 15,449.4 17,788.7 6,288.0	Lower Upper Graduate Unclassified <b>Total</b> <b>2021-22</b> Lower Upper Graduate	5,789 14,171 6,188 <u>678</u> <b>26,826</b> <b>Summer</b> 5,635 13,930 7,734	11,497 20,966 10,590 <u>825</u> 43,878 Fall 12,073 21,352 11,129	8,896 22,488 10,271 <u>873</u> 42,528 Spring 9,701 22,653 10,700
Lower Upper Grad I Grad II <b>Total</b> <i>Grad III</i> <b>2021-22</b> Lower Upper	69,372 72,485 24,991 <u>17,868</u> <b>184,716</b> <i>5,252</i> <b>Summer</b> 65,120 67,639 35,899 <u>17,377</u>	199,774 229,157 54,881 <u>34,512</u> <b>518,324</b> <i>8,041</i> <b>Fall</b> 209,347 230,539 59,087 <u>32,982</u>	172,888 233,853 53,599 <u>33,346</u> <b>493,686</b> <i>8,513</i> <b>Spring</b> 189,015 235,484 55,926 <u>33,099</u>	442,034 535,495 133,471 <u>85,726</u> <b>1,196,726</b> <i>21,806</i> <b>Total</b> 463,482 533,662 150,912 <u>83,458</u>	14,734.5 17,849.8 5,561.3 <u>3,571.9</u> <b>41,717.5</b> <i>489*</i> <b>Annual FTE</b> 15,449.4 17,788.7	Lower Upper Graduate Unclassified <b>Total</b> <b>2021-22</b> Lower Upper Graduate Unclassified	5,789 14,171 6,188 <u>678</u> <b>26,826</b> <b>Summer</b> 5,635 13,930 7,734 740	11,497 20,966 10,590 <u>825</u> 43,878 Fall 12,073 21,352 11,129 <u>866</u>	8,896 22,488 10,271 <u>873</u> 42,528 Spring 9,701 22,653 10,700 <u>828</u>
Lower Upper Grad I Grad II <b>Total</b> <i>Grad III</i> <b>2021-22</b> Lower Upper Grad I Grad II	69,372 72,485 24,991 <u>17,868</u> <b>184,716</b> <i>5,252</i> <b>Summer</b> 65,120 67,639 35,899	199,774 229,157 54,881 <u>34,512</u> <b>518,324</b> <i>8,041</i> <b>Fall</b> 209,347 230,539 59,087	172,888 233,853 53,599 <u>33,346</u> <b>493,686</b> <i>8,513</i> <b>Spring</b> 189,015 235,484 55,926	442,034 535,495 133,471 <u>85,726</u> <b>1,196,726</b> <i>21,806</i> <b>Total</b> 463,482 533,662 150,912	14,734.5 $17,849.8$ $5,561.3$ $3,571.9$ $41,717.5$ $489*$ Annual FTE $15,449.4$ $17,788.7$ $6,288.0$ $3,477.4$	Lower Upper Graduate Unclassified <b>Total</b> <b>2021-22</b> Lower Upper Graduate	5,789 14,171 6,188 <u>678</u> <b>26,826</b> <b>Summer</b> 5,635 13,930 7,734	11,497 20,966 10,590 <u>825</u> 43,878 Fall 12,073 21,352 11,129	8,896 22,488 10,271 <u>873</u> 42,528 Spring 9,701 22,653 10,700
Lower Upper Grad I Grad II <b>Total</b> <i>Grad III</i> <b>2021-22</b> Lower Upper Grad I Grad II <b>Total</b> <i>Grad III</i>	69,372 72,485 24,991 <u>17,868</u> <b>184,716</b> <i>5,252</i> <b>Summer</b> 65,120 67,639 35,899 <u>17,377</u> <b>186,035</b> <i>5,100</i>	199,774 229,157 54,881 <u>34,512</u> <b>518,324</b> <i>8,041</i> <b>Fall</b> 209,347 230,539 59,087 <u>32,982</u> <b>531,955</b> <i>7,984</i>	172,888 233,853 53,599 <u>33,346</u> <b>493,686</b> <i>8,513</i> <b>Spring</b> 189,015 235,484 55,926 <u>33,099</u> <b>513,524</b> <i>8,597</i>	442,034 535,495 133,471 <u>85,726</u> 1,196,726 21,806 Total 463,482 533,662 150,912 <u>83,458</u> 1,231,514 21,681	14,734.5 $17,849.8$ $5,561.3$ $3,571.9$ $41,717.5$ $489*$ Annual FTE $15,449.4$ $17,788.7$ $6,288.0$ $3,477.4$ $43,003.5$ $486*$	Lower Upper Graduate Unclassified <b>Total</b> <b>2021-22</b> Lower Upper Graduate Unclassified <b>Total</b>	5,789 14,171 6,188 <b>678</b> <b>26,826</b> <b>Summer</b> 5,635 13,930 7,734 <u>740</u> <b>28,039</b>	11,497 20,966 10,590 <u>825</u> <b>43,878</b> <b>Fall</b> 12,073 21,352 11,129 <u>866</u> <b>45,420</b>	8,896 22,488 10,271 <u>873</u> 42,528 Spring 9,701 22,653 10,700 <u>828</u> 43,882
Lower Upper Grad I Grad II <b>Total</b> <i>Grad III</i> <b>2021-22</b> Lower Upper Grad I Grad II <b>Total</b> <i>Grad III</i> <b>Total</b> <i>Grad III</i>	69,372 72,485 24,991 <u>17,868</u> <b>184,716</b> <i>5,252</i> <b>Summer</b> 65,120 67,639 35,899 <u>17,377</u> <b>186,035</b> <i>5,100</i> <b>Summer</b>	199,774 229,157 54,881 <u>34,512</u> <b>518,324</b> <i>8,041</i> <b>Fall</b> 209,347 230,539 59,087 <u>32,982</u> <b>531,955</b> <i>7,984</i> <b>Fall</b>	172,888 233,853 53,599 <u>33,346</u> <b>493,686</b> <i>8,513</i> <b>Spring</b> 189,015 235,484 55,926 <u>33,099</u> <b>513,524</b> <i>8,597</i> <b>Spring</b>	442,034 535,495 133,471 <u>85,726</u> 1,196,726 21,806 Total 463,482 533,662 150,912 <u>83,458</u> 1,231,514 21,681 Total	14,734.5 17,849.8 5,561.3 <u>3,571.9</u> <b>41,717.5</b> <i>489*</i> <b>Annual FTE</b> 15,449.4 17,788.7 6,288.0 <u>3,477.4</u> <b>43,003.5</b> <i>486*</i> <b>Annual FTE</b>	Lower Upper Graduate Unclassified <b>Total</b> <b>2021-22</b> Lower Upper Graduate Unclassified <b>Total</b> <b>2022-23</b>	5,789 14,171 6,188 <u>678</u> <b>26,826</b> <b>Summer</b> 5,635 13,930 7,734 <u>740</u> <b>28,039</b>	11,497 20,966 10,590 <u>825</u> 43,878 Fall 12,073 21,352 11,129 <u>866</u> 45,420 Fall	8,896 22,488 10,271 <u>873</u> 42,528 Spring 9,701 22,653 10,700 <u>828</u> 43,882 Spring
Lower Upper Grad I Grad II <b>Total</b> <i>Grad III</i> <b>2021-22</b> Lower Upper Grad I Grad II <b>Total</b> <i>Grad III</i> <b>Total</b> <i>Grad III</i> <b>2022-23</b> Lower	69,372 72,485 24,991 <u>17,868</u> <b>184,716</b> <i>5,252</i> <b>Summer</b> 65,120 67,639 35,899 <u>17,377</u> <b>186,035</b> <i>5,100</i> <b>Summer</b> 58,224	199,774 229,157 54,881 <u>34,512</u> <b>518,324</b> <i>8,041</i> <b>Fall</b> 209,347 230,539 59,087 <u>32,982</u> <b>531,955</b> <i>7,984</i> <b>Fall</b> 205,160	172,888 233,853 53,599 <u>33,346</u> <b>493,686</b> <i>8,513</i> <b>Spring</b> 189,015 235,484 55,926 <u>33,099</u> <b>513,524</b> <i>8,597</i> <b>Spring</b> 180,852	442,034 535,495 133,471 <u>85,726</u> <b>1,196,726</b> <i>21,806</i> <b>Total</b> 463,482 533,662 150,912 <u>83,458</u> <b>1,231,514</b> <i>21,681</i> <b>Total</b> 444,236	14,734.5 17,849.8 5,561.3 <u>3,571.9</u> <b>41,717.5</b> <i>489*</i> <b>Annual FTE</b> 15,449.4 17,788.7 6,288.0 <u>3,477.4</u> <b>43,003.5</b> <i>486*</i> <b>Annual FTE</b> 14,807.9	Lower Upper Graduate Unclassified <b>Total</b> 2021-22 Lower Upper Graduate Unclassified <b>Total</b> 2022-23 Lower	5,789 14,171 6,188 <u>678</u> <b>26,826</b> <b>Summer</b> 5,635 13,930 7,734 <u>740</u> <b>28,039</b> <b>Summer</b> 5,109	11,497 20,966 10,590 <u>825</u> <b>43,878</b> Fall 12,073 21,352 11,129 <u>866</u> <b>45,420</b> Fall 11,596	8,896 22,488 10,271 <u>873</u> 42,528 Spring 9,701 22,653 10,700 <u>828</u> 43,882 Spring 8,757
Lower Upper Grad I Grad II <b>Total</b> Grad III <b>2021-22</b> Lower Upper Grad I Grad II <b>Total</b> Grad III <b>2022-23</b> Lower Upper	69,372 72,485 24,991 <u>17,868</u> <b>184,716</b> <i>5,252</i> <b>Summer</b> 65,120 67,639 35,899 <u>17,377</u> <b>186,035</b> <i>5,100</i> <b>Summer</b> 58,224 66,463	199,774 229,157 54,881 <u>34,512</u> <b>518,324</b> <i>8,041</i> <b>Fall</b> 209,347 230,539 59,087 <u>32,982</u> <b>531,955</b> <i>7,984</i> <b>Fall</b> 205,160 232,640	172,888 233,853 53,599 <u>33,346</u> <b>493,686</b> <i>8,513</i> <b>Spring</b> 189,015 235,484 55,926 <u>33,099</u> <b>513,524</b> <i>8,597</i> <b>Spring</b> 180,852 239,161	442,034 535,495 133,471 <u>85,726</u> <b>1,196,726</b> <i>21,806</i> <b>Total</b> 463,482 533,662 150,912 <u>83,458</u> <b>1,231,514</b> <i>21,681</i> <b>Total</b> 444,236 538,264	14,734.5 $17,849.8$ $5,561.3$ $3,571.9$ $41,717.5$ $489*$ Annual FTE $15,449.4$ $17,788.7$ $6,288.0$ $3,477.4$ $43,003.5$ $486*$ Annual FTE $14,807.9$ $17,942.1$	Lower Upper Graduate Unclassified <b>Total</b> <b>2021-22</b> Lower Upper Graduate Unclassified <b>Total</b> <b>2022-23</b> Lower Upper	5,789 14,171 6,188 <u>678</u> <b>26,826</b> <b>Summer</b> 5,635 13,930 7,734 <u>740</u> <b>28,039</b> <b>Summer</b> 5,109 13,104	$\begin{array}{r} 11,497\\ 20,966\\ 10,590\\ \underline{825}\\ \textbf{43,878}\\ \hline \textbf{Fall}\\ 12,073\\ 21,352\\ 11,129\\ \underline{866}\\ \textbf{45,420}\\ \hline \textbf{Fall}\\ 11,596\\ 21,143\\ \end{array}$	8,896 22,488 10,271 <u>873</u> 42,528 Spring 9,701 22,653 10,700 <u>828</u> 43,882 Spring 8,757 22,880
Lower Upper Grad I Grad II <b>Total</b> <i>Grad III</i> <b>2021-22</b> Lower Upper Grad I Grad II <b>Total</b> <i>Grad III</i> <b>2022-23</b> Lower Upper Grad I	69,372 72,485 24,991 <u>17,868</u> <b>184,716</b> <i>5,252</i> <b>Summer</b> 65,120 67,639 35,899 <u>17,377</u> <b>186,035</b> <i>5,100</i> <b>Summer</b> 58,224 66,463 33,792	199,774 229,157 54,881 <u>34,512</u> <b>518,324</b> <i>8,041</i> <b>Fall</b> 209,347 230,539 59,087 <u>32,982</u> <b>531,955</b> <i>7,984</i> <b>Fall</b> 205,160 232,640 55,646	172,888 233,853 53,599 <u>33,346</u> <b>493,686</b> <i>8,513</i> <b>Spring</b> 189,015 235,484 55,926 <u>33,099</u> <b>513,524</b> <i>8,597</i> <b>Spring</b> 180,852 239,161 52,578	442,034 535,495 133,471 <u>85,726</u> 1,196,726 21,806 Total 463,482 533,662 150,912 <u>83,458</u> 1,231,514 21,681 Total 444,236 538,264 142,016	$14,734.5$ $17,849.8$ $5,561.3$ $\underline{3,571.9}$ $41,717.5$ $489*$ Annual FTE $15,449.4$ $17,788.7$ $6,288.0$ $\underline{3,477.4}$ $43,003.5$ $486*$ Annual FTE $14,807.9$ $17,942.1$ $5,917.3$	Lower Upper Graduate Unclassified <b>Total</b> 2021-22 Lower Upper Graduate Unclassified <b>Total</b> 2022-23 Lower Upper Graduate	$5,789$ $14,171$ $6,188$ $\underline{678}$ <b>26,826 Summer</b> $5,635$ $13,930$ $7,734$ $\underline{740}$ <b>28,039 Summer</b> $5,109$ $13,104$ $7,762$	11,497 20,966 10,590 <u>825</u> <b>43,878</b> <b>Fall</b> 12,073 21,352 11,129 <u>866</u> <b>45,420</b> <b>Fall</b> 11,596 21,143 10,870	8,896 22,488 10,271 <u>873</u> 42,528 Spring 9,701 22,653 10,700 <u>828</u> 43,882 Spring 8,757 22,880 10,164
Lower Upper Grad I Grad II <b>Total</b> <i>Grad III</i> <b>2021-22</b> Lower Upper Grad I Grad II <b>Total</b> <i>Grad III</i> <b>2022-23</b> Lower Upper Grad I Grad I Grad II	69,372 72,485 24,991 <u>17,868</u> <b>184,716</b> <i>5,252</i> <b>Summer</b> 65,120 67,639 35,899 <u>17,377</u> <b>186,035</b> <i>5,100</i> <b>Summer</b> 58,224 66,463 33,792 <u>18,077</u>	199,774 229,157 54,881 <u>34,512</u> <b>518,324</b> <i>8,041</i> <b>Fall</b> 209,347 230,539 59,087 <u>32,982</u> <b>531,955</b> <i>7,984</i> <b>Fall</b> 205,160 232,640 55,646 <u>33,085</u>	172,888 233,853 53,599 <u>33,346</u> <b>493,686</b> <i>8,513</i> <b>Spring</b> 189,015 235,484 55,926 <u>33,099</u> <b>513,524</b> <i>8,597</i> <b>Spring</b> 180,852 239,161 52,578 <u>31,991</u>	442,034 535,495 133,471 <u>85,726</u> 1,196,726 21,806 Total 463,482 533,662 150,912 <u>83,458</u> 1,231,514 21,681 Total 444,236 538,264 142,016 <u>83,153</u>	$\begin{array}{r} 14,734.5\\ 17,849.8\\ 5,561.3\\ \underline{3,571.9}\\ \textbf{41,717.5}\\ 489*\\ \hline \textbf{Annual FTE}\\ 15,449.4\\ 17,788.7\\ 6,288.0\\ \underline{3,477.4}\\ \textbf{43,003.5}\\ 486*\\ \hline \textbf{Annual FTE}\\ 14,807.9\\ 17,942.1\\ 5,917.3\\ \underline{3,464.7}\\ \end{array}$	Lower Upper Graduate Unclassified <b>Total</b> 2021-22 Lower Upper Graduate Unclassified <b>Total</b> 2022-23 Lower Upper Graduate Unclassified	5,789 14,171 6,188 <u>678</u> <b>26,826</b> <b>Summer</b> 5,635 13,930 7,734 <u>740</u> <b>28,039</b> <b>Summer</b> 5,109 13,104 7,762 <u>666</u>	$\begin{array}{r} 11,497\\ 20,966\\ 10,590\\ \underline{825}\\ \textbf{43,878}\\ \hline \textbf{Fall}\\ 12,073\\ 21,352\\ 11,129\\ \underline{866}\\ \textbf{45,420}\\ \hline \textbf{Fall}\\ 11,596\\ 21,143\\ 10,870\\ \underline{910}\\ \end{array}$	8,896 22,488 10,271 <u>873</u> 42,528 Spring 9,701 22,653 10,700 <u>828</u> 43,882 Spring 8,757 22,880 10,164 <u>916</u>
Lower Upper Grad I Grad II <b>Total</b> <i>Grad III</i> <b>2021-22</b> Lower Upper Grad I Grad II <b>Total</b> <i>Grad III</i> <b>2022-23</b> Lower Upper Grad I	69,372 72,485 24,991 <u>17,868</u> <b>184,716</b> <i>5,252</i> <b>Summer</b> 65,120 67,639 35,899 <u>17,377</u> <b>186,035</b> <i>5,100</i> <b>Summer</b> 58,224 66,463 33,792	199,774 229,157 54,881 <u>34,512</u> <b>518,324</b> <i>8,041</i> <b>Fall</b> 209,347 230,539 59,087 <u>32,982</u> <b>531,955</b> <i>7,984</i> <b>Fall</b> 205,160 232,640 55,646	172,888 233,853 53,599 <u>33,346</u> <b>493,686</b> <i>8,513</i> <b>Spring</b> 189,015 235,484 55,926 <u>33,099</u> <b>513,524</b> <i>8,597</i> <b>Spring</b> 180,852 239,161 52,578	442,034 535,495 133,471 <u>85,726</u> 1,196,726 21,806 Total 463,482 533,662 150,912 <u>83,458</u> 1,231,514 21,681 Total 444,236 538,264 142,016	$14,734.5$ $17,849.8$ $5,561.3$ $\underline{3,571.9}$ $41,717.5$ $489*$ Annual FTE $15,449.4$ $17,788.7$ $6,288.0$ $\underline{3,477.4}$ $43,003.5$ $486*$ Annual FTE $14,807.9$ $17,942.1$ $5,917.3$	Lower Upper Graduate Unclassified <b>Total</b> 2021-22 Lower Upper Graduate Unclassified <b>Total</b> 2022-23 Lower Upper Graduate	$5,789$ $14,171$ $6,188$ $\underline{678}$ <b>26,826 Summer</b> $5,635$ $13,930$ $7,734$ $\underline{740}$ <b>28,039 Summer</b> $5,109$ $13,104$ $7,762$	11,497 20,966 10,590 <u>825</u> <b>43,878</b> <b>Fall</b> 12,073 21,352 11,129 <u>866</u> <b>45,420</b> <b>Fall</b> 11,596 21,143 10,870	8,896 22,488 10,271 <u>873</u> 42,528 Spring 9,701 22,653 10,700 <u>828</u> 43,882 Spring 8,757 22,880 10,164

\* Grad III (Medical) Annual FTE is the fall Medical Doctorate headcount.

Note: The annual full-time equivalency (Annual FTE), which is based on the national standard, is calculated by dividing the total annual undergraduate hours by 30 and the total annual graduate hours by 24.

Source: Final Student Instruction Files (SIF)

2016-172017-182018-192019-202020-212021-22College of Applied Studies365.6441.0551.4667.3824.2776.4Lower2.015.750.085.2129.780.1Upper256.5321.2398.2452.4527.4489.1Graduate107.1104.1103.2129.6167.1207.2Nursing (AP)86.586.388.892.5102.8431.0Graduate86.586.388.892.5102.8157.4Public Safety128.5176.4241.6344.2476.9502.3Upper120.5168.4234.1313.6419.4426.1Graduate8.07.530.657.576.2Graduate8.08.07.530.657.576.2Communication (AP)86.3114.8152.5147.0175.3151.5							ZUZI-ZZ
Lower2.015.750.085.2129.780.1Upper256.5321.2398.2452.4527.4489.1Graduate107.1104.1103.2129.6167.1207.2Nursing (AP)86.586.388.892.5102.8431.0Graduate86.586.388.892.5102.8157.4Public Safety128.5176.4241.6344.2476.9502.3Upper120.5168.4234.1313.6419.4426.1Graduate8.08.07.530.657.576.2				5514	667 3	824.2	
Upper Graduate256.5321.2398.2452.4527.4489.1Graduate107.1104.1103.2129.6167.1207.2Nursing (AP)86.586.388.892.5102.8431.0Graduate86.586.388.892.5102.8157.4Public Safety128.5176.4241.6344.2476.9502.3Upper120.5168.4234.1313.6419.4426.1Graduate8.08.07.530.657.576.2							
Graduate107.1104.1103.2129.6167.1207.2Nursing (AP)86.586.388.892.5102.8431.0Graduate86.586.388.892.5102.8157.4Public Safety128.5176.4241.6344.2476.9502.3Upper120.5168.4234.1313.6419.4426.1Graduate8.08.07.530.657.576.2	pper						
Graduate86.586.388.892.5102.8157.4Public Safety128.5176.4241.6344.2476.9502.3Upper120.5168.4234.1313.6419.4426.1Graduate8.08.07.530.657.576.2	raduate						
Public Safety128.5176.4241.6344.2476.9502.3Upper120.5168.4234.1313.6419.4426.1Graduate8.07.530.657.576.2							
Upper120.5168.4234.1313.6419.4426.1Graduate8.07.530.657.576.2							
Graduate 8.0 8.0 7.5 30.6 57.5 76.2	•						
Graduate 8.0 <sup>8.0</sup> 7.5	pper	120.5					
Communication (AP) 86.3 114.8 152.5 147.0 175.3 151.5	raduate	8.0	8.0	7.5	0010	0110	10.2
	munication (AP)	86.3	114.8	152.5	147.0	175.3	151.5
Lower 2.0 15.7 45.7 64.1 96.7 80.1							
Upper 76.3 90.3 99.9 76.6 71.8 63.0							
Graduate         8.0         8.8         6.8         6.4         6.9         8.4           Recreation & Leisure Studies*         64.3         63.5         68.6         83.5         69.2							8.4
Recreation & Leisure Studies*64.363.568.683.569.2Lower0.00.04.321.133.0							
Lower $0.0$ $0.0$ $4.5$ $21.1$ $53.0$ Upper $59.7$ $62.5$ $64.2$ $62.3$ $36.2$							
Graduate 4.6 1.0 0.0 0.1 0.0							
*Recreation & Leisure Studies moved to College of Hospitality in 2020-21	ecreation & Leisure Studies moved to College of Hospitality in 2020-21.						
College of Arts and Sciences17,122.317,143.216,828.617,353.016,865.817,101.3	of Arts and Sciences	17,122.3	17,143.2	16,828.6	17,353.0	16,865.8	17,101.3
Lower 10,174.1 9,810.9 9,509.4 10,108.2 9,593.4 10,060.6		10,174.1	9,810.9	9,509.4	10,108.2	9,593.4	10,060.6
Upper 5,399.3 5,403.5 5,417.2 5,335.6 5,498.9 5,335.1	pper	5,399.3	5,403.5	5,417.2	5,335.6	5,498.9	5,335.1
Graduate 1,945.3 1,928.8 1,902.0 1,909.2 1,773.5 1,705.5	raduate						
Arts & Sciences, Interdisciplinary         348.7         43.5         0.0         0.0         0.0         0.0	& Sciences, Interdisciplinary						
Lower 313.6 43.5 0.0 0.0 0.0 0.0							
Upper 35.1 0.0 0.0 0.0 0.0 0.0							
Anthropology         239.3         254.1         281.4         277.7         271.5         258.3							
Lower 152.1 156.2 176.4 188.7 182.8 160.0							
Upper 78.1 79.6 84.8 69.7 72.9 81.3							
Graduate9.118.320.319.315.816.9Biological Science1,638.21,607.51,568.51,610.21,683.81,622.3							
Biological Science1,638.21,607.51,568.51,610.21,683.81,622.3Lower934.2919.7895.8912.6913.2881.5	6						
Lower $554.2$ $515.7$ $655.6$ $512.6$ $515.2$ $601.5$ Upper $551.3$ $540.6$ $510.9$ $529.4$ $616.9$ $594.9$							
Graduate 152.7 147.2 161.8 168.1 153.7 145.9	* *						
Chemistry and Biochemistry 1,354.6 1,393.2 1,368.1 1,361.9 1,370.2 1,428.0							
Lower 952.4 955.8 913.1 945.3 988.3 1,045.0							
Upper 195.4 226.3 237.1 196.6 200.5 195.0	pper	195.4	226.3	237.1	196.6	200.5	195.0
Graduate 206.8 211.1 217.9 220.0 181.4 188.0	raduate	206.8	211.1	217.9	220.0	181.4	188.0
Classics Sub         588.4         618.2         592.1         640.8         508.9         550.1							
Lower 252.7 239.6 246.2 304.2 222.7 260.9							
Upper 284.2 328.5 301.5 295.0 255.0 262.9							
Graduate 51.2 50.1 44.5 41.7 31.2 26.3							
Classics545.8575.4556.5604.4467.0514.1Lower221.9207.5222.9276.7190.3232.7							
Lower221.9207.5222.9276.7190.3232.7Upper282.5326.7298.3292.9253.2259.4							
Graduate $41.4$ $41.2$ $35.4$ $24.5$ $252.7$ $253.2$ $257.4$	11						
Greek 7.8 8.2 9.4 6.0 7.7 6.6							
Lower $2.5$ $2.9$ $3.7$ $2.3$ $2.4$ $3.3$							
Upper 0.5 0.4 0.7 0.5 0.5 1.4							
Graduate 4.8 4.9 5.0 3.3 4.8 1.9		4.8	4.9	5.0	3.3	4.8	1.9
Latin 34.8 34.6 26.1 30.4 34.3 29.4	Latin						29.4
Lower 28.3 29.2 19.6 25.2 30.0 24.9	Lower					30.0	
Upper 1.2 1.4 2.5 1.6 1.3 2.1							
Graduate 5.3 4.0 4.0 3.6 3.0 2.4	Graduate	5.3	4.0	4.0	3.6	3.0	2.4
English 2,092.1 1,997.5 1,872.4 1,896.6 1,614.8 1,934.3							
Lower 1,158.1 1,103.2 1,065.9 1,128.5 918.0 1265.4							
Upper 765.7 737.7 651.7 613.9 519.7 502.0							
Graduate 168.3 156.6 154.9 154.2 177.1 166.9	Fraduate	168.3	156.6	154.9	154.2	177.1	166.9

	2016-17	<u>2017-18</u>	<u>2018-19</u>	<u>2019-20</u>	<u>2020-21</u>	2021-22
Computer Science	1,086.1	1,170.6	1,180.9	1,298.2	1,289.0	1,393.6
Lower	390.4	409.8	403.6	464.9	383.9	436.0
Upper	542.4	598.5	634.4	700.4	741.4	769.8
Graduate	153.3	162.3	143.0	133.0	163.7	187.8
Earth, Ocean & Atmospheric Science	654.0	694.8	687.2	696.6	666.8	677.0
Lower	396.9	451.7	423.9	445.3	393.9	413.3
Upper	137.3	131.2	131.8	121.8	157.3	156.3
Graduate	119.8	111.9	131.5	129.5	115.6	107.4
History	860.6	799.0	749.5	803.4	840.1	847.5
Lower	457.1	373.9	363.5	409.9	415.3	481.4
Upper	329.5	346.9	311.0	315.5	361.3	313.8
Graduate	74.0	78.2	75.0	78.0	63.4	52.3
Humanities	320.5	296.4	303.1	386.7	377.0	337.5
Lower	157.2	194.0	208.4	286.9	266.7	204.2
Upper	155.8	98.3	90.2	94.0	105.0	132.1
Graduate	7.5	4.1	4.5	5.8	5.3	1.2
Mathematics	1,729.4	1,713.6	1,672.8	1,742.8	1,630.2	1,715.7
Lower	1,412.5	1,419.0	1,385.0	1,455.7	1,363.5	1,450.9
Upper	189.5	183.5	184.1	171.9	155.5	157.5
Graduate	127.4	111.0	103.7	115.2	111.2	107.3
Modern Languages Sub	1,461.0	1,425.7	1,417.6	1,387.4	1,333.8	1,234.6
Lower	1,029.3	1,007.8	1,007.3	1,000.5	976.8	900.7
Upper	336.8	319.4	319.1	299.2	276.8	261.8
Graduate	94.9	98.5	91.3	87.7	80.2	72.1
Arabic	36.9	28.8	33.8	32.6	29.2	27.9
Lower	31.6	25.6	20.0	23.3	16.4	15.1
Upper	4.3	9.0	12.6	8.6	13.2	12.9
Graduate	1.0	1.2	1.1	0.6	0.3	0.0
Chinese	51.0	48.4	51.0	64.2	64.8	55.1
Lower	23.3	25.6	24.5	37.5	34.7	31.7
Upper	25.6	21.3	24.6	24.4	27.9	21.4
Graduate	2.1	1.5	1.9	2.3	2.3	2.0
French	234.8	<b>233.2</b>	<b>207.1</b>	194.3	185.5	182.7
Lower	165 52.8	154.9 57.0	140.0 48.3	131.3 46.0	130.1 40.9	134.1 32.6
Upper Graduate	52.8 17.0	21.3	46.5 18.8	46.0	40.9 14.5	52.0 16.0
German	<b>91.9</b>	82.1	74.9	<b>70.3</b>	74.2	78.5
Lower	59.1	56.5	49.5	51.3	54.2	57.9
Upper	25.6	18.2	18.3	14.6	15.7	16.8
Graduate	7.4	7.2	7.2	4.3	4.3	3.9
Hebrew	4.9	4.0	5.6	5.6	3.9	3.5
Lower	4.9	4.0	5.6	5.6	3.9	3.5
Upper	0.0	0.0	0.0	0.0	0.0	0.0
Italian	126.6	123.1	138.5	135.0	129.1	137.3
Lower	85	86.5	93.7	93.4	88.4	95.4
Upper	37.1	30.7	38.6	37.8	34.9	37.7
Graduate	4.5	5.9	6.1	3.9	5.8	4.1
Japanese	61.9	59.5	63.4	58.6	76.2	66.1
Lower	40.3	36.7	40.8	40.1	49.5	42.5
Upper	21.1	22.0	21.1	14.1	22.1	21.9
Graduate	0.5	0.8	1.5	4.4	4.6	1.6
Modern Languages, general	59.1	44.9	46.8	56.4	39.3	34.0
Lower	1.9	1.9	1.9	1.9	3.5	0.0
Upper	25.3	18.6	22.6	24.7	15.4	19.7
Graduate	31.9	24.4	22.3	29.8	20.4	14.3

Modern Languages (continued)         8.2         7.6         5.5         3.5         2           Lower         0.0         0.0         0.0         0.0         0	0 0.0 5 1.6 0 0.0 8 53.2
Lower0.00.00.00.00Upper5.96.54.52.62	0 0.0 5 1.6 0 0.0 8 53.2
Upper 5.9 6.5 4.5 2.6 2	5 1.6 0 0.0 8 53.2
	0 0.0 8 53.2
2.3 1.1 1.0 0.9 0	8 53.2
Russian 52.9 55.1 67.1 65.5 55	
Russian $52.9$ $55.1$ $07.1$ $05.5$ $55$ Lower $19.4$ $21.5$ $28.6$ $27.6$ $23$	
Upper         29.4         27.1         33.2         35.8         29	
Graduate $4.1$ $6.4$ $5.3$ $2.1$ $3.6$	
Slavic 11.8 9.1 4.7 8.7 5	
Upper         11.3         8.3         3.9         8.1         4	
Graduate 0.5 0.8 0.8 0.6 0	
Spanish 721.0 730.0 719.5 694.8 667	
Lower 598.8 601.6 602.7 588.4 573	
Upper 98.4 100.7 91.4 84.0 70	
Graduate23.827.725.422.323	
Philosophy 666.0 635.1 608.1 707.6 724	1 697.3
Lower 488.9 447.3 412.7 528.6 548	
Upper 119.5 125.2 131.4 116.8 121	
Graduate 57.6 62.6 64.0 62.2 54	
Physics 870.6 837.0 828.6 855.4 822	
Lower 619.2 596.2 574.7 600.0 603	
Upper 57.8 55.0 58.5 54.8 55	
Graduate 193.6 185.8 195.4 200.6 163	
Psychology 1,847.7 1,920.7 1,972.8 1,979.5 2,080	
Lower 477.4 517.0 482.1 476.0 497	
Upper 1,180.5 1,194.6 1,280.9 1,281.7 1,387	
Graduate 189.8 209.1 209.7 221.8 196	
Religion 697.9 665.6 686.2 662.5 608	
Lower 344.7 343.5 334.2 326.2 294	
Upper 273.4 250.7 290.2 275.1 268	1 227.3
Graduate 79.8 71.4 61.8 61.2 45	
Scientific Computing 68.6 68.4 73.1 78.6 66	7 54.5
Lower 4.4 8.8 8.3 13.9 10	5 9.8
Upper 15.2 16.5 23.7 27.5 22	5 16.9
Graduate 49.0 43.1 41.1 37.3 33	7 27.8
Statistics 907.2 901.6 868.0 873.8 886	7 896.1
Lower 619.4 606.8 594.3 607.5 598	5 630.8
Upper 108.3 112.5 114.9 112.0 126	3 112.0
Graduate 179.5 182.3 158.8 154.4 162	0 153.3
Interdepartmental Programs and Institutes	
Aerospace Studies16.421.117.618.017	
Lower 5.2 8.7 7.2 6.3 8	
Upper 11.2 12.4 10.4 11.7 8	
Honors 0.7 0.0 0.0 0.0 0	
Lower 0.0 0.0 0.0 0.0 0	
Upper 0.7 0.0 0.0 0.0 0	
Military Science22.523.123.924.222	
Lower 8.4 8.4 6.9 7.2 6	
Upper 14.1 14.7 17.0 17.0 16	
American and Florida Studies0.00.00.00.0	
Graduate 0.0 0.0 0.0 0.0 0	
Geophysical Fluid Dynamics5.12.70.00.0	
Graduate 11.7 2.7 0.0 0.0 0	
History and Philosophy of Science18.728.928.625.024	
Upper 18.2 28.6 28.1 24.6 24	
Graduate 0.5 0.3 0.5 0.4 0	4 0.6

	2016 17	2017 19	2019 10	2010 20	2020.21	2021 22
Interdepartmental Programs and Institutes (conti	<u>2016-17</u>	<u>2017-18</u>	<u>2018-19</u>	<u>2019-20</u>	<u>2020-21</u>	<u>2021-22</u>
Molecular Biophysics	24.5	25.0	27.9	24.5	25.9	23.6
Upper	0.0	2.8	5.6	5.6	5.6	3.6
Graduate	24.5	22.2	22.3	18.9	20.3	20.0
College of Business	4,830.5	4,528.4	4,504.4	4,542.1	5,141.9	5,273.6
Lower	720.8	740.0	755.9	777.3	903.7	874.8
Upper	3,556.6	3,230.4	3,145.5	3,144.6	3,329.2	3,448.4
Graduate	553.1	558.0	603.0	620.2	909.0	950.4
Accounting	874.3	790.9	786.9	779.2	904.8	840.5
Lower	395.5	371.6	369.1	373.7	433.4	392.9
Upper	371	307.3	296.3	267.4	300.9	282.3
Graduate	107.8	112	121.5	138.2	170.5	165.3
Business Administration	<b>1.0</b> 1.0	<b>1.8</b> 1.8	<b>1.1</b> 1.1	<b>1.1</b> 1.1	<b>0.0</b> 0.0	<b>0.0</b> 0.0
Upper School of Hospitality (Dedman)	<b>287.8</b>	1.0	1.1	1.1	0.0	0.0
Lower	102.7					
Upper	177.2					
Graduate	7.9					
*Dedman School of Hospitality separated from the College of Bus	siness in 2017-18.					
Ent., Strategy & Information Systems**	34.9					
Lower	1.3					
Upper	33.1					
Graduate	0.5	2017 19				
** Entrepreneurship, Strategy & Info. Sys. separated from the C Bus. Analytics, Info. Systems & Supply Chai		457.2	647.6	664.3	852.7	757.6
Lower	11	175.7	178.6	180.7	247.4	232.6
Upper		200.5	358.7	358.7	385.8	335.5
Graduate		81.0	110.3	124.9	219.5	189.5
Finance	856.9	832.8	779.0	753.9	888.3	949.5
Upper	737.5	704.1	642.0	631.4	734.6	745.4
Graduate	119.4	128.7	137.0	122.5	153.7	204.1
Management Information Systems	0.0	4.5	2.4	2.3	2.9	2.8
Upper	0.0	0.0	0.0	0.0	0.0	0.0
Graduate	0.0	4.5	2.4	2.3	2.9	2.8
Management	<b>736.3</b> 2.3	<b>853.3</b> 5.7	841.6	<b>851.3</b> 31.2	892.3	1,066.0
Lower	2.3 669.1	775.8	16.7 738.1	742.0	41.1 761.1	43.1 879.2
Upper Graduate	64.9	71.8	86.8	742.0	90.1	143.8
School of Marketing (Rockwood)	776.3	722.0	<b>694.1</b>	752.6	865.2	<b>955.6</b>
Upper	680.4	653.6	636.3	694.1	746.7	818.9
Graduate	95.9	68.4	57.8	58.5	118.5	136.7
Risk Management/Insurance, Real Estate						
& Legal Studies	829.2	831.0	751.7	737.3	735.7	701.7
Lower	207.2	185.7	191.5	191.7	181.8	206.2
Upper	537.6	554.2	473.0	449.9	400.1	387.1
Graduate	84.4	91.1	87.2	95.8	153.8	108.4
College of Communication & Information	2,179.0	2,182.8	2,245.0	2,288.2	2,186.3	2,447.9
Lower	573.0	604.6	642.3	658.4	550.4	622.7
Upper	1,072.3	1,021.6	998.7	984.8	903.6	1,017.2
Graduate Communication	533.7 <b>1,275.8</b>	556.6 1 <b>,237.8</b>	604.0 <b>1,215.4</b>	645.0 1 208 5	732.3 1 110 7	808.0 <b>1,252.8</b>
Lower	462.6	429.6	442.2	<b>1,208.5</b> 455.9	<b>1,110.7</b> 394.4	432.4
Upper	402.0 692.3	429.0 681.5	647.0	433.9 624.9	555.8	432.4 653.8
Graduate	120.9	126.7	126.2	127.7	160.5	166.8
Communication Disorders	399.5	408.9	257.3	427.5	420.9	478.8
Lower	67.8	65.3	37.6	66.4	54.2	71.8
Upper	130.6	126.1	60.1	123.1	126.2	134.9
Graduate	201.1	217.5	159.6	238.0	240.5	272.2

	<u>2016-17</u>	<u>2017-18</u>	<u>2018-19</u>	<u>2019-20</u>	<u>2020-21</u>	<u>2021-22</u>
College of Communication & Information (continued) Information	503.7	536.1	600.8	652.1	654.7	716.2
Lower	42.6	109.7	134.5	136.1	101.8	118.5
Upper	249.4	214.0	227.8	236.8	221.6	228.6
Graduate	211.7	212.4	238.5	279.2	331.3	369.1
College of Criminology & Criminal Justice	988.7	969.2	927.3	998.4	1,126.3	1,071.8
Lower	64.9	58.9	55.2	62.0	86.7	75.1
Upper	758.7	756.4	708.8	778.3	802.3	747.4
Graduate	165.1	154.0	163.3	158.1	237.3	249.3
College of Education	1,967.3	1,862.2	1,850.4	1,991.1	2,181.0	2,312.6
Lower	307.1	338.2	312.6	319.4	295.2	320.3
Upper	716.6	670.8	683.8	664.4	674.8	604.0
Graduate	943.6	853.2	854.0	1,007.3	1,211.1	1,388.3
Educational Leadership & Policy Studies	359.2	369.7	377.4	399.0	488.5	466.0
Lower	97.5	118.3	108.3	134.5	158.2	143.1
Upper	22.5	19.9 221 5	46.3	42.5	66.3	30.8
Graduate Ed. Psychology and Learning Systems	239.2 <b>542.8</b>	231.5 <b>515.8</b>	222.8 <b>506.0</b>	222.0 <b>543.7</b>	263.9 <b>594.9</b>	292.1 <b>652.5</b>
Lower	40.0	42.0	<b>300.0</b> 47.7	49.2	<b>44</b> .7	48.9
Upper	131.1	125.3	120.8	118.2	104.4	97.6
Graduate	375.8	371.7	348.5	376.3	445.8	506.0
School of Teacher Education	599.4	490.6	470.8	542.6	604.3	641.0
Lower	70.0	73.3	75.9	54.0	50.4	51.9
Upper	311.7	243.1	216.2	214.5	229.8	224.2
Graduate	217.7	174.2	178.8	274.2	324.1	364.8
Sport Management	465.9	486.1	496.2	505.8	493.4	553.2
Lower	99.6	104.6	80.6	81.7	41.9	76.4
Upper	251.3	282.5	300.5	289.2	274.2	251.4
Graduate	115.0	99.0	115.1	134.8	177.3	225.5
College of Engineering	1,125.5	1,131.0	1,079.7	1,082.9	1,125.4	1,231.7
Lower	39.4	40.9	38.8	42.8	33.7	36.6
Upper	850.5	865.8	830.9	828.1	849.8 241.0	886.8
Graduate Chemical & Biomedical Engineering	235.6 <b>188.1</b>	224.3 <b>180.7</b>	209.9 <b>173.2</b>	212.0 <b>179.1</b>	241.9 <b>213.4</b>	308.3 <b>221.8</b>
Lower	0.0	0.0	0.0	0.0	0.0	0.0
Upper	149.8	147.2	143.4	149.1	174.9	176.6
Graduate	38.3	33.5	29.8	30.0	38.5	45.2
Civil and Environmental Engineering	226.9	234.5	229.1	227.8	244.0	262.6
Lower	19.5	17.3	12.3	14.9	13.7	14.7
Upper	168.2	185.1	187.7	182.6	196.0	199.9
Graduate	25.3	32.1	29.1	30.4	34.3	48.0
Electrical & Computer Engineering	243.5	246.0	247.0	244.4	238.7	260.3
Lower	6.4	13.4	16.9	16.9	15.8	18.4
Upper	182.1	174	177.0	181.0	172.3	176.2
Graduate	64.5	58.6	53.1	46.5	50.6	65.7
Industrial & Manufacturing Engineering	111.7	126.0	117.8	123.5	125.2	142.1
Lower	9.4	10.2	9.6	11.0	4.2	3.5
Upper Graduate	67.1 57.2	86.7 29.1	75.6 32.6	73.3 39.2	70.4 50.6	69.3 69.3
Mechanical Engineering	355.3	29.1 343.8	32.6 <b>312.6</b>	39.2 308.0	<b>300.6</b>	<b>335.0</b>
Lower	<b>355.3</b> 2.7	<b>343.8</b> 0.0	<b>512.6</b> 0.0	<b>308.0</b> 0.0	<b>300.6</b> 0.0	<b>335.0</b> 0.0
Upper	314.3	272.8	247.3	242.1	236.3	264.8
Graduate	68.7	71.0	65.3	65.9	64.3	70.2
Materials Science	00.7	11.0	00.0	0.5.7	3.6	10.2
Graduate					3.6	10.0
					5.0	- 0.0

	<u>2016-17</u>	<u>2017-18</u>	<u>2018-19</u>	<u>2019-20</u>	<u>2020-21</u>	<u>2021-22</u>
College of Entrepreneurship (Moran)		370.7	611.8	651.8	641.2	594.1
Lower		30.2	37.7	81.4	107.9	105.5
Upper		340.0	574.1	565.0	494.3	435.6
Graduate		0.5	0.0	5.4	39.0	53.0
Retail Entrepreneurship			220.5	183.4	180.7	125.3
Lower			14.3	9.6	14.7	13.1
Upper			206.2	170.0	156.0	102.0
Graduate			0.0	3.8	10.0	10.3
Entrepreneurship			391.3	468.4	460.5	468.8
Lower			23.4	71.8	93.2	92.4
Upper Graduate			367.9 0.0	395.0	338.4 29.0	333.6 42.8
	4 9 4 9 4	4 4 4 9 9		1.6		
College of Fine Arts	1,242.4	1,440.0	1,483.2	1,435.7	1,403.6	1,451.7
Lower	505.1	573.2	620.2	665.1	685.4	682.2
Upper	468.4	600.8	608.7	526.1	486.4	532.8
Graduate	268.9	265.9	254.3	244.6	231.4	236.7
Art	313.7	411.3	<b>392.0</b>	<b>289.4</b>	279.3	283.7
Lower	141.0	119.7 266 5	117.8	112.8	87.4	102.7
Upper	150.0	266.5	251.6	157.9	169.5	159.6
Graduate	22.7	25.1	22.6	18.6	22.4	21.4
Art Education	78.6	80.1	88.3	<b>98.4</b>	112.1	132.4
Upper	4.6	5.6	9.3	19.1	37.8	48.1
Graduate	74.0	74.5	79.0	79.3	74.3	84.3
Art History	245.6	339.6	392.2	449.1	441.6	413.8
Lower	143.3	231.5	294.0	351.1	355.0	311.6
Upper	57.2	62.4	61.8	63.0 25.0	48.1	65.3
Graduate	45.1	45.7	36.4	35.0	38.5	37.0
Dance	144.5	<b>140.7</b>	145.1	133.1	101.2	108.9
Lower	67.1 52.0	58.7	55.8	52.8	34.8	42.7
Upper Graduate	52.9 24.5	56.3 25.7	62.7 26.6	56.1 24.2	50.8 15.6	52.1 14.2
Interior Design	136.2	135.5	139.6	144.4	126.8	119.8
Lower	30.2 78.6	35.0 80.0	34.5 89.4	40.1 91.0	31.1 83.3	29.2 79.5
Upper Graduate	27.4	20.5	89.4 15.6	91.0 13.4	63.3 12.4	11.2
School of Theatre						
-	<b>323.8</b>	<b>332.8</b>	<b>326.1</b>	<b>321.4</b>	342.7	<b>393.0</b>
Lower	123.5 125.1	128.3 130.0	118.2 133.9	108.3 139.0	177.1 97.3	196.1 128.3
Upper Graduate	75.2	74.5	74.0	74.1	68.3	68.6
College of Health & Human Sciences	1,667.2	1,451.5	1,323.9	1,365.3	1,433.0	1,405.8
Lower	468.2	389.6	390.3 821.3	384.2 854 5	392.5	391.1
Upper Graduate	1,063.4 135.6	945.1 116.8	821.3 112.3	854.5 126.6	892.1 148.4	846.6 168.0
Human Development & Family Science	<b>687.2</b>	<b>656.7</b>	724.9	<b>799.0</b> 237.3	789.3	756.0
Lower	258.1 389.7	215.4 407.6	233.5 448.3	237.3 517.7	231.5 508.0	227.4 469.4
Upper Graduate	39.4	407.0 33.7	448.3	44.0	49.8	409.4 59.2
Nutrition and Integrative Physiology Lower	<b>667.8</b> 162.4	<b>633.1</b> 149.7	<b>599.0</b> 156.8	<b>566.3</b> 146.9	<b>643.7</b> 161.0	<b>649.8</b> 163.7
Lower Upper	414.4	402.4	150.8 373.0	336.8	384.1	377.2
Graduate	91.0	402.4 81.0	69.2	82.7	98.7	108.9
Retail Merch. & Product Development*	<b>312.2</b>	<b>161.7</b>	07.2	02.7	<b>J0.</b> 7	100.7
Lower	47.7	24.5				
Upper	1,063.4	135.1				
Graduate	1,005.4	2.1				
* Retail Merchandising & Product Development separated from t			es in 2018-19			

\* Retail Merchandising & Product Development separated from the College of Health & Human Sciences in 2018-19.

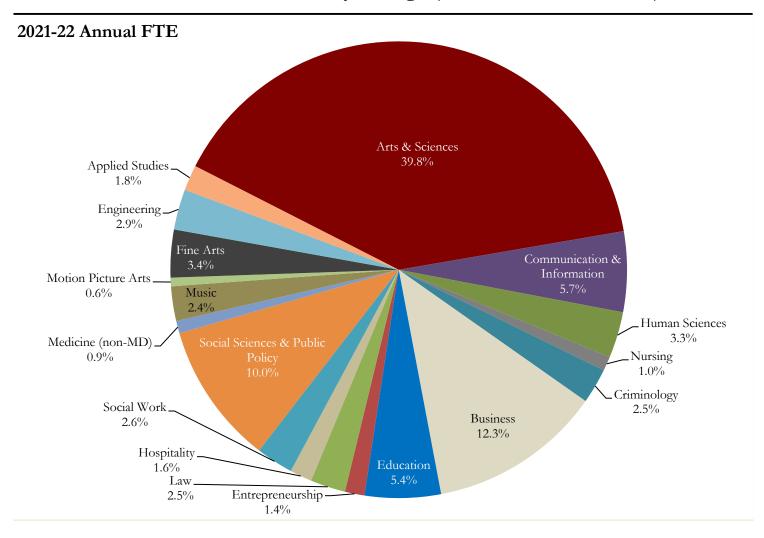
College of Hospitality (Dedman)	<u>2016-17</u> 189.4	<u>2017-18</u> 588.0	<u>2018-19</u> 589.4	<u>2019-20</u> 620.7	<u>2020-21</u> 603.1	<u>2021-22</u> 675.7
Lower	76.3	233.4	199.3	212.9	199.3	225.3
Upper	108.6	349.0	390.0	407.8	399.2	438.9
Graduate	4.5	5.6	0.1	0.0	4.6	11.5
College of Law	737.1	718.1	812.5	897.2	1,004.7	1,067.2
Graduate	737.1	718.1	812.5	897.2	1,004.7	1,067.2
College of Medicine (non-M.D.)	66.0	145.8	261.3	341.5	394.1	381.5
Lower	8.7	30.2	29.9	24.6	25.4	23.9
Upper	10.5	10.8	16.7	31.6	37.3	27.1
Graduate	46.8	104.8	214.6	285.3	331.5	330.4
College of Medicine	20.1	18.5	15.5	15.3	16.8	11.2
Lower Upper	7.3 2.7	7.0 1.4	1.0 2.6	0.0 5.1	0.0 4.1	0.0 4.1
Graduate	10.1	10.1	2.0 11.9	10.1	12.7	7.1
Health Sciences Interdisciplinary	45.9	67.4	82.1	95.3	100.4	89.4
Lower	1.4	18.2	20.5	16.3	15.8	13.5
Upper	7.8	9.4	14.1	26.5	33.2	23.0
Graduate	36.7	39.8	47.4	52.5	51.4	52.8
Physician Assistant Program			163.7	231.1	276.9	280.9
Lower			8.4	8.3	9.6	10.4
Upper			0.0	0.0	0.0	0.0
Graduate			155.3	222.8	267.3	270.0
College of Motion Picture Arts	233.8	238.5	241.8	231.2	218.6	262.9
Lower	68.0	67.5	67.6	57.2	55.8	96.4
Upper Graduate	63.3 102.5	64.2 106.8	65.6 108.5	66.2 107.9	57.5 105.3	61.6 105.0
College of Music Lower	<b>1,085.6</b> 512.8	<b>1,097.7</b> 523.8	<b>1,144.7</b> 561.5	<b>1,161.7</b> 582.2	<b>1,051.0</b> 500.8	<b>1,048.2</b> 481.5
Upper	285.0	287.5	295.5	272.9	263.3	268.2
Graduate	287.8	286.4	287.7	306.6	286.8	298.5
College of Nursing	336.4	356.7	338.6	345.2	359.3	431.0
Upper	233.1	250.3	232.2	225.4	232.3	273.6
Graduate	103.3	106.4	106.3	119.8	127.0	157.4
College of Social Sciences & Public Policy	4,254.3	4,224.1	4,135.5	4,064.4	4,073.4	4,315.1
Lower	1,401.6	1,365.2	1,312.8	1,264.4	1,170.6	1,352.6
Upper	2,204.2	2,250.9	2,262.1	2,236.0	2,196.8	2,194.0
Graduate	648.5	607.7	560.6	564.0	706.0	768.4
African American Studies	32.9	27.6	41.2	30.8	33.4	39.4
Lower	21.8	19.6	21.7	17.4	18.2	20.9
Upper	11.1	8.0	19.5	13.4	15.2	18.5
Asian Studies Upper	<b>0.1</b> 0.0	<b>0.0</b> 0.0	<b>0.0</b> 0.0	<b>0.5</b> 0.2	<b>0.9</b> 0.0	<b>2.0</b> 0.9
Graduate	0.0	0.0	0.0	0.2	0.0	1.1
Demography	2.1	1.8	2.0	1.0	0.8	0.8
Graduate	2.1	1.8	2.0	1.0	0.8	0.8
Economics	1,159.2	1,150.4	1,059.8	1,064.5	1,009.3	991.4
Lower	642.7	612.9	547.8	<b>1,004.</b> 5 569.4	500.2	559.4
Upper	419.6	434.2	422.5	414.1	425.5	356.5
Graduate	96.9	103.3	89.5	81.0	83.6	75.5
Geography	527.1	476.8	462.1	440.2	379.2	376.1
Lower	262.3	249.1	241.3	229.6	207.3	210.9
Upper Graduate	190.2 74.6	165.2 62.5	160.0 60.8	160.9 49.7	128.6 43.4	119.7 45.5

	<u>2016-17</u>	<u>2017-18</u>	<u>2018-19</u>	<u>2019-20</u>	<u>2020-21</u>	2021-22
College of Social Sciences & Public Policy (continued)						
Health Policy Research	21.1	23.4	20.1	68.2	157.9	222.9
Upper	0.0	0.0	0.0	50.7	139.9	198.3
Graduate	21.1	23.4	20.1	17.5	18.0	24.6
International Affairs	172.6	179.5	191.3	159.9	113.0	142.3
Lower	33.8	56.0	52.3	42.5	32.0	33.2
Upper	116.6	99.7	118.9	98.9	59.7	87.1
Graduate	22.2	23.8	20.1	18.5	21.3	22.0
Political Science	691.0	734.3	741.4	721.6	754.3	780.1
Lower	190.3	178.4	187.2	187.0	185.4	234.8
Upper	411.2	474.6	481.2	452.1	456.6	427.7
Graduate	89.5	81.3	73.0	82.4	112.3	117.6
Russian & East European Studies	0.3	0.0	0.4	0.3	0.0	0.0
Upper	0.0	0.0	0.1	0.0	0.0	0.0
Graduate	0.3	0.0	0.3	0.3	0.0	0.0
School of Public Admin. & Policy	0.00					
(Askew)	587.4	631.6	694.7	695.4	792.5	847.8
Upper	414.4	471.8	535.4	526.3	522.9	509.3
Graduate	173.0	159.8	159.3	169.1	269.6	338.5
Social Sciences, Interdisciplinary	50.6	65.9	68.4	81.3	88.9	90.1
Lower	4.5	7.9	12.1	13.0	16.5	14.3
Upper	43.2	50.4	49.0	60.7	65.1	65.4
Graduate	2.9	7.6	7.4	7.6	7.3	10.4
Sociology	831.8	769.9	698.9	645.9	582.3	674.0
Lower	221.7	217.1	226.5	181.9	189.1	255.5
Upper	537.8	490.3	417.4	408.9	333.1	362.4
Graduate	72.3	62.5	54.9	55.1	60.1	56.1
Urban and Regional Planning	178.1	162.9	155.2	154.6	161.1	148.1
Lower	24.5	24.2	23.9	23.5	21.9	23.5
Upper	60.1	56.7	58.0	49.4	50.3	48.3
Graduate	93.5	82.0	73.3	81.7	88.9	76.3
College of Social Work	762.0	706.1	764.2	925.7	1,069.8	1,131.3
Lower	0.9	1.2	0.8	0.8	0.8	0.6
Upper	200.2	173.0	177.4	203.0	201.1	178.5
Graduate	560.9	532.0	586.1	722.0	867.9	952.2
Registrar	24.2	37.1	40.4	27.7	6.4	23.9
Lower	16.4	31.7	34.9	24.1	3.1	20.1
	7.5	5.4	5.3	3.6	3.2	3.7
Upper Graduate	0.3	0.0	0.3	0.0	0.0	0.1
The Graduate School Graduate	<b>15.9</b> 15.9	<b>12.4</b> 12.4	<b>10.8</b> 10.8	<b>11.1</b> 11.1	<b>8.5</b> 8.5	<b>0.0</b> 0.0
Graduate	15.9	12.4	10.8	11.1	0.5	0.0
University s (Non-MD)	39,589.9	39,643.5	39,744.9	41,002.0	41,717.5	43,003.6
Lower	14,939.3	14,855.3	14,619.2	15,350.1	14,734.5	15,449.4
Upper	17,255.4	17,546.7	17,632.2	17,580.3	17,849.8	17,788.7
Graduate	7,395.6	7,241.4	7,493.4	8,071.5	9,133.2	9,765.4
College of Medicine (MD Headcount)	475	470	476	480	489	485

Note: A National Standard FTE is represented by 30 annual hours at the undergraduate class level; 24 annual hours at the graduate class level.

Source: Final Student Instruction Files (SIF), Student Credit Hours Report, All Campus

### Annual FTE Enrollment by College (National Standard FTE)



College	<u>2016-17</u>	<u>2017-18</u>	<u>2018-19</u>	<u>2019-20</u>	<u>2020-21</u>	<u>2021-22</u>
College of Applied Studies	365.6	441.0	551.4	667.3	824.2	776.4
College of Arts & Sciences	17,518.7	17,142.9	16,828.6	17,353.0	16,865.8	17,101.3
College of Business	4,830.5	4,528.4	4,504.4	4,542.1	5,141.9	5,273.6
College of Communication & Information	2,179.0	2,182.7	2,245.0	2,288.2	2,186.3	2,447.9
College of Criminology & Criminal Justice	988.7	969.2	927.3	998.4	1,126.3	1,071.8
College of Education	1,967.3	1,862.1	1,850.4	1,991.1	2,181.0	2,312.6
College of Engineering	1,125.5	1,130.9	1,079.7	1,082.9	1,125.4	1,231.7
College of Entrepreneurship (Moran)		370.7	611.8	651.8	641.2	594.1
College of Fine Arts	1,242.4	1,439.9	1,483.2	1,435.7	1,403.6	1,451.7
College of Hospitality (Dedman)	189.4	588.0	589.4	620.7	603.1	675.7
The Graduate School	15.9	12.4	10.8	11.1	8.5	0.0
College of Health and Human Sciences	1,667.2	1,451.4	1,323.9	1,365.3	1,433.0	1,405.8
College of Law	737.1	718.1	812.5	897.2	1,004.7	1,067.2
College of Medicine (non-MD)	66.0	145.8	261.3	341.3	394.1	381.5
College of Motion Picture Arts	233.8	238.5	241.8	231.2	218.6	262.9
College of Music	1,085.6	1,097.7	1,144.7	1,161.7	1,051.0	1,048.2
College of Nursing	336.4	356.7	338.6	345.2	359.3	431.0
College of Social Sciences and Public Policy	4,254.3	4,223.8	4,135.5	4,064.4	4,073.4	4,315.1
College of Social Work	762.0	706.1	764.2	925.7	1,069.8	1,131.3
Registrar	24.2	37.1	20.6	27.7	6.4	23.9
University Totals (Non-MD)	39,589.4	39,643.5	39,744.9	41,002.0	41,717.5	43,003.6
College of Medicine (MD Headcount)	475	470	476	480	489	485

Source: Final Students Instruction Files (SIF), Total Student Credit Hours Report, All Campus

Florida State University – Office of Institutional Research – ir.fsu.edu

### Headcount Summaries by Academic Department

		FALL	2020			FALL	2021			FALI	L 2022	
College / Department	<u>L</u>	<u>U</u>	<u>G</u>	<u>Total</u>	$\underline{L}$	<u>U</u>	<u>G</u>	<u>Total</u>	$\underline{L}$	$\underline{\mathbf{U}}$	<u>G</u>	Total
Applied Studies	17	205	149	371	19	177	187	383	15	168	212	395
Percent of University Headcount	0.1%	1.0%	1.4%	0.8%	0.2%	0.8%	1.7%	0.8%	0.1%	0.8%	1.9%	0.9%
Financial Planning									2	1	0	3
Public Safety & Security	9	103	65	177	11	109	86	206	11	109	86	206
Recreation, Tourism & Events*	4	44	0	48	0	4	0	4	0	2	0	2
Professional Communication	4	58	6	68	8	64	17	89	2	56	36	94
Nursing Anesthesia	0	0	78	78	0	0	84	84	0	0	90	90
Arts & Sciences Percent of University Headcount	3,131 <i>26.5%</i>	5,818 <i>28.1%</i>	1,815 <i>17.1%</i>	10,764 <i>25.0%</i>	3,417 <i>28.0%</i>	6,043 <i>28.4%</i>	1,817 <i>16.3%</i>	11,277 <i>24.8%</i>	3,188 <i>27.8%</i>	6,204 <i>29.1%</i>	1,827 <i>16.8%</i>	11,219 <i>25.2%</i>
Anthropology	17	76	24	117	19	68	29	116	16	66	22	104
Biological Science	1,013	1,151	124	2,288	1,087	1,319	114	2,520	909	1,197	108	2,214
Chemistry & Biochemistry	215	253	155	623	207	266	179	652	190	257	166	613
Classics	15	20	37	72	11	29	27	67	16	26	32	74
Computer Science	308	692	173	1,173	359	739	207	1,305	428	816	269	1,513
Interdisciplinary Data Science									0	0	34	34
Earth, Ocean & Atmos. Science	170	306	129	605	181	317	128	626	167	346	121	634
English	215	644	178	1,037	197	596	173	966	167	575	181	923
Geophysical Fluid Dynamics	0	0	1	1	0	0	1	1	0	0	1	1
History	60	166	76	302	79	177	66	322	54	183	64	301
History & Philosophy of Sci.	0	0	1	1	0	0	1	1	0	0	0	0
Interdisciplinary Humanities	30	157	7	194	39	130	0	169	30	136	0	166
Mathematics	129	225	126	480	123	223	126	472	116	213	123	452
Modern Languages	28	89	81	198	29	78	80	187	19	76	69	164
Molecular Biophysics	0	0	20	20	0	0	22	22	0	0	22	22
Neuroscience (Biology, Psych.)	103	46	40	189	111	57	41	209	183	312	44	539
Philosophy	18	70	65	153	25	55	60	140	18	57	55	130
Physics	59	106	145	310	55	96	141	292	36	99	127	262
Psychology	714	1,665	140	2,519	858	1,754	146	2,758	795	1,720	146	2,661
Religion	2	20	60	82	2	19	56	77	2	19	53	74
Scientific Computing	11	27	35	73	7	21	34	62	8	11	24	43
Sec. Science / Math Teaching	0	0	5	5	0	0	2	2	0	0	3	3
Statistics	24	95	193	312	25	90	184	299	29	87	163	279
Women's Studies	0	10	0	10	3	9	0	12	5	8	0	13
Business	2,064	3,516	1,236	6,816	2,188	3,813	1,072	7,073	2,186	3,804	901	6,891
Percent of University Headcount	17.5%	17.0%	11.6%	15.5%	18.0%	<i>17.9%</i>	9.6%	15.5%	19.0%	17.8%	8.3%	15.5%
Accounting	240	445	129	814	232	402	109	743	227	359	86	672
Business Administration (PC)	5	39	0	44	18	103	0	121	14	91	0	105
Business Administration (MBA)	0	0	865	865	0	0	751	751	0	0	658	658
Business Administration (PhD)	0	0	50	50 225	0	0	43	43	0	0	37	37
Bus. Analytics, Info. Sys, Sup. Chain.	60 724	171	104	335	69	176	91 20	336	69	191	53	313
Finance	724	1,180	42	1,946	823	1,305	38	2,166	887	1,298	31	2,216
Management	354	498	0	852	379	510	0	889	343	530	0	873
School of Marketing (Rockwood)	544	891	0	1,435	534	1,023	0	1,557	504	1,002	0	1,506
Risk Mgmt./Insurance, Real Estate & Legal Studies	137	292	46	475	133	294	40	467	142	333	36	511
Communication & Information	571	1,055	868	2,494	535	1,060	928	2,523	506	1,045	944	2,495
Percent of University Headcount	4.8%	5.1%	8.2%	5.7%	4.4%	5.0%	8.3%	5.5%	4.4%	4.9%	8.7%	5.6%
Communication	400	554	190	1,144	368	562	192	1,122	361	576	170	1,107
Communication Disorders	89	177	173	439	99	181	172	452	82	181	186	449
Information Studies	82	324	505	911	68	317	564	949	63	288	588	939
Criminology & Criminal Justice	584	1,146	332	2,062	544	1,173	346	2,063	462	1,130	304	1,896
Percent of University Headcount	4.9%	5.5%	3.1%	4.7%	4.5%	5.5%	3.1%	4.5%	4.0%	5.3%	2.8%	4.3%
Criminology & Crim. Justice	584	1,146	332	2,062	544	1,173	346	2,063	462	1,130	304	1,896
*Recreation, Tourism & Events moved												,

\*Recreation, Tourism & Events moved to the College of Hospitality in Fall 2021. Remaining students are in teach-out.

KEY: L – Undergraduate Lower; U – Undergraduate Upper; G – Graduate

## Headcount Summaries by Academic Department

FALL 2020	I	FALL 2021	ĺ		FALL	2022	
College / Department L U G Total	$\underline{L}$	<u>U</u> <u>G</u>	Total	<u>L</u>	<u>U</u>	<u>G</u>	Total
Education 359 567 1,320 2,246	403	605 1,506	2,514	353	616	1,465	2,434
Percent of University Headcount 3.0% 2.7% 12.4% 5.1%		2.8% 13.5%	5.5%	3.1%	2.9%	13.5%	5.5%
Athletic Coaching	0	0 23	23	0	0	_34	34
Ed. Psych. & Learning Systems 0 0 473 473	0	0 544	544	0	0	555	555
Sport Management 223 268 179 670	215	305 232	752	208	300	224	732
Ed. Leadership & Policy Studies 0 0 326 326	0	0 343	343	0	0	319	319
School of Teacher Education 136 299 342 777	188	300 364	852	145	316	333	794
Engineering 671 1,215 311 2,197		,287 389	2,406	707	1,309	405	2,421
Percent of University Headcount 5.7% 5.9% 2.9% 5.0%		6.0% 3.5%	5.3%	6.2%	6.1%	3.7%	5.4%
Mechanical Engineering19133274597Civil & Environmental Eng.13827450462	222	352 73	647 529	237	366	76	679 540
sivil de Environmental Eng.	164	296 68 202 44	528 514	165	303 276	81 50	549 405
	178 27	292 44 105 109	514 241	169 32	276 94	50 105	495 231
Industrial & Manufacturing Eng.319578204Electrical & Computer Eng.12223264418	139	242 79	460	104	270	78	452
Materials Science Engineering	0	0 16	400	0	270	15	432
Entrepreneurship (Moran)22741733677Percent of University Headcount1.9%2.0%0.3%1.5%	195	357 27 1.7% 0.2%	579	189	315	33	537
Percent of University Headcount         1.9%         2.0%         0.3%         1.5%           Entrepreneurship         149         184         17         350	<b>1.6%</b> 131	208 21	<b>1.3%</b> 360	<b>1.6%</b> 131	<b>1.5%</b> 189	<b>0.3%</b> 29	<b>1.2%</b> 349
Retail Entrepreneurship 78 233 16 327	64	149 6	219	58	126	4	188
Fine Arts         341         602         285         1,228           200/         200/         200/         200/         200/	293	584 300	1,177	271	570	285	1,126
Percent of University Headcount2.9%2.7%2.8%Note: Section 2010201020102010		2.7% 2.7%	<i>2.6%</i>	<i>2.4%</i>	<i>2.7%</i>	<i>2.6%</i>	<i>2.5%</i>
Art         87         246         29         362           Art Education         0         0         96         96	100	225 27 0 109	352 109	86 0	221 0	26 109	333 109
Art Education         0         0         96         96           Art History         20         41         50         111	0 12	48 55	109	14	48	46	109
$\begin{array}{cccccccccccccccccccccccccccccccccccc$	37	48 55 38 15	90	33	48	40	87
Dance         42         42         10         100           Interior Design         73         117         12         202	65	105 9	179	55 67	43 87	15	169
Theatre         119         156         82         357	79	163 9 168 85	332	71	171	78	320
The Graduate School001616Percent of University Handsount0.0%0.0%0.2%0.0%	Moved to	College of Engi	neering	Moved	to College	of Engin	eering
Percent of University Headcount 0.0% 0.0% 0.2% 0.0%							
Hospitality (Dedman)         99         412         31         542	103	444 37	584	97	441	25	563
Percent of University Headcount 0.8% 2.0% 0.3% 1.2%		2.1% 0.3%	1.3%	0.8%	2.1%	0.2%	1.3%
Hospitality 99 412 31 542	93 10	392 37	522	89	372 69	25	486 77
Recreation & Tourism Management	10	52 0	62	8	69	0	//
Health & Human Sciences         540         1,224         154         1,918           Percent of University Headcount         4.6%         5.9%         1.5%         4.4%		1,179 180 5.5% 1.6%	1,846 <i>4.1%</i>	474 <i>4.1%</i>	1,086 <i>5.1%</i>	172 <i>1.6%</i>	1,732 <i>3.9%</i>
Human Development							
& Family Science 99 507 38 644	63	405 46	514	73	369	47	489
Nutrition & Integrative Physiology 441 717 116 1,274	424	774 134	1,332	401	717	125	1,243
Law 0 0 1,024 1,024	0	0 1,148	1,148	0	0	1,165	1,165
Percent of University Headcount         0         0         1,024         1,024		0.0% 10.3%	2.5%	0.0%	0.0%	1,103 <i>10.7%</i>	2.6%
	052		1 250		250		
Medicine         346         395         711         1,452           Percent of University Headcount         2.9%         1.9%         6.7%         3.3%	253 <i>2.1%</i>	381 718 <i>1.8% 6.4%</i>	1,352 <i>3.0%</i>	287 <i>2.5%</i>	350 1.6%	717 6.6%	1,354 <i>3.0%</i>
Health Sciences Interdisciplinary 346 395 33 774	253	381 38	672	287	350	39	676
Medicine non-MD 0 0 189 189	0	0 195	195	0	0	197	197
Medicine MD         0         0         107         107	0	0 485	485	0 0	0	481	481
Motion Picture Arts         34         70         65         169           Percent of University Headcount         0.3%         0.3%         0.6%         0.4%	38 0.3%	68 64 0.3% 0.6%	170 <i>0.4%</i>	39 <i>0.3%</i>	65 <i>0.3%</i>	60 0.6%	164 <i>0.4%</i>
Music         255         442         355         1,052           Percent of University Headcount         2.2%         2.1%         3.3%         2.4%	227 1.9%	463 350 2.2% 3.1%	1,040 <i>2.3%</i>	264 <i>2.3%</i>	423 <i>2.0%</i>	342 <i>3.1%</i>	1,029 <i>2.3%</i>
Percent of University Headcount         2.2%         2.1%         3.3%         2.4%           Music         236         367         345         948	<b>1.9%</b> 201	<b>2.2% 3.1% 3</b> 74 <b>3</b> 42	<b>2.3%</b> 917	<b>2.3%</b> 233	2.0% 324	3.1% 336	<b>2.5%</b> 893
Music         230         307         343         946           Music, Liberal Studies         19         75         10         104	201	89 8	123	235 31	924 99	550	136
				51		v	100

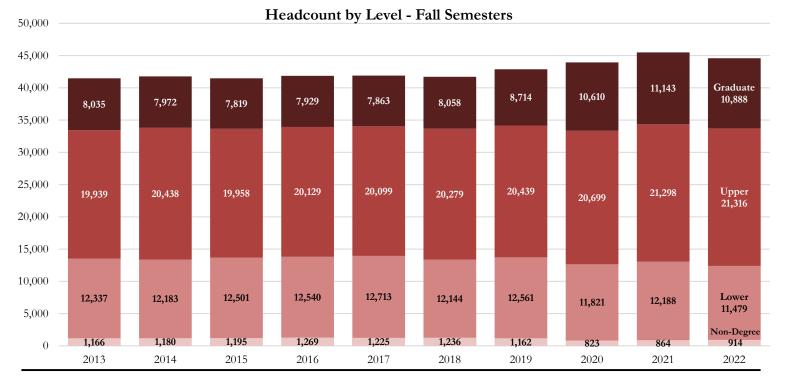
KEY: L – Undergraduate Lower; U – Undergraduate Upper; G – Graduate

### Headcount Summaries by Academic Department

		FALI	2020			FALL	2021			FALL	2022	
<u>College / Department</u> Nursing Percent of University Headcount	<u>L</u> 388 <i>3.3</i> %	<u>U</u> 272 1.3%	<u>G</u> 85 0.8%	<u>Total</u> 745 <i>1.7%</i>	<u>L</u> 381 <i>3.1</i> %	<u>U</u> 310 1.5%	<u>G</u> 108 1.0%	<u>Total</u> 799 <i>1.8%</i>	<u>L</u> 287 <i>2.5%</i>	<u>U</u> 404 1.9%	<u>G</u> 131 <i>1.2%</i>	<u>Total</u> 822 <i>1.8%</i>
Social Sciences & Public Policy Percent of University Headcount	1,021 <i>8.6%</i>	3,014 <i>14.6%</i>	836 7.9%	4,871 <i>11.1%</i>	1,194 <i>9.8%</i>	3,056 <i>14.3%</i>	929 <i>8.3%</i>	5,179 <i>11.4%</i>	1,042 <i>9.1%</i>	3,111 <i>14.6%</i>	906 <i>8.3%</i>	5,059 <i>11.3%</i>
African American Studies	0	7	0	7	0	5	0	5	1	4	0	5
Asian Studies	4	6	2	12	6	10	1	17	1	6	2	9
Demography	0	0	7	7	0	0	9	9	0	0	3	3
Economics	169	433	68	670	171	446	58	675	160	397	57	614
Geography	22	93	47	162	22	92	53	167	20	81	47	148
International Affairs	198	537	87	822	192	529	91	812	153	497	78	728
Latin American/Caribbean Studies	0	10	0	10	0	5	0	5	1	5	0	6
Political Science	454	885	97	1,436	570	882	117	1,569	499	943	96	1,538
School of Public Admin./Policy	0	0	295	295	0	0	371	371	0	0	395	395
Public Health	82	280	87	449	123	420	93	636	113	538	88	739
Russian & E. European Studies	0	0	3	3	2	0	2	4	0	2	3	5
Social Science	55	575	0	630	58	505	0	563	63	470	0	533
Sociology	37	188	48	273	50	162	45	257	31	168	47	246
Urban & Regional Planning	0	0	95	95	0	0	89	89	0	0	90	90
Social Work Percent of University Headcount	53 0.4%	178 <i>0.9%</i>	984 <i>9.3%</i>	1,215 <i>2.8%</i>	30 <i>0.2%</i>	155 <i>0.7%</i>	1,037 <i>9.3%</i>	1,222 <i>2.7%</i>	40 0.3%	123 0.6%	994 <i>9.1%</i>	1,157 <i>2.6%</i>
Undergraduate Studies Percent of University Headcount	1,120 <i>9.5%</i>	151 <i>0.7%</i>	0 0.0%	1,271 <i>2.9%</i>	1,151 <i>9.4%</i>	143 <i>0.7%</i>	0 0.0%	1,294 <i>2.8%</i>	1,072 <i>9.3%</i>	152 <i>0.7%</i>	0 0.0%	1,224 <i>2.7%</i>
<b>Total Degree Seeking</b> <i>Percent of University Headcount</i> Non-degree seeking Percent of University Headcount	11,821 100.0% 0 0.0%	<b>20,699</b> <i>100.0%</i> 0 0.0%	<b>10,610</b> <i>100.0%</i> <i>0</i> <i>0.0%</i>	<b>43,130</b> <i>98.1%</i> <i>823</i> <i>1.9%</i>	12,188 100.0% 0 0.0%	<b>21,298</b> <i>100.0%</i> <i>0</i> <i>0.0%</i>	11,143 100.0% 0 0.0%	<b>44,629</b> <i>98.1%</i> <i>864</i> <i>1.9%</i>	11,479 100.0% 0 0.0%	<b>21,316</b> <i>100.0%</i> <i>0</i> <i>0.0%</i>	<b>10,888</b> <i>100.0%</i> <i>0</i> <i>0.0%</i>	<b>43,683</b> <i>98.0%</i> <i>914</i> <i>2.0%</i>
University Totals	11,821	20,699	10,610	43,953	12,188	21 <b>,298</b>	11,143	45,493	0.078 11,479	21,316	10,888	44,597

KEY: L - Undergraduate Lower; U - Undergraduate Upper; G - Graduate

Online Resource: The headcount reports can be accessed online at: <u>http://ir.fsu.edu/enrollment.aspx/</u>



#### 52-Students

Florida State University - Office of Institutional Research - ir.fsu.edu

Source: Fall Preliminary Student Instruction Files (SIFP)

## Headcount Summaries by College, Fall Semesters

Degree Sought	<u>Fall 2018</u>	<u>Fall 2019</u>	<u>Fall 2020</u>	<u>Fall 2021</u>	<u>Fall 2022</u>	% Change 2018 to 2022
University Totals	41,717	42,876	43,953	45,493	44,597	6.9%
Bachelor's - Lower	12,144	12,561	11,821	12,188	11,479	-5.5%
Bachelor's - Upper	20,279	20,439	20,699	21,298	21,316	5.1%
Master's	4,213	4,778	6,487	6,997	6,844	62.4%
Specialist's	108	105	155	171	185	71.3%
Doctoral	2,686	2,751	2,866	2,916	2,880	7.2%
Juris Doctoral	575	600	613	574	498	-13.4%
Medical Doctoral Unclassified	476 1,236	480 1,162	489 823	485 864	481 914	1.1% -26.1%
	303	285	371	383	395	30.4%
College of Applied Studies Bachelor's - Lower	<b>505</b> 16	285 14	17	<b>383</b> 19	15	-6.3%
Bachelor's - Upper	202	160	205	177	168	-16.8%
Master's	85	111	149	157	152	78.8%
Doctoral	05		117	30	60	N/A
College of Arts & Sciences	10,456	10,694	10,764	11,277	11,219	7.3%
Bachelor's - Lower	2,947	3,188	3,131	3,417	3,188	8.2%
Bachelor's - Upper	5,767	5,736	5,818	6,043	6,204	7.6%
Master's	469	449	481	500	585	24.7%
Doctoral	1,273	1,321	1,334	1,317	1,242	-2.4%
College of Business	6,092	6,240	6,816	7,073	<b>6,891</b>	13.1%
Bachelor's - Lower	2,073	2,153	2,064	2,188	2,186	5.5%
Bachelor's - Upper	3,331	3,382	3,516	3,813	3,804	14.2%
Master's	642	660 45	1,186	1,029	861	34.1%
Doctoral	46	45	50	43	40	-13.0%
College of Communication & Information	2,218	2,289	2,494	2,523	2,495	12.5%
Bachelor's - Lower	547	546	571	535	506	-7.5%
Bachelor's - Upper	998	1,031	1,055	1,060	1,045	4.7%
Master's	597	642	787	849	870	45.7%
Specialist's	9	5	10	5	6	-33.3%
Doctoral	67	65	71	74	68	1.5%
College of Criminology & Criminal Justice	1,912	1,933	2,062	2,063	1,896	-0.8%
Bachelor's - Lower	526	543	584	544	462	-12.2%
Bachelor's - Upper	1,171	1,177	1,146	1,173	1,130	-3.5%
Master's Doctoral	158 57	159 54	274 58	296 50	260 44	64.4% -22.8%
College of Education	<b>1,797</b> 374	<b>1,965</b> 368	<b>2,246</b> 359	<b>2,514</b> 403	<b>2,434</b> 353	<b>35.4%</b> -5.6%
Bachelor's - Lower Bachelor's - Upper	534	563	567	403 605	616	-5.0%
Master's	384	516	693	847	797	107.6%
Specialist's	99	100	145	166	179	80.8%
Doctoral	406	418	482	493	489	20.4%
College of Entrepreneurship (Moran)	519	766	677	579	537	3.5%
Bachelor's - Lower	267	291	227	195	189	-29.2%
Bachelor's - Upper	252	467	417	357	315	25.0%
Master's	252	8	33	27	33	N/A
College of Engineering	2,097	2,123	2,197	2,406	2,421	15.5%
Bachelor's - Lower	667	688	671	730	707	6.0%
Bachelor's - Upper	1,169	1,169	1,215	1,287	1,309	12.0%
Master's	99	99	131	182	186	87.9%
Doctoral	162	167	180	207	219	35.2%
College of Fine Arts	1,212	1,257	1,228	1,177	1,126	-7.1%
Bachelor's - Lower	284	331	341	293	271	-4.6%
Bachelor's - Upper	633	631	602	584	570	-10.0%
Master's	221	221	213	219	210	-5.0%
Doctoral	74	74	72	81	75	1.4%

Degree Sought	<u>Fall 2018</u>	<u>Fall 2019</u>	<u>Fall 2020</u>	<u>Fall 2021</u>	Fall 2022	% Change 2018 to 2022
College of Hospitality (Dedman)	545	575	542	584	563	3.3%
Bachelor's - Lower	127	148	99	103	97	-23.6%
Bachelor's - Upper	418	427	412	444	441	5.5%
Master's			31	37	25	N/A
College of Health and Human Sciences	2,185	1,951	1,918	1,846	1,732	-20.7%
Bachelor's - Lower	593	576	540	487	474	-20.1%
Bachelor's - Upper	1,475	1,246	1,224	1,179	1,086	-26.4%
Master's	53	65	92	116	103	94.3%
Doctoral	64	64	62	64	69	7.8%
The Graduate School	12	14	16	-	-	N/A
Master's	0	1	4	-	-	N/A
Doctoral	12	13	12	-	-	N/A
College of Law	727	852	1,024	1,148	1,165	60.2%
Master's	152	252	411	574	667	338.8%
Juris Doctoral	575	600	613	574	498	-13.4%
College of Medicine	1 447	1 166	1,452	1,352	1,354	-6.4%
College of Medicine Bachelor's - Lower	<b>1,447</b> 572	<b>1,466</b> 428	<b>1,452</b> 346	253	<b>1,354</b> 287	- <b>6.4%</b> -49.8%
Bachelor's - Upper	251	428 353	395	233 381	350	39.4%
Master's	103	156	179	181	187	81.6%
Doctoral	45	49	43	52	49	8.9%
Medical Doctoral	476	480	489	485	481	1.1%
College of Motion Picture Arts	176	175	169	170	164	-6.8%
Bachelor's - Lower	30	36	34	38	39	30.0%
Bachelor's - Upper	74	69	70	68	65	-12.2%
Master's	72	70	65	64	60	-16.7%
College of Music	1,061	1,099	1,052	1,040	1,029	-3.0%
Bachelor's - Lower	284	303	255	227	264	-7.0%
Bachelor's - Upper	443	440	442	463	423	-4.5%
Master's	171	186	175	181	167	-2.3%
Doctoral	163	170	180	169	175	7.4%
College of Nursing	852	808	745	799	822	-3.5%
Bachelor's - Lower	523	487	388	381	287	-45.1%
Bachelor's - Upper	250	245	272	310	404	61.6%
Master's	5	0	0	0	0	-100.0%
Doctoral	74	76	85	108	131	77.0%
College of Social Sciences & Public Policy	4,684	4,655	4,871	5,179	5,059	8.0%
Bachelor's - Lower	1,018	1,054	1,021	1,194	1,042	2.4%
Bachelor's - Upper	3,046	2,979	3,014	3,056	3,111	2.1%
Master's	401	413	625	728	710	77.1%
Doctoral	219	209	211	201	196	-10.5%
College of Social Work	853	1,048	1,215	1,222	1,157	35.6%
Bachelor's - Lower	59	58	53	30	40	-32.2%
Bachelor's - Upper	169	194	178	155	123	-27.2%
Master's	601	770	958	1,010	971	61.6%
Doctoral	24	26	26	27	23	-4.2%
Special/Undecided	2,569	2,681	2,094	2,158	2,138	-16.8%
Bachelor's - Lower	1,237	1,349	1,120	1,151	1,072	-13.3%
Bachelor's - Upper	96	170	151	143	152	58.3%
Unclassified	1,236	1,162	823	864	914	-26.1%

## Headcount Summaries by College, Fall Semesters

Source: Fall Preliminary Student Instruction Files (SIFP)

## Degrees Awarded by Program: 2021-22 (Summer, Fall, Spring)

						0,	
<u>CIP Code - Degree Program</u> University Totals	Bachelor's 8,732	<u>Master's</u> 3,070	Doctoral 443	<u>Specialist</u> 51	<u>JD</u> 216	<u>MD</u> 119	<u>Total</u> 12,631
College of Applied Studies	55	61	0	0	0	0	116
Percent of All University Degrees	0.6%	2.0%	0.0%	0.0%	0.0%	0.0%	0.9%
090900 - Professional Communication	20	6	0	0	0	0	26
430107 - Public Safety & Security	35	0	0	0	0	0	35
430408 - Law Enforcement Intelligence 513804 - Nursing Anesthesia	0 0	31 24	0 0	0 0	0 0	0 0	31 24
College of Arts & Sciences	2,222	364	179	0	0	0	2,765
Percent of All University Degrees	25.5%	11.9%	40.4%	0.0%	0.0%	0.0%	21.9%
030104 - Environmental Science 050108 - Middle Eastern Studies	79 4	0	0 0	0 0	0 0	0 0	79
050108 - Middle Eastern Studies 050126 - Italian Studies	4	0 4	0	0	0	0	4 4
110101 - Computer Science	193	55	7	0	0	0	255
131205 - STEM Teaching	0	5	0	0	Ő	0	5
16.0102 - Linguistics	2	0	0	0	0	0	2
160399 - East Asian Languages & Cultures	11	5	0	0	0	0	16
160400 - Slavic	0	4	0	0	0	0	4
160402 - Russian	4	0	0	0	0	0	4
160501 - German	0	2	0	0	0	0	2
160901 - French 160902 - Italian	5	0 0	1 0	0 0	0 0	0 0	6 4
160905 - Spanish	4 8	6	0 4	0	0	0	4 18
161200 - Classics	10	5	4	0	0	0	10
161203 - Latin	0	1	0	0	0	0	1
230101 - English	274	14	17	0	0	0	305
231302 - Creative Writing	0	7	0	0	0	0	7
240103 - Interdisciplinary Humanities	60	0	0	0	0	0	60
260101 - Biological Sciences	345	15	13	0	0	0	373
260202 - Biochemistry	47	0	0	0	0	0	47
260206 - Molecular Biophysics 261102 - Biostatistics	0 0	0 5	1 6	0 0	0 0	0 0	1 11
261104 - Computational Biology (Biology)	1	0	0	0	0	0	1
261104 - Computational Biology (Comp. Sci.)	3	Ő	0	Ő	ŏ	Ő	3
261501 - Neuroscience	99	0	2	0	0	0	101
270101 - Mathematics	33	28	9	0	0	0	70
270501 - Statistics	48	25	19	0	0	0	92
303001 - Computational Science	14	9	1	0	0	0	24
307001 - Interdisciplinary Data Science	0	1	0	0	0	0	1
380101 - Philosophy 380201 - Religion	20 9	11 4	6 7	0 0	0 0	0 0	37 20
400401 - Meteorology	23	4 8	5	0	0	0	20 36
400501 - Chemistry	20	33	30	0	0	0	83
400599 - Chemical Science	7	0	0	0	Ő	Õ	7
400601 - Geology	11	4	4	0	0	0	19
400607 - Oceanography	0	15	4	0	0	0	19
400801 - Physics	10	52	21	0	0	0	83
400899 - Physical Science	8	0	0	0	0	0	8
420101 - Psychology	716	34	11	0	0	0	761
430403 - Cyber Criminology 450201 - Anthropology	14 25	0 6	0 0	0 0	0	0 0	14 31
521304 - Actuarial Science	47	0	0	0	0	0	47
540101 - History	68	5	7	ő	Ő	0	80
540104 - History & Philosophy of Science	0	1	0	0	0	0	1
College of Business	1,652	491	9	0	0	0	2,152
Percent of All University Degrees	18.9%	16.0%	2.0%	0.0%	0.0%	0.0%	17.0%
307102 - Business Analytics	0	20	0	0	0	0	20
520101 - Business Administration	15	306	9	0	0	0	330
520201 - Management	230	0	0	0	0	0	230
520301 - Accounting	177	45	0	0	0	0	222
520801 - Finance	549	38	0	0	0	0	587
521201 - Management Information Systems	98	16	0	0	0	0	114
521301 - Management Science 521401 - Marketing	0 426	47 0	0 0	0 0	0 0	0 0	47 426
521401 - Marketing 521501 - Real Estate	420 62	0	0	0	0	0	420 62
521701 - Risk Management & Insurance	95	19	0	0	0	0	114
					Ť		
College of Communication & Information Percent of All University Degrees	513 <i>5.9%</i>	326 <i>10.6%</i>	13 <i>2.9%</i>	2 <i>3.9</i>	0 0.0%	0 0.0%	854 <i>6.7%</i>
090702 - Communication & Digital Media Studies	197	32	<b>2.970</b> 0	<b>J.9</b> 0	0.070	0.070	229
090702 - Communication & Digital Media Studies	197	32	0	0	0	0	229

Degrees A	Awarded h	by Program:	2021-22 (	Summer,	Fall, Spring	)
		· / · 8-···	(	(,		/

8	8		•		-	87	
<u>CIP Code - Degree Program</u>	Bachelor's	Master's	Doctoral	<u>Specialist</u>	JD	MD	Total
College of Communication & Information (continued)		- 7	0	0	0	0	100
090900 - Professional Communication	66	57	0	0	0	0	123
090199 - Communication	0	0	5	0	0	0	5
110103 - Information Technology	167	66	0	0	0	0	223
110401 - Information	0	110	6	2	0	0	118
510204 - Communication Sciences & Disorders	83	61	2	0	0	0	146
College of Criminology & Criminal Justice	503	113	6	0	0	0	622
Percent of All University Degrees	5.8%	3.7%	1.4%	0.0%	0.0%	0.0%	4.9%
430104 - Criminology	480	113	6	0	0	0	559
430403 - Cyber Criminology	23	0	0	0	0	0	23
College of Education	263 <i>3.0%</i>	419 <i>13.7%</i>	88 <i>19.9%</i>	49	0	0 0.0%	819 6.59
Percent of All University Degrees				<i>96.1%</i>	0.0%		
130301 - Curriculum & Instruction	0	169	12	2	0	0	183
130401 - Educational Leadership & Policy	0	15	28	9	0	0	52
130406 - Higher Education	0	19	7	0	0	0	20
130501 - Instructional Systems	0	26	11	0	0	0	37
130603 - Measurement & Statistics	0	2	4	0	0	0	(
130901 - Foundations of Education	0	5	5	0	0	0	10
131001 - Special Education	13	0	0	0	0	0	1.
131009 - Visual Disabilities	11	0	0	0	0	0	1
131101 - Counseling & Human Systems	0	45	10	32	0	0	8
131101 - Educational Media Design	0	0	0	6	0	0	
131202 - Elementary Education	67	0	0	0	0	0	6
131305 - English Education	26	0	0	0	0	0	20
131314 - Athletic Coaching	0	1	0	0	0	0	-
131317 - Social Science Education	21	0	0	0	0	0	2
310504 - Sport Management	125	102	5	0	0	0	232
422806 - Educational Psychology	0	35	6	0	0	0	42
College of Engineering	388	81	25	0	0	0	494
Percent of All University Degrees	4.4%	2.6%	5.6%	0.0%	0.0%	0.0%	3.9%
140501 - Biomedical Engineering	40	2	4	0	0	0	40
140701 - Chemical Engineering	52	8	2	0	0	0	62
140801 - Civil Engineering	101	11	4	0	ů 0	0	110
140901 - Computer Engineering	33	0	0	0	0	0	33
141001 - Electrical Engineering	35	10	4	0	0	0	49
141901 - Mechanical Engineering	94	21	4	0	0	0	119
	0	21	4 0	0	0	0	22
142701 - Systems Engineering							
143501 - Industrial Engineering	33	4	4	0	0	0	4
401001 - Materials Science & Engineering	0	3	3	0	0	0	(
College of Entrepreneurship	192	26	0	0	0	0	218
Percent of All University Degrees	2.2%	0.8%	0.0%	0.0%	0.0%	0.0%	1.7%
190901 - Retail Entrepreneurship	95	10	0	0	0	0	105
520701 - Entrepreneurship	97	16	0	0	0	0	113
College of Fine Arts	236	85	8	0	0	0	329
Percent of All University Degrees	2.7%	2.8%	1.8%	0.0%	0.0%	0.0%	2.6%
131302 - Art Education	0	11	4	0	0	0	15
500301 - Dance	16	10	0	0	0	0	20
500408 - Interior Design	46	8	ů 0	0	ů 0	0	54
500501 - Theatre	52	14	0	0	0	0	60
500702 - Studio Art	99	14	0	0	0	0	11
	23	12	4	0	0	0	4
500703 - History & Criticism of Art			•			~	
501002 - Arts Administration - Art 512301 - Art Therapy	0 0	4 13	0 0	0 0	0 0	0 0	1
512301 - Art Therapy							
College of Hospitality	217	20	0	0	0	0	23
Percent of All University Degrees	2.5%	0.7%	0.0%	0.0%	0.0%	0.0%	1.99
520901 - Hospitality Administration	204	0	0	0	0	0	20-
520701 - Entrepreneurship	0	20	0 0	0	0	0	20
310301 - Recreation & Tourism Management	13	0		0	0	ě	13
College of Health & Human Sciences	523	57	17	0	0	0	59
Percent of All University Degrees	6.0%	1.9%	3.8%	0.0%	0.0%	0.0%	4.79
190101 - Human Sciences	0	0	5	0	0	0	
190701 - Human Development & Family Science	225	8	0	0	0	0	23

Florida State University - Office of Institutional Research - ir.fsu.edu

-8	8		`	•	) - I	8/	
<u>CIP Code - Degree Program</u>	Bachelor's	Master's	<b>Doctoral</b>	<u>Specialist</u>	JD	<u>MD</u>	Tota
College of Health & Human Sciences (continued)			_		0	0	
260908 - Exercise Physiology	166	34	7	0	0	0	20
510913 - Athletic Training	70	0	0	0	0	0	7
511505 - Marriage & Family Therapy	0	0	5	0	0	0	
513101 - Food & Nutrition	7	15	0	0	0	0	2
513102 - Dietetics	25	0	0	0	0	0	2
College of Law	0	186	0	0	216	0	40
Percent of All University Degrees	0.0%	6.1%	0.0%	0.0%	100.0%	0.0%	3.2
220101 - Law	0	0	0	0	216	0	2
220201 - Juris Master	0	165	Ő	Ő	0	0	10
220201 - Julis Master 220202 - American Law for Foreign Lawyers	0	6	0	0	0	0	1
220202 - Functional Law for Foreign Lawyers	0	14	0	0	0	0	
	0	14	0	0	0	0	
220207 - Environmental Law & Policy	0	1	0	0	0	0	
College of Medicine	106	57	8	0	0	119	2
Percent of All University Degrees	1.2%	1.9%	1.8%	0.0%	0.0%	100.0%	2.3
260102 - Biomedical Science	0	8	7	0	0	0	
261501 - Neuroscience	0	0	1	0	0	0	
510000 - Interdisciplinary Medical Sciences	106	0	0	0	0	0	1
510912 - Physician Assistant Studies	0	49	0	0	0	0	
511201 - Medicine	0	0	0	0	0	119	1
College of Motion Picture Arts	28	29	0	0	0	0	
Percent of All University Degrees	0.3%	0.9%	0.0%	0.0%	0.0%	0.0%	0.5
500504 - Motion Picture Arts Writing	0.570	6	0.070	0	0.070	0.070	0.0
500602 - Motion Picture Arts	28	23	0	Ő	0	0	
College of Music	164	112	32	0	0	0	3
Percent of All University Degrees	<i>1.9%</i>	3.7%	7.2%	0.0%	0.0%	0.0%	2.4
131312 - Music Education	50	47	10	0	0.070	0.070	1
							1
500901 - Music (Liberal Arts)	50	6	0	0	0	0	
500903 - Music Performance	51	30	17	0	0	0	
500904 - Music Theory & Composition	3	5	0	0	0	0	
500905 - Musicology	0	4	5	0	0	0	
501002 - Arts Administration - Music	0	8	0	0	0	0	
512305 - Music Therapy	10	11	0	0	0	0	
590908 - Opera Production	0	1	0	0	0	0	
College of Nursing	69	0	26	0	0	0	
Percent of All University Degrees	0.8%	0.0%		0.0%	0.0%	0.0%	0.8
513801 - Nursing	69	0	0	0	0	0	010
513818 - Nursing Practice	0	0 0	26	Ő	Ő	Ő	
-							
College of Social Sciences & Public Policy	1,501	271	29	0	0	0	1,8
Percent of All University Degrees	17.2%	8.8%	6.5%	0.0%	0.0%	0.0%	14.2
030101 - Environment & Society	39	0	0	0	0	0	
040301 - Urban & Regional Planning	0	25	1	0	0	0	
050103 - Asian Studies	3	1	0	0	0	0	
050134 - Latin American & Carib. Studies	4	0	0	0	0	0	
050201 - African American Studies	4	0	0	0	0	0	
440401 - Public Administration	0	70	3	0	0	0	
450101 - Interdisciplinary Social Science	273	0	0	0	0	0	2
450501 - Demography	0	4	0	0	0	0	
450601 - Economics	233	12	7	0	0	0	2
450602 - Applied Economics	0	22	0	Ő	Ő	Ő	-
450701 - Geography	15	4	7	Ő	0	Ő	
450702 - Geographic Information Science	0	8	0	0	0	0	
450901 - International Affairs	250	33	0	0	0	0	2
451001 - Political Science	387	46	6 F	0	0	0	4
451101 - Sociology	103	6	5	0	0	0	1
512201 - Public Health	190	40	0	0	0	0	2
College of Social Work	100	372	3	0	0	0	4
Percent of All University Degrees	1.1%	<i>12.1%</i>	0.7%	0.0%	0.0%	0.0%	3.8
	100	0	3	0	0	0	1
440701 - Social Work 511503 - Social Work (Clinical)	100 0	0 372	0	0	0	0	3

	<u>2016-17</u>	<u>2017-18</u>	<u>2018-19</u>	<u>2019-20</u>	<u>2020-21</u>	<u>2021-22</u>	6 Year <u>Change</u>
University Total	11,515	11,721	11,386	11,991	12,036	12,631	9.7%
Baccalaureate	8,633	8,797	8,650	8,870	8,828	8,732	1.1%
Master's	2,078	2,117	1,962	2,325	2,408	3,070	47.6%
Specialist	58	53	44	50	53	51	-12.1%
Doctorate	417	448	446	439	410	443	6.2%
Juris Doctorate	213	197	170	192	218	216	1.4%
Medical Doctorate	116	109	114	115	119	119	2.6%
College of Applied Studies	106	120	116	107	109	116	9.4%
Percent of All University Degrees	0.9%	1.0%	1.0%	0.9%	0.9%	0.9%	
Baccalaureate	77	94	87	78	65	55	-28.6%
Master's	29	26	29	29	44	61	110.3%
College of Arts & Sciences	2,683	2,847	2,687	2,891	2,721	2,765	3.1%
Percent of All University Degrees	23.3%	24.3%	23.6%	24.1%	22.6%	21.9%	
Baccalaureate	2,210	2,290	2,238	2,365	2,246	2,222	0.5%
Master's	292	367	282	341	294	364	24.7%
Doctorate	181	190	167	185	181	179	-1.1%
College of Business	1,986	2,084	1,986	1,952	1,962	2,152	8.3%
Percent of All University Degrees	17.2%	17.8%	17.4%	16.3%	16.3%	17.0%	
Baccalaureate	1,709	1,762	1,641	1,587	1,633	1,652	-3.4%
Master's	268	318	329	356	326	491	83.2%
Doctorate	200	4	16	9	320	9	0.0%
College of Communication & Information	791	805	717	825	805	854	8.0%
Percent of All University Degrees	6.9%	6.9%	6.3%	6.9%	6.7%	6.8%	0.070
Baccalaureate	553	552	482	555	493	513	-7.2%
Master's	224	245	224	252	298	326	45.5%
Specialist	224	243	1	3	298	2	43.370
Doctorate	12	2 6	10	15	11	13	8.3%
College of Criminology & Criminal Justice	566	600	571	592	595	622	9.9%
Percent of All University Degrees	4.9%	5.1%	5.0%	4.9%	4.9%	4.9%	
Baccalaureate	480	514	496	496	514	503	4.8%
Master's	83	77	62	89	78	113	36.1%
Doctorate	3	9	13	7	3	6	100.0%
College of Education	690	634	584	693	692	819	18.7%
Percent of All University Degrees	6.0%	5.4%	5.1%	5.8%	5.7%	6.5%	
Baccalaureate	301	253	252	260	247	263	-12.6%
Master's	283	261	217	323	332	419	48.1%
Specialist	56	51	43	47	50	49	-12.5%
Doctorate	50	69	72	63	63	88	76.0%
College of Engineering	460	456	537	478	422	494	7.4%
Percent of All University Degrees	4.0%	3.9%	4.7%	4.0%	3.5%	3.9%	
Baccalaureate	363	364	396	372	331	388	6.9%
Master's	70	62	98	72	68	81	15.7%
Doctorate	27	30	43	34	23	25	-7.4%
College of Entrepreneurship			201	257	232	218	N/A
Percent of All University Degrees			1.8%	2.1%	1.9%	1.7%	27/1
Baccalaureate			201	257	226	192	N/A
Master's					6	26	N/A
College of Fine Arts	382	355	353	324	358	329	-13.9%
Percent of All University Degrees	<i>3.3%</i>	<i>3.0%</i>	<i>3.1%</i>	<i>2.7%</i>	<i>3.0%</i>	<b>2.6%</b>	14 007
Baccalaureate	277	250	244	233	263	236	14.8%
Master's	101	91 14	100	84	87	85	-15.8%
Doctorate	4	14	9	7	8	8	100.0%

	<u>2016-17</u>	<u>2017-18</u>	<u>2018-19</u>	<u>2019-20</u>	<u>2020-21</u>	<u>2021-22</u>	6 Year <u>Change</u>
The Graduate School	2	0	1	0	-	-	N/A
Percent of All University Degrees	3	5	3	2	-	-	
Master's	2	0	1	0	-	_	N/A
Doctorate	3	5	3	2	_	_	N/A
Doctorate	5	5	5	2			1,1,11
College of Health and Human Sciences	786	784	623	591	623	597	-24.0%
Percent of All University Degrees	6.8%	6.7%	5.5%	4.9%	5.2%	4.7%	
Baccalaureate	737	733	590	556	575	523	-29.0%
Master's	33	40	24	20	35	57	72.7%
Doctorate	16	11	9	15	13	17	6.3%
College of Hospitality	14	69	174	227	232	237	1,592.9%
Percent of All University Degrees	0.1%	0.6%	1.5%	1.9%	1.9%	1.9%	<b>,</b>
Baccalaureate	14	69	174	227	232	217	1,450.0%
Master's						20	N/A
College of Law	230	216	196	272	347	402	74.8%
Percent of All University Degrees	2.0%	1.8%	190	2.3%	2.9%	402 <i>3.2%</i>	17.0/0
Master's	17	1.070	26	80	129	186	994.1%
Juris Doctorate	213	197	170	192	218	216	1.4%
	124	100	160	2.40	205	200	11 ( 10/
College of Medicine	134	128	160	249	325	290	116.4%
Percent of All University Degrees	1.2%	1.1%	<i>1.4%</i>	<i>2.1%</i>	<i>2.7%</i>	<b>2.3%</b>	$\mathbf{N}^{T} / \mathbf{A}$
Baccalaureate	10	5	29	81	137	106	N/A
Master's	13	10	13	48	62	57	338.5%
Doctorate	5	4	4	5	7	8	60.0%
Medical Doctorate	116	109	114	115	119	119	2.6%
College of Motion Picture Arts	50	57	57	61	59	57	14.0%
Percent of All University Degrees	0.4%	0.5%	0.5%	0.5%	0.5%	0.5%	
Baccalaureate	26	28	26	30	28	28	7.7%
Master's	24	29	31	31	31	29	20.8%
College of Music	300	276	268	285	262	308	2.7%
Percent of All University Degrees	2.6%	2.4%	2.4%	2.4%	2.2%	2.4%	
Baccalaureate	160	140	133	140	130	164	2.5%
Master's	94	81	98	111	80	112	19.1%
Doctorate	46	55	37	34	52	32	-30.4%
College of Nursing	136	153	142	127	126	95	-30.1%
Percent of All University Degrees	1.2%	1.3%	1.2%	1.1%	1.0%	0.8%	-30.170
Baccalaureate	104	115	113	104	107	69	-33.7%
Master's	13	113	5	0	0	0	-100.0%
Doctorate	19	26	24	23	19	26	36.8%
Callege of Castal Calagory 9 D 111; D 1	1 010	1.01	1 701	1 700	1 750	1 0.04	1 00/
College of Social Sciences & Public Policy	1,819 <i>15.8%</i>	1,815 <i>15.5%</i>	1,721 <i>15.1%</i>	1,700 <i>14.2%</i>	1,759 <i>14.6%</i>	1,801 <i>14.2%</i>	-1.2%
<b>Percent of All University Degrees</b> Baccalaureate	1,518	1 <b>5.5%</b> 1,529	1,479		1 <b>4.0%</b> 1,504	1 <b>4.2%</b> 1,501	-1.2%
Master's	262		204	1,425	231	271	-1.27%
Doctorate	262 39	264 22	204 38	238 37	231 24	271 29	-25.6%
		048		250			
College of Social Work Percent of All University Degrees	377 <i>3.3%</i>	317 <i>2.7%</i>	289 <i>2.5%</i>	358 <i>3.0%</i>	407 <i>3.4%</i>	475 3.8%	26.0%
Baccalaureate	<b>3.3%</b> 104	<b>2.7%</b> 99	<b>2.370</b> 69	104	<b>9</b> 7	100	-3.8%
Master's	104 270	215	219	104 251	307	372	-3.8% 37.8%
Doctorate	3	3	1	3	3	3	0.0%

## Degrees Awarded by College by Year (Summer, Fall, Spring)

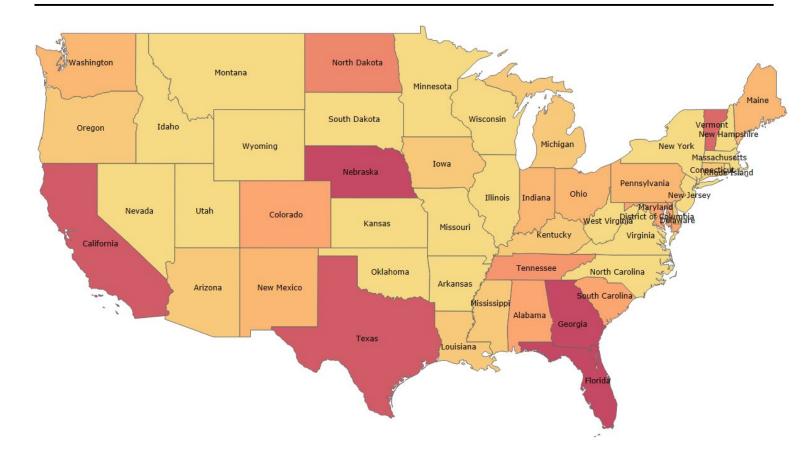
Online Resource: The degrees awarded reports can be accessed online at http://ir.fsu.edu/degreesawarded.aspx

### **Enrollment History**

	Fall Terms Since 1905												
Year	<u>Undergraduate</u>	<u>Graduate</u>	Other	Total	Year	<u>Undergraduate</u>	<u>Graduate</u>	<u>Other</u>	Total				
1905	60	0	144	204	1965	10,576	2,177	447	13,200				
1906	54	0	166	220	1966	11,395	2,558	366	14,319				
1907	53	6	181	240	1967	11,817	3,167	218	15,202				
1908	64	5	188	257	1968	12,443	3,611	249	16,303				
1909	64	0	209	273	1969	13,054	3,679	287	17,020				
1910	86	2	192	280	1970	12,863	3,813	316	16,992				
1911	131	1	183	315	1971	13,729	3,905	733	18,367				
1912	146	5	227	378	1972	14,367	4,009	784	19,160				
1913	114	12	264	390	1973	14,935	3,940	1,515	20,390				
1914	110	7	268	385	1974	15,314	4,123	1,600	21,037				
1915	143	6	402	551	1975	15,685	4,171	1,808	21,664				
1916	159	3	457	619	1976	15,859	4,101	1,644	21,604				
1917	236	1	322	559	1977	15,350	4,137	1,412	20,899				
1918	321	1	276	598	1978	15,182	4,241	1,628	21,051				
1919	367	2	293	662	1979	15,593	4,151	1,717	21,461				
1920	357	1	307	665	1980	16,653	4,314	1,457	22,424				
1921	419	1	225	645	1981	16,972	4,286	1,105	22,363				
1922	694	7	76	777	1982	16,554	4,222	1,244	22,020				
1923	873	0	91	964	1983	15,871	4,071	1,123	21,065				
1924	1,108	0	100	1,208	1984	16,035	4,105	1,180	21,320				
1925	1,296	3	98	1,397	1985	16,151	4,191	1,416	21,758				
1926	1,272	5	84	1,361	1986	17,071	4,319	1,748	23,138				
1927	1,418	3	13	1,434	1987	18,062	4,352	1,577	23,991				
1928	1,563	12	19	1,594	1988	19,851	4,759	1,415	26,025				
1929	1,603	10	29	1,642	1989	21,300	5,182	1,595	28,077				
1930	1,709	10	68	1,787	1990	21,341	5,424	1,562	28,327				
1931	1,697	10	66	1,773	1991	21,300	5,512	1,795	28,607				
1932	1,740	18	34	1,792	1992	21,116	5,758	1,638	28,512				
1933	1,510	13	37	1,560	1993	21,318	5,715	1,636	28,669				
1934	1,574	16	37	1,627	1994	22,202	5,649	1,779	29,630				
1935	1,670	13	58	1,741	1995	22,554	5,856	1,858	30,268				
1936	1,759	14	50	1,823	1996	22,408	5,929	1,927	30,264				
1937	1,780	20	50	1,850	1997	22,850	5,903	1,766	30,519				
1938	1,784	30	56	1,870	1998	23,875	5,685	1,633	31,193				
1939	1,958	30	56	2,044	1999	25,146	6,215	1,966	33,327				
1940	1,946	27	56	2,029	2000	26,422	6,367	1,688	34,477				
1941	1,956	32	46	2,034	2001	27,125	6,317	2,020	35,462				
1942	1,841	21	69	1,931	2002	28,740	6,605	1,338	36,683				
1943	1,999	16	64	2,079	2003	29,297 20.015	6,851	1,180	37,328				
1944 1945	2,177	20 16	68 65	2,265	2004	30,015	7,456	1,415	38,886				
1945	2,501	19		2,582	2005	30,418 31,058	7,926 8,174	1,308	39,652 40,474				
1946 1947*	2,528 3,870	19	36 41	2,583 4,015	2006 2007	31,508	8,529	1,242 1,028	40,474 41,065				
1947	4,738	305	100	5,143	2007	29,644	8,370	1,028	39,136				
1948	5,014	515	80	5,609	2008	30,457	8,557	1,122	40,255				
1949	4,537	779	165	5,481	2009	31,005	8,511	1,322	40,233				
1950	4,532	778	166	5,476	2010	31,851	8,486	1,373	41,710				
1952	3,825	874	150	4,849	2011	31,943	8,155	1,203	41,301				
1953	3,899	847	282	5,028	2012	32,276	8,035	1,166	41,477				
1954	4,578	819	253	5,650	2013	32,621	7,972	1,180	41,773				
1955	5,304	819	292	6,415	2015	32,459	7,819	1,195	41,473				
1956	5,838	861	283	6,982	2015	32,669	7,929	1,269	41,867				
1957	6,037	888	278	7,203	2010	32,812	7,863	1,225	41,900				
1958	6,195	1,080	240 240	7,515	2017	32,423	8,058	1,225	41,717				
1959	6,714	1,194	271	8,179	2019	33,000	8,714	1,162	42,876				
1960	7,365	1,335	319	9,019	2020	32,520	10,610	823	43,953				
1961	7,985	1,432	418	9,835	2020	33,486	11,143	864	45,493				
1962	8,466	1,577	348	10,391	2022	32,795	10,888	914	44,597				
1963	9,020	1,669	372	11,061		,	-,		,27 /				
1964	9,760	2,008	367	12,135									
	~	-		-									

\*FSU returned to a co-educational institution in 1947 after having been a women's college since 1905. Source: Office of Institutional Research Internal Files (taken from FSCW catalogues and FSU Fact Books)

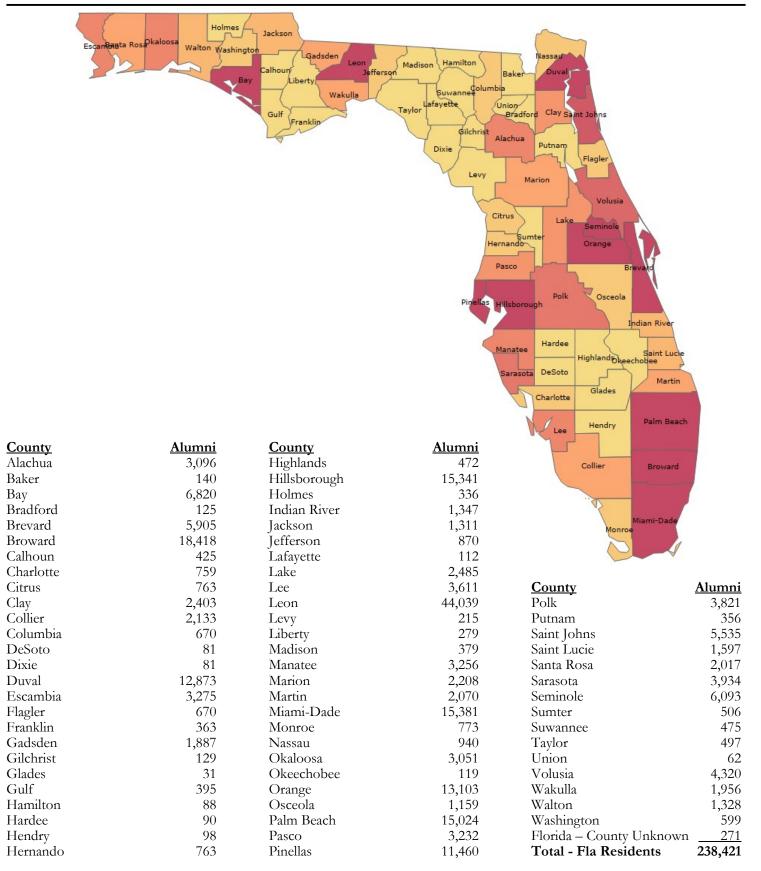
Residence of Alumni by State



<u>State</u>	<u>Alumni</u>	<u>State</u>	<u>Alumni</u>	<u>State</u>	<u>Alumni</u>
Alabama	4,176	Maryland	3,722	South Carolina	4,250
Alaska	253	Massachusetts	2,269	South Dakota	112
Arizona	1,920	Michigan	1,610	Tennessee	4,939
Arkansas	682	Minnesota	933	Texas	9,603
California	9,249	Mississippi	1,002	Utah	680
Colorado	4,431	Missouri	1,312	Vermont	274
Connecticut	1,244	Montana	303	Virginia	7,733
Delaware	340	Nebraska	315	Washington	2,499
District of Columbia	1,146	Nevada	812	West Virginia	352
Florida	238,421	New Hampshire	478	Wisconsin	955
Georgia	22,567	New Jersey	2,652	Wyoming	146
Hawaii	441	New Mexico	641		
Idaho	338	New York	5,896	Military APO/FPO/DPO	503
Illinois	3,164	North Carolina	10,594	Guam	20
Indiana	1,277	North Dakota	136	Puerto Rico	213
Iowa	397	Ohio	2,422	U.S. Virgin Islands	70
Kansas	597	Oklahoma	630	Foreign	1,750
Kentucky	1,271	Oregon	1,323	State/Country Unknown	23,195
Louisiana	1,604	Pennsylvania	2,902	Deceased	30,848
Maine	446	Rhode Island	333	Total - All Alumni	422,606

Source: Florida State University Alumni Association – May 2023

### Residence of Alumni by Florida County



Source: Florida State University Alumni Association – May 2023

### Panama City Campus Student Headcount Enrollment, Fall Semesters

The Panama City Campus of Florida State University began operations in 1967 when three universities started offering courses to area students. The University of West Florida was assigned to administer the campus in 1971, and that administrative responsibility was transferred to Florida State University in July 1982. The Bay County Commission donated a 26 acre waterfront site for constructing new campus facilities to replace buildings loaned by the Bay County School Board and Gulf Coast Community College. Construction of the new campus facilities began in 1983, and the new buildings were ready for use during the 1987 spring semester. The College of Applied Studies makes its home at the FSU-Panama City campus.

The Panama City campus is served by over 45 faculty, plus additional faculty who travel from the Tallahassee campus. <u>https://pc.fsu.edu/Faculty-Staff</u>.

		Stu	ident H	eadcoun	t Enrollı	ment						
		FALI	2020				2021		1		2022	
College / Department	<u>L</u>	$\frac{U}{202}$	<u>G</u>	Total	<u>L</u>	<u>U</u>	<u>G</u>	<u>Total</u>		<u>U</u>	<u>G</u>	Total
Applied Studies	17 <i>23.6%</i>	203 <i>30.7%</i>	149 <i>59.4%</i>	369 <i>36.8%</i>	17 <i>10.5%</i>	176 <i>27.7%</i>	187 <i>57.4%</i>	380 <i>33.2%</i>	13 <i>13.0%</i>	168 <i>25.6%</i>	211 <i>59.4%</i>	392 <i>34.2%</i>
<b>Percent of Panama City Headcount</b> Financial Planning	23.070	30.770	39.470	30.070	10.570	21.170	57.470	JJ.270	13.0%	<b>25.0%</b> 1	<b>39.470</b> 0	<b>34.270</b> 2
Nurse Anesthesia	0	0	78	78	0	0	84	84	0	0	<b>9</b> 0	90
Professional Communication	4	58	6	68	7	63	17	87	2	56	35	93
Public Safety & Security	9	102	65	176	10	109	86	205	10	109	86	205
Recreation, Tourism & Events	4	43	0	47	0	4	0	4	0	2	0	2
Arts & Sciences	12	205	30	247	32	198	31	261	24	218	36	278
Percent of Panama City Headcount	16.7%	<i>31.0%</i>	12.0%	<i>24.7%</i>	<i>19.8%</i>	<i>31.1%</i>	9.5%	22.8%	24.0%	<i>33.2%</i>	10.1%	<b>24.2%</b>
Computer Science History	5 1	149 0	$\begin{array}{c} 0\\ 0\end{array}$	154 1	12 1	152 0	0	164 1	8	165 0	0	173 0
Psychology	6	56	30	92	19	46	31	96	16	53	36	105
Business	7	61	0	68	14	65	0	79	9	68	0	77
Percent of Panama City Headcount	9.7%	9.2%	0.0%	6.8%	8.6%	10.2%	0.0%	6.9%	9.0%	10.4%	0.0%	6.7%
Accounting	2	22	0	24	6	22	0	28	0	18	0	18
Business Administration	5	39	0	44	8	43	0	51	9	50	0	59
Criminology	0	0	1	1	0	0	0	0	0	0	0	0
Percent of Panama City Headcount	0.0%	0.0%	0.4%	0.1%	0.0%	0.0%	0.0%	0.0%	0.0%	0.0%	0.0%	0.0%
Education	2	40	9	51	5	45	14	64	2	46	11	59
Percent of Panama City Headcount	2.8%	6.1%	3.6%	5.1%	3.1%	7.1%	4.3%	5.6%	2.0%	7.0%	3.1%	5.1%
School of Teacher Education	2 0	40 0	9 0	51 0	5	45 0	14 0	64 0	2 0	45 1	11 0	58 1
Sports Management		, in the second s	Ť	Ť	Ť			, in the second s	-		, in the second s	-
Engineering	16	91	48	155	21 <i>13.0%</i>	83	76	180	17	85	79	181
<i>Percent of Panama City Headcount</i> Civil & Environmental Engineering	<b>22.2%</b> 4	<b>13.8%</b> 31	<b>19.1%</b> 2	<b>15.5%</b> 37	13.0% 7	<b>13.1%</b> 28	<b>23.3%</b> 2	<b>15.7%</b> 37	<b>17.0%</b> 6	<b>13.0%</b> 29	<b>22.3%</b> 3	<b>15.8%</b> 38
Electrical & Computer Engineering	5	40	1	46	5	37	5	47	3	35	5	43
Industrial & Manufacturing Eng.	0	0	45	45	0	0	69	69	0	0	71	71
Mechanical Engineering	7	20	0	27	9	18	0	27	8	21	0	29
Entrepreneurship (Moran)	0	8	0	8	1	12	0	13	1	11	0	12
Percent of Panama City Headcount	0.0%	1.2%	0.0%	0.8%	0.6%	1.9%	0.0%	1.0%	1.0%	1.7%	0.0%	1.0%
Health & Human Sciences	0	0	0	0	0	0	0	0	1	1	0	2
Percent of Panama City Headcount	0.0%	0.0%	0.0%	0.0%	0.0%	0.0%	0.0%	0.0%	1.0%	0.2%	0.0%	0.2%
Nutrition, Food & Exercise Sciences	0	0	0	0	0	0	0	0	1	1	0	2
Hospitality (Dedman)	0	5	0	5	0	8	0	8	1	5	0	6
Percent of Panama City Headcount	0.0%	0.8%	0.0%	0.5%	0.0%	1.3%	0.0%	0.7%	1.0%	0.8%	0.0%	0.5%
Social Sciences & Public Policy	1	31	0	32	2	28	0	30	5	40	0	45
Percent of Panama City Headcount	1.4%	4.7%	0.0%	3.2%	1.2%	4.4%	0.0%	2.6%	5.0%	6.1%	0.0%	3.9%
Aging and Public Policy	0	0	0	0	1	3	0	4	2	16	0	18
Social Science	1	31	0	32	1	25	0	26	3	24	0	27
Social Work	0	16	14	30	0	14	18	32	0	13	18	31
Percent of Panama City Headcount	0.0%	2.4%	5.6%	3.0%	0.0%	2.2%	5.5%	2.8%	0.0%	2.0%	5.1%	2.7%
Undecided	17	1	0	18	70	7	0	77	27	1	0	28
Percent of Panama City Headcount	23.6%	0.2%	0.0%	1.8%	43.2%	1.1%	0.0%	6.7%	27.0%	0.2%	0.0%	2.4%
Total Degree Seeking Percent of Panama City Headcount	72 100.0%	661 <i>100.0%</i>	251 <i>100.0%</i>	984 <i>98.2%</i>	162 <i>100.0%</i>	636 <i>100.0%</i>	326 100.0%	1,124 <i>98.2%</i>	100 <i>100.0%</i>	656 <i>100.0%</i>	355 <i>100.0%</i>	1,111 <i>96.9%</i>
Non-degree seeking	0	0	0	18	0	0	0	21	0	0	0	36
Percent of Panama City Headcount	0.0%	0.0%	0.0%	1.8%	0.0%	0.0%	0.0%	1.8%	0.0%	0.0%	0.0%	3.1%
PANAMA CITY TOTALS	72	661	251	1,002	162	636	326	1,145	100	656	355	1,147

KEY: L-Undergraduate Lower; U-Undergraduate Upper; G-Graduate

# 

				Oligino	I Studel	113					
Nation	Fall <u>2020</u>	Fall <u>2021</u>	Fall <u>2022</u>	<u>State</u>	Fall <u>2020</u>	Fall <u>2021</u>	Fall <u>2022</u>	Florida <u>County</u>	Fall <u>2020</u>	Fall <u>2021</u>	Fall <u>2022</u>
Argentina	0	1	0	Alabama	17	16	25	Alachua	8	8	6
Bangladesh	1	1	1	Alaska	0	1	0	Bay	430	458	456
Barbados	0	0	1	Arkansas	3	3	3	Brevard	10	15	19
Belarus	0	0	1	Arizona	0	0	4	Broward	14	26	25
Brazil	1	2	2	California	5	7	4	Calhoun	6	9	16
Bulgaria	1	1	1	Colorado	7	5	2	Citrus	2	2	4
Canada	3	2	4	Connecticut	2	5	2	Clay	6	5	6
Chile	1	1	0	Florida	885	972	997	Collier	3	7	6
China	2	2	1	Georgia	22	28	25	Columbia	0	1	2
Colombia	1	2	2	Hawaii	2	4	0	Miami-Dade	14	17	17
Cuba	0	1	0	Idaho	2	2	1	Duval	17	17	20
Egypt	1	2	2	Illinois	1	4	3	Escambia	7	9	10
France	0	1	0	Indiana	0	0	1	Flagler	1	3	2
Germany	0	1	1	Kansas	1	1	2	Franklin	2	5	4
Ghana	0	0	1	Kentucky	4	4	2	Gadsden	1	0	3
Haiti	0	1	0	Louisiana	3	2	1	Gulf	14	10	13
Honduras	1	1	2	Maryland	5	7	2	Hendry	0	10	13
India	1	1 0	1	Massachusetts	1	2	2	Hernando	3	2	2
	-	0	1		2		2 4		29	29 29	
Italy .	0			Michigan		4		Hillsborough			24
Jamaica	1	3	4	Minnesota	1	1	2	Holmes	8	5	14
Jordan	1	1	0	Missouri	2	5	2	Indian River	3	4	2
Kazakhstan	0	0	0	Nevada	1	0	0	Jackson	24	31	30
Korea	0	1	2	New Hampshire	0	1	1	Lafayette	0	0	1
Mexico	3	4	3	New Jersey	1	4	4	Lake	1	3	7
Moldova	1	0	1	New Mexico	1	0	0	Lee	8	11	14
Morocco	0	0	1	New York	3	12	5	Leon	58	55	47
Nigeria	0	1	0	North Carolina	3	10	8	Liberty	4	3	2
Pakistan	1	1	2	Ohio	3	4	6	Madison	0	1	1
Panama	1	0	0	Oklahoma	0	0	0	Manatee	6	6	5
Peru	1	1	2	Pennsylvania	1	4	3	Marion	4	6	3
Philippines	2	4	3	Rhode Island	0	0	2	Martin	3	3	3
Russia	2	1	1	South Carolina	2	2	4	Monroe	2	2	0
Thailand	0	1	0	Tennessee	1	3	2	Nassau	1	0	1
Turkey	2	0	0	Texas	7	9	7	Okaloosa	34	31	34
Ukraine	2	5	1	Utah	0	2	1	Okeechobee	1	1	0
USA	967	1,099	1,103	Vermont	0	0	1	Orange	22	25	30
Uruguay	1	1	1	Virginia	5	5	3	Osceola	4	4	5
Uzbekistan	1	1	0	Washington	1	2	1	Palm Beach	10	23	22
Venezuela	2	1	2	Wisconsin	0	2	1	Pasco	5	5	6
Vietnam	1	0	0	Non-USA	8	12	14	Pinellas	13	13	11
Total	1,002	1,145	1,147	Total	1,002	1,145	1,147	Polk	6	9	6
								Santa Rosa	6	4	13
								Sarasota	2	5	6
								Seminole	5	9	8
								St. Johns	3	4	4
								St. Lucie	2	1	1
								Sumter	1	1	1
								Suwannee	0	1	1
								Union	1	0	0
								Volusia	3	7	4
								Wakulla	2	0	3
								Walton	49	47	50
								Washington	27	28	26
								Non-Florida	109	161	137
								Non-USA	8	12	13
								Total	1,002	1,145	1,147
								•	,	,	,

Source: Fall Preliminary Student Instruction Files (SIFP)

By College	2	<u>018</u>	2	<u>019</u>	2	020	2	<u>021</u>	2	<u>022</u>
Applied Studies	299	30.8%	316	34.1%	369	36.8%	380	33.2%	392	34.2%
Arts & Sciences	291	30.0%	248	26.8%	247	24.7%	261	22.8%	278	24.2%
Business	78	8.0%	73	7.9%	68	6.8%	79	6.9%	77	6.7%
Criminology	0	0.0%	0	0.0%	1	0.1%	0	0.0%	0	0.0%
Education	19	2.0%	31	3.3%	51	5.1%	64	5.6%	59	5.1%
Engineering	118	12.2%	132	14.3%	155	15.5%	180	15.7%	181	15.8%
Entrepreneurship (Moran)	14	1.4%	12	1.3%	8	0.8%	13	1.1%	12	1.0%
Fine Arts	1	0.1%	0	0.0%	0	0.0%	0	0.0%	0	0.0%
Hospitality (Dedman)	4	0.4%	11	1.2%	5	0.5%	8	0.7%	6	0.5%
Health & Human Sciences	0	0.0%	0	0.0%	0	0.0%	0	0.0%	2	0.2%
Social Sci. and Public Policy	43	4.4%	32	3.5%	32	3.2%	30	2.6%	45	3.9%
Social Work	26	2.7%	26	2.8%	30	3.0%	32	2.8%	31	2.7%
Special/Undecided	78	8.0%	45	4.8%	36	3.6%	98	8.6%	64	5.5%
Total	971	100.0%	926	100.0%	1,002	100.0%	1,145	100.0%	1,147	100.0%
By Gender	2	018	2	019	2	020	2	021	2	022
Female	491	50.6%	479	51.7%	520	51.9%	627	54.8%	621	54.1%
Male	<u>480</u>	49.4%	<u>447</u>	48.3%	482	48.1%	518	45.2%	526	45.9%
Total	971	100.0%	926	100.0%	1,002	100.0%	1,145	100.0%	1,147	100.0%
By Level	2	<u>018</u>	2	019	2	020	2	<u>:021</u>	2	022
Freshman	69 <u>–</u>	7.1%	41	4.4%	39	<u>3.9%</u>	115	10.0%	50	<u>4.4%</u>
Sophomore	35	3.6%	36	3.9%	33	3.3%	47	4.1%	50	4.4%
Junior	246	25.3%	256	27.6%	313	31.2%	333	29.1%	258	22.5%
Senior	451	46.4%	384	41.5%	348	34.7%	303	26.5%	<u> </u>	34.7%
Graduate	135	13.9%	182	19.7%	251	25.0%	296	25.9%	295	25.7%
Professional	100	1017/0	102	1011/0	201	201070	30	2.6%	60	3.1%
Unclassified	35	3.6%	27	2.9%	18	1.8%	21	1.8%	36	5.2%
Total	<u>971</u>	100.0%	926	100.0%	1,002	100.0%	1,145	100.0%	1,147	100.0%
By Ethnicity	n	<u>018</u>	n	<u>019</u>	2	020	1	<u>.021</u>	n	<u>022</u>
Non-Resident Alien	8	0.8%	9	1.0%	9	0.9%	11	1.0%	13	1.1%
Hispanic	110	11.3%	118	12.7%	126	12.6%	153	13.4%	150	13.1%
American Indian	8	0.8%	110	0.1%	3	0.3%	4	0.3%	2	0.2%
Asian	26	2.7%	28	3.0%	34	0.570 3.4%	42	0.37% 3.7%	42	0.27% 3.7%
Black	20 63	2.770 6.5%	28 57	6.2%	54 64	5.4%	42 78	5.770 6.8%	42 80	5.770 7.0%
Native Hawaiian	3	0.3%	5	0.2%	5	0.5%	4	0.3%	4	0.3%
White	708	72.9%	658	71.1%	698	69.7%	778	67.9%	785	68.6%
Two or More Races	37	3.8%	40	4.3%	49	4.9%	64	5.6%	65	5.7%
Not Reported	<u> </u>	0.8%	40 10	4.3% <u>1.1%</u>	49 14	1.4%	<u> </u>	5.0% 1.0%	6	0.5%
Total	<u> </u>	<u>100.0%</u>	<u>926</u>	<u>1.170</u> 100.0%	1,002	<u>1.470</u> 100.0%	1,145	<u>100.0%</u>	1,147	<u>100.0%</u>

### Panama City Campus Student Headcount Enrollment, Fall Semesters

#### Enrollment by Age - Fall 2022

	He	adcount Enrol	lment		Percentage						
	<u>Undergraduate</u>	<b>Graduate</b>	Other	Total	<u>Undergraduate</u>	<b>Graduate</b>	Other	Total			
20 and below	215	4	13	232	28.4%	1.1%	36.1%	20.2%			
21-22	200	28	4	232	26.5%	7.9%	11.1%	20.2%			
23-25	134	85	4	223	17.7%	23.9%	11.1%	19.4%			
26-30	81	98	3	182	10.7%	27.6%	8.3%	15.9%			
31-40	94	88	4	186	12.4%	24.8%	11.1%	16.2%			
41 and above	32	52	<u>8</u>	92	4.2%	14.6%	22.2%	8.0%			
Total	756	355	36	1,147	100.0%	100.0%	100.0%	100.0%			

Note: All Panama City Campus data on these pages are extracted from the total campus figures used throughout this Fact Book. Administrative Campus Code of the student was used to identify Panama City Campus students.

Online resource: The FSU-Panama City campus website can be accessed online at: <u>http://www.pc.fsu.edu/</u>

Notice: In Spring 2020 - March, most classes were converted to remote learning due to the COVID-19 pandemic. In that semester, the instruction modes were reported as of the beginning of the semester. Instruction modes for classes in subsequent semesters were affected by the pandemic, particularly in the 2020-21 academic year.

#### Enrollment in Web-based Distance Learning Course Sections by CIP Classification

	<b>A</b> coo	lemic Year	- 2020-21		Academic Year 2021-22						
<b><u>CIP Classification</u></b>	<u>Undergraduate</u>	<u>Graduate</u>	Total	Percent	<u>Undergraduate</u>		Total	Percent			
03 - Natural Resources & Conservation	2,074	0	2,074	0.5%	1,225	0	1,225	0.8%			
04 - Architecture and Related Services	700	683	1,383	0.4%	473	66	539	0.4%			
05 - Ethnic, Cultural, and Group Studies	549	19	568	0.1%	471	0	471	0.3%			
09 - Mass Communication	13,159	1,381	14,540	3.7%	6,432	804	7,236	4.7%			
11 - Computer & Information Studies	13,880	1,733	15,613	4.0%	9,418	2,046	11,464	7.5%			
13 - Education	10,999	7,762	18,761	4.8%	2,621	4,588	7,209	4.7%			
14 - Engineering	5,499	1,064	6,563	1.7%	456	357	813	0.5%			
16 - Foreign Languages	13,999	748	14,747	3.8%	2,457	59	2,516	1.6%			
19 - Home Economics/Human Sciences	8,559	322	8,881	2.3%	4,471	112	4,583	3.0%			
22 - Legal Professions and Studies	0	5,274	5,274	1.4%	0	4,259	4,259	2.8%			
23 - Letters	13,897	1,110	15,007	3.9%	4,722	164	4,886	3.2%			
24 - Liberal/General Studies	5,285	27	5,312	1.4%	1,270	0	1,270	0.8%			
25 - Library & Information Studies	520	1,553	2,073	0.5%	52	631	683	0.4%			
26 - Biological/Life Sciences	17,486	916	18,402	4.7%	1,915	24	1,939	1.3%			
27 - Mathematics	27,011	1,519	28,530	7.3%	5,995	215	6,210	4.0%			
30 - Multi/Interdisciplinary Science	464	184	648	0.2%	252	0	252	0.2%			
31 - Parks, Recreation, Leisure & Fitness	2,120	487	2,607	0.7%	1,175	436	1,611	1.0%			
38 - Philosophy and Religious Studies	11,842	416	12,258	3.2%	1,909	3	1,912	1.2%			
40 - Physical Sciences	28,949	1,732	30,681	7.9%	3,987	2	3,989	2.6%			
42 - Psychology	20,121	1,171	21,292	5.5%	3,897	441	4,338	2.8%			
43 - Protective Services	13,881	2,156	16,037	4.1%	7,455	2,041	9,496	6.2%			
44 - Public Affairs	6,114	3,873	9,987	2.6%	3,506	2,942	6,448	4.2%			
45 - Social Sciences	27,230	2,194	29,424	7.6%	12,985	283	13,268	8.6%			
50 - Visual & Performing Arts	19,295	2,789	22,084	5.7%	7,758	91	7,849	5.1%			
51 - Health Professions & Related Sci.	9,336	9,448	18,784	4.8%	2,207	6,418	8,625	5.6%			
52 - Business and Management	51,571	7,318	58,889	15.1%	32,697	5,273	37,970	24.7%			
54 - History	8,013	333	8,346	2.1%	2,350	35	2,385	<u>1.6%</u>			
Total	332,553	56,212	388,765	100.0%	122,156	31,290	153,446	100.0%			

Note: Due to duplicated counts, class section enrollment will differ from headcount enrollment.

#### Student Credit Hour Production in Web-based Distance Learning Course Sections

	Undergraduate Level				Graduate Level			
Academic Year	<b>Fundable</b>	Non-Fund.	Total	Percent	<b>Fundable</b>	Non-Fund.	Total	Percent
Summer 2018	30,789	7,890	38,679	20.3%	7,469	2,754	10,223	28.8%
Fall 2018	58,212	13,606	71,818	37.7%	8,578	3,250	11,828	33.3%
Spring 2019	66,636	<u>13,301</u>	79,937	42.0%	9,721	<u>3,728</u>	<u>13,449</u>	37.9%
Total 2018-19	155,637	34,797	190,434	100.0%	25,768	9,732	35,500	100.0%
Summer 2019	37,441	8,501	45,942	21.2%	9,930	3,394	13,324	29.1%
Fall 2019	67,935	13,658	81,593	37.7%	11,752	4,022	15,774	34.4%
Spring 2020	86,841	2,229	89,070	41.1%	<u>12,229</u>	4,494	16,723	36.5%
Total 2019-20	192,217	24,388	216,605	100.0%	33,911	11,910	45,821	100.0%
Summer 2020	134,968	6,787	141,755	15.9%	36,893	5,857	42,750	25.3%
Fall 2020	393,829	10,514	404,343	45.5%	62,644	13,549	76,193	45.0%
Spring 2021	336,067	6,586	342,653	38.6%	42,673	7,523	50,196	29.7%
Total 2020-21	864,864	23,887	888,751	100.0%	142,210	26,929	169,139	100.0%
Summer 2021	112,188	5,519	117,707	33.8%	25,494	6,861	32,355	35.2%
Fall 2021	109,313	5,724	115,037	33.1%	21,858	7,768	29,626	32.3%
Spring 2022	<u>111,730</u>	3,573	<u>115,303</u>	33.1%	22,389	7,455	29,844	32.5%
Total 2021-22	333,231	14,816	348,047	100.0%	69,741	22,084	91,825	100.0%
Note: Distance learning courses sections are those where the instructional delivery is 80% or more online								

Note: Distance learning courses sections are those where the instructional delivery is 80% or more online.

	Undergraduate			G	aduate	e Unclassified			d	Total		
Campuses:	Summer	Fall		Summer	Fall	Spring	Summer	Fall	Spring	Summer	Fall	Spring
Main Campus - Tallahassee* Leon County	16,430	31,571	30,429	7,353	10,485	9,779	340	505	509	24,123	42,561	40,717
Panama City, Florida Campus	536	784	761	308	351	320	24	38	35	868	1,173	1,116
Republic of Panama Campus	109	115	120	11	16	13	238	302	322	358	433	455
Sites in Florida:												
Sarasota, Florida	0	0	0	0	36	34	0	0	0	0	36	34
St. Theresa, Florida	0	0	24	0	0	0	0	0	0	0	0	24
Sites Outside Florida:												
New York, New York	0	0	11	0	0	0	0	0	2	0	0	13
Taos, New Mexico	10	0	0	0	0	0	1	0	0	11	0	0
International Programs:												
Cetamura, Italy	8	0	0	1	0	0	0	0	0	9	0	0
Dresden, Germany	12	0	0	0	0	0	0	0	0	12	0	0
Dubrovnik, Croatia	6	0	0	4	0	0	0	0	0	10	0	0
Florence, Italy	411	98	95	2	0	6	27	13	5	440	111	106
London, England	327	114	120	50	0	9	23	42	32	400	156	161
Oxford, England (Law)	0	0	0	23	0	0	6	0	0	29	0	0
Paris, France	15	0	0	0	0	0	0	0	0	15	0	0
Prague, Czech. Republic	20	0	0	10	0	0	0	0	0	30	0	0
St. Georges, Grenada	0	0	4	0	0	7	0	0	0	0	0	11
Valencia, Spain	329	113	111	0	0	0	7	14	19	336	127	130
Total International Programs	1,128	325	330	90	0	22	63	69	56	1,281	394	408
Total FSU Enrollment	18,213	32,795	31,675	7,762	10,888	10,168	666	914	924	26,641	44,597	42,767

### Headcount of Students by Course Location - 2022-23

\* The main campus headcount listed above are those students who took their entire courseload at FSU's main campus in Tallahassee. These include Leon County facilities offering courses to Engineering, Nursing, and Social Work students among others. Below are the students who took at least one course on FSU's main campus or other Tallahassee/Leon County locations.

	<u>Undergraduate</u>		<u>Graduate</u>		<b>Unclassified</b>		Total					
	Summer	Fall	Spring	Summer	Fall	Spring	Summer	Fall	Spring	Summer	Fall	Spring
Main Campus - Tallahassee*												
Leon County	16,653	31,963	30,682	7,419	10,508	9,816	341	511	514	24,413	42,982	41,012

Source: Summer Final Student Instruction File (SIF), Spring and Fall Preliminary Student Instruction Files (SIFP) Online Resource: The International Programs' website can be accessed online at: <u>https://international.fsu.edu/</u>

# Faculty and Staff



Photo: FSU Photo Services

Russell Clayton College of Communication and Information 2023 University Distinguished Teacher

- Of 2,064.9 filled FTE faculty positions (including College of Medicine), 26.8% hold the rank of Professor, 18.7% are Associate • Professors, 14.8% are Assistant Professors, and 39.8% are other faculty
- The median age for tenured faculty is 54. The eldest of these is 85, the youngest is 32. The median age for tenure-earning faculty is 39. The eldest of these is 83, the youngest is 27
- 95% of full-time, instructional faculty hold a doctoral, professional, or terminal degree
- A total of 2,074 full-time (1,188 men and 886 women) and 502 part-time (235 men and 267 women) comprise Florida State University's staff whose primary responsibility is instruction, research and/or public service. Of these full-time staff, minorities make up 25.4% of staff members. 65.5% are white, 7.9% are non-resident aliens, and 1.3% did not report race
- Ellen T. Zwilich (Music, 1983) and Robert Olen Butler (Fiction, 1993) are Pulitzer Prize winners on staff at Florida State University •

#### Members of the National Academy of Sciences to Serve on Staff at Florida State University

Lloyd M. Beidler, Biological Science	Robert Sanderson Mulliken, Chemical Physics
Donald L. Caspar, Biological Science	J. Robert Schrieffer, Physics
Paul A. M. Dirac, Physics	Melvin E. Stern, Oceanography
Zachary Fisk, Physics	J. Herbert Taylor, Biological Science
Lev P. Gor'kov, Physics	Gregory Boebinger, Physics (currently on staff)
Laura Greene, Physics (currently on staff)	Steven Stanley, Biological Science (currently on staff)
Louis N. Howard, Mathematics	Michael Kasha, Chemistry
Harold W. Kroto, Chemistry	Abba Lerner, Economics

### Members of the National Academy of Engineering to Serve on Staff at Florida State University

David Larbalestier, Superconducting Materials (currently on staff) Thomas Lipo, Engineering

Simon Ostrach, Engineering

#### Members of the National Academy of Medicine to Serve on Staff at Florida State University

Jill Quadagno, Gerontology (Emeritus) Barbara Culliton, Communication (currently on staff) Norman Anderson (currently on staff)

#### Members of the American Academy of Arts and Sciences to Serve on Staff at Florida State University

Roy Baumeister, Psychology (currently on staff) Lloyd M. Beidler, Biological Science Greg Boebinger, NHMFL (currently on staff) Donald L. Caspar, Biological Science Zachary Fisk, Physics Lev Gor'kov - Foreign Honorary, Physics Laura Greene, NHMFL (currently on staff) Louis N. Howard, Mathematics

Frances James, Biological Science (Emeritus) Michael Kasha, Chemistry Alan Marshall, Chemistry (currently on staff) Simon Ostrach, Engineering J. Robert Schrieffer, Physics Melvin E. Stern, Oceanography Joe Travis, Biological Science (currently on staff) Ellen T. Zwilich, Music (currently on staff)

#### Nobel Laureates to Serve on Staff at Florida State University

Konrad E. Bloch, Human Sciences James M. Buchanan, Economics Paul A. M. Dirac, Physics

Harold W. Kroto, Chemistry Robert Sanderson Mulliken, Chemical Physics J. Robert Schrieffer, Physics

#### John Simon Guggenheim Memorial Foundation Fellowship Award Winners to Serve on Staff at Florida State University: 1950 - Michael K

1950 - Michael Kasha	1980 - Ellen T. Zwilich	2003 - David Kirby
1955 - Raymond K. Sheline	1983 - Michael Ruse	2005 - Dale A. Olsen
1957 - Orville Goodwin Harrold, Jr.	1993 - Robert Olen Butler	2005 - Mark Wingate
1958 - François Bucher	1994 - Jill Quadagno	2009 - Jawole Willa Jo Zollar
1961 - Louis N. Howard	1994 - Donald L. D. Caspar	2010 - Barbara Hamby
1961 - Arthur Deshaies	1999 - Kathleen M. Erndl	2010 - Ladislav Kubik
1964 - Bruno Linder	2000 - Richard L. Greaves	2013 - Bryan Cuevas
1966 - J. Robert Schrieffer	2002 - John Kelsay	2016 - James Kimbrell
1970 - Melvin Ernest Stern	2002 - Gary Taylor	2017 - Antonio Mendez Esparza
1974 - Bertram H. Davis	2003 - Thomas Joiner	2021 - Lilian Garcia-Roig

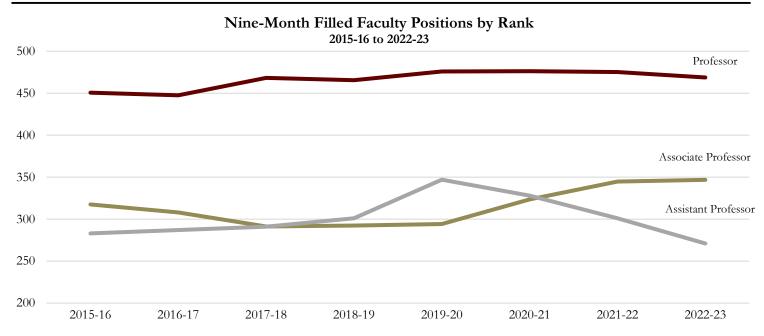
#### Recent Fulbright Scholars to Serve on Staff at Florida State University:

2022-2023 - Christine Mokher, Education 2022-2023 - Tatjana Soldat-Jaffe, Arts & Sciences 2022-2023 - Perry Howell, Arts & Sciences

2022-2023 - Ming Cui, Health & Human Sciences 2022-2023 - Ruby Lee, Business

Source: Office of Institutional Research; Office of Faculty Recognition

## **Faculty Positions**



### Nine-Month Filled FTE Faculty Positions

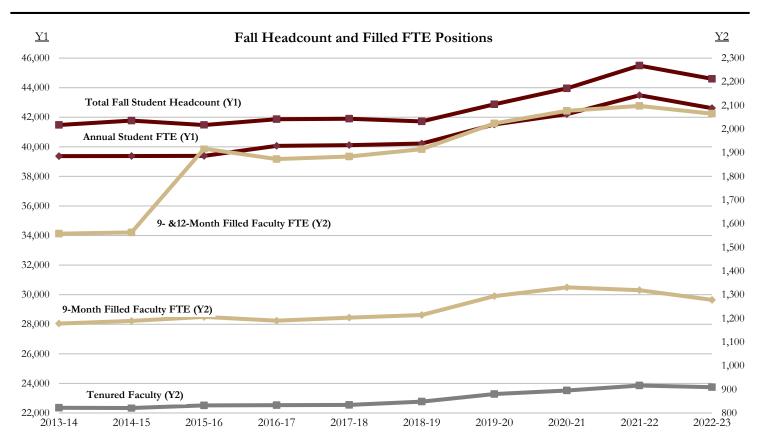
Academic		Associate	Assistant			
Year	<b>Professor</b>	Professor	Professor	<b>Instructor</b>	Other	<u>All Ranks</u>
2015-16	450.6	317.5	283.0	0.0	154.0	1,205.2
2016-17	447.5	308.0	287.0	0.0	147.1	1,189.6
2017-18	468.3	291.3	291.0	0.0	151.3	1,201.8
2018-19	465.5	292.4	301.0	0.0	153.0	1,211.9
2019-20	475.9	294.2	347.0	0.0	176.0	1,293.1
2020-21	476.2	323.5	328.0	0.0	202.1	1,329.8
2021-22	475.2	344.8	301.0	0.0	196.8	1,317.8
2022-23	468.7	346.8	271.0	0.0	190.3	1,276.8

### 2022-23 Nine- & Twelve-Month Filled FTE Faculty Positions by College

		Associate	Assistant		All
<u>College</u>	<b>Professor</b>	<b>Professor</b>	Professor	<u>Other</u>	<u>Ranks</u>
Arts & Sciences	220.0	130.0	92.0	154.3	596.3
Business	32.0	27.0	15.0	34.0	108.0
Communication & Information	21.0	17.0	16.0	33.5	87.5
Criminology & Criminal Justice	7.0	4.0	11.0	2.0	24.0
Education	22.0	31.0	15.0	29.0	97.0
Engineering	28.0	18.0	17.0	23.5	86.5
Entrepreneurship	3.0	2.0	1.0	20.0	26.0
Fine Arts	22.0	35.0	24.0	14.0	95.0
Health & Human Sciences	12.0	5.0	15.0	20.8	52.8
Hospitality	2.0	4.0	2.0	5.0	14.0
Law	18.0	6.0	3.0	18.0	45.0
Motion Picture Arts	1.0	1.8	0.0	22.8	25.5
Music	38.2	19.0	21.0	6.9	85.1
Nursing	6.5	8.0	5.0	17.0	36.5
Social Sciences & Public Policy	38.0	31.0	31.0	43.5	143.5
Social Work	5.0	8.0	3.0	17.0	33.0
Adm., LSI, PC, Others	23.6	6.0	0.0	320.2	_349.8
Total	499.3	352.8	271.0	782.4	1905.5

Note: Beginning in 2015-16, Filled Faculty FTE includes E&G funded, and non-E&G funded (C&G and Auxiliary) faculty. Faculty positions reported exclude FSU's College of Medicine. See page 74 of this book for College of Medicine faculty positions.

Source: Operating Budget File 2022-23



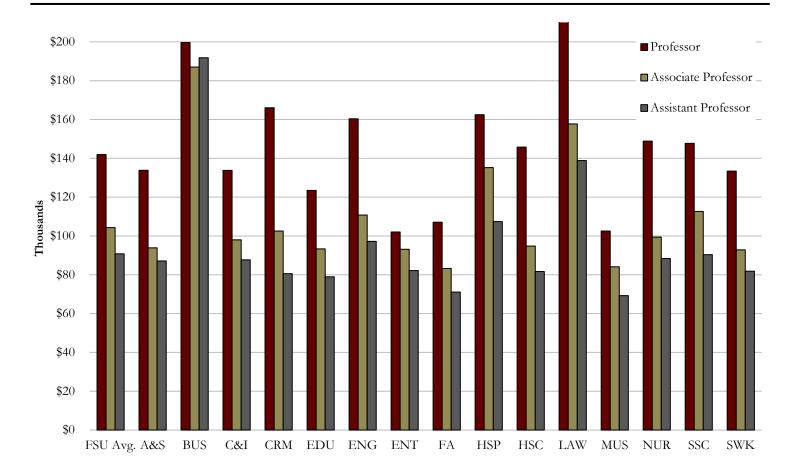
## Fall Headcount & Annual Fundable Student FTE per Filled Faculty Positions

### Fall Headcount & Standard Student FTE per Filled Faculty FTE Positions

	2013-14	2014-15	<u>2015-16</u>	2016-17	2017-18	<u>2018-19</u>	<u>2019-20</u>	<u>2020-21</u>	<u>2021-22</u>	2022-23
Total (Fall) Headcount	41,477	41,773	41,473	41,867	41,900	41,717	42,876	43,953	45,493	44,597
Graduate (Fall) Headcount	8,035	7,972	7,819	7,929	7,863	8,058	8,714	10,610	11,143	10,888
Total (Annual) Student FTE	39,371	39,379	39,385	40,065	40,113	40,221	41,482	42,207	43,489	42,615
Graduate (Annual) Student FTE	7,937	7,821	7,793	7,870	7,711	7,969	8,552	9,622	10,250	9,865
9-Month Filled FTE Positions	1,178	1,189	1,206	1,190	1,203	1,214	1,294	1,331	1,319	1,278
Headcount per 9-month filled	35.2	35.1	34.4	35.2	34.8	34.4	33.1	33.0	34.5	34.9
Graduate HC per 9-month filled	6.8	6.7	6.5	6.7	6.5	6.6	6.7	8.0	8.4	8.5
Student FTE per 9-month filled	33.4	33.1	32.7	33.7	33.4	33.1	32.1	31.7	33.0	33.4
Graduate FTE per 9-month filled	6.7	6.6	6.5	6.6	6.4	6.6	6.6	7.2	7.8	7.7
9- & 12-Mo. Filled FTE Positions	1,558	1,563	1,917	1,873	1,884	1,915	2,024	2,077	2,098	2,065
Headcount per 9- & 12-mo. filled Fac.	26.6	26.7	21.6	22.4	22.2	21.8	21.2	21.2	21.7	21.6
Grad. HC per 9- & 12-mo. filled Fac.	5.2	5.1	4.1	4.2	4.2	4.2	4.3	5.1	5.3	5.3
Student FTE per 9- & 12-mo. filled	25.3	25.2	20.5	21.4	21.3	21.0	20.5	20.3	20.7	20.6
Graduate FTE per 9- & 12-mo. filled	5.1	5.0	4.1	4.2	4.1	4.2	4.2	4.6	4.9	4.8
Tenured Faculty	822	821	832	833	834	848	880	895	916	909
Headcount per Tenured Faculty	50.5	50.9	49.8	50.3	50.2	49.2	48.7	49.1	49.7	49.1
Grad. HC per Tenured Faculty	9.8	9.7	9.4	9.5	9.4	9.5	9.9	11.9	12.2	12.0
Student FTE per Tenured Faculty	47.9	48.0	47.3	48.1	48.1	47.4	47.1	47.2	47.5	46.9
Graduate FTE per Tenured Faculty	9.7	9.5	9.4	9.4	9.2	9.4	9.7	10.8	11.2	10.9

\*Beginning in 2015-16, Filled Faculty FTE includes E&G funded, and non-E&G funded (C&G and Auxiliary) faculty.

Notes: The College of Medicine faculty are included in this report. FTE is defined by the national standard (see Glossary). College Deans are not included. Source: Operating Budget File, Tenure and Benefits Survey, Preliminary (fall headcount) and Final (student FTE) Student Instruction Files

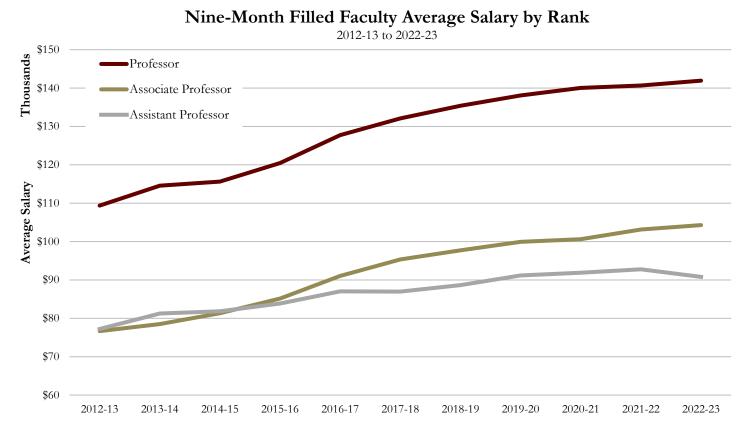


Mean	Salary	bv 1	Rank	for ]	Nine-	Month	Filled	Faculty.	, 2022-23
		·- J							

		Associate	<b>Assistant</b>	
<u>College</u>	Professor	Professor	Professor	<u>Other</u>
Arts & Sciences	\$133,804	\$93,873	\$87,115	\$55,921
Business	\$199,644	\$187,031	\$191,822	\$99,273
Communication & Information	\$133,801	\$97,994	\$87,722	\$77,013
Criminology & Criminal Justice	\$166,047	\$102,532	\$80,589	
Education	\$123,461	\$93,360	\$78,944	\$69,955
Engineering	\$160,370	\$110,778	\$97,218	
Entrepreneurship	\$102,048	\$93,158	\$82,193	\$79,846
Fine Arts	\$107,078	\$83,230	\$71,098	\$64,762
Hospitality	\$162,473	\$135,205	\$107,383	\$79,482
Health & Human Sciences	\$145,766	\$94,775	\$81,698	\$74,520
Law	\$220,474	\$157,718	\$138,833	\$75,211
Motion Picture Arts		\$97,160		\$136,816
Music	\$102,520	\$84,129	\$69,285	\$77,182
Nursing	\$148,849	\$99,424	\$88,414	\$88,011
Social Sciences & Public Policy	\$147,702	\$112,625	\$90,399	\$87,702
Social Work	\$133,419	\$92,853	\$81,863	\$73,199
Nine-month Mean	\$140,670	\$103,149	\$92,776	\$78,314

Note: Average faculty salaries calculated on filled, full-time positions only. The overall nine-month mean includes faculty in non-academic areas. Faculty positions reported exclude College of Medicine. See page 74 of this book for College of Medicine mean salaries.

Source: Operating Budget File 2022-23



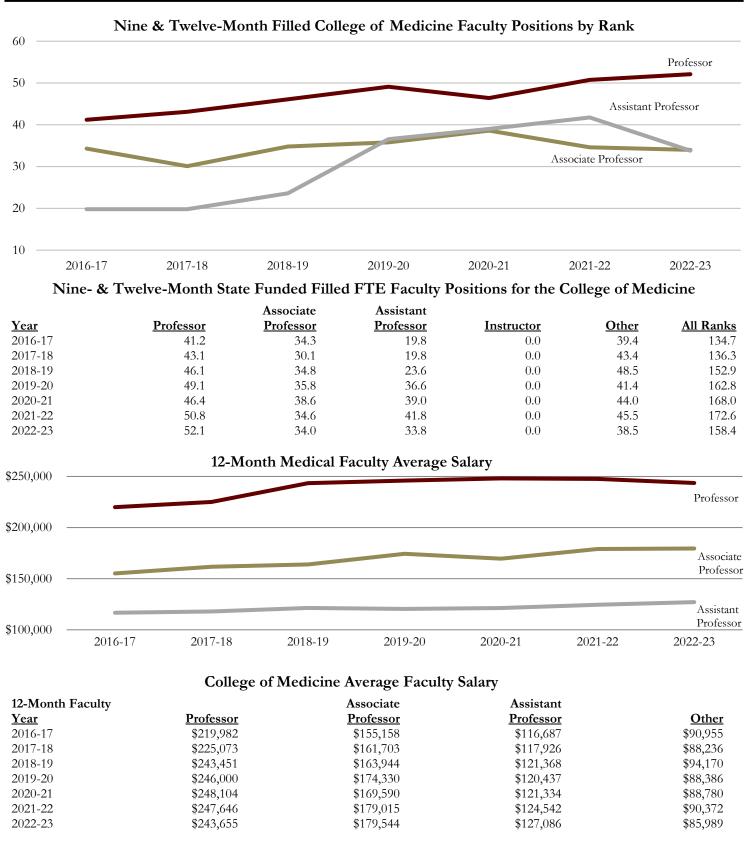
Nine-Month Filled Fa	aculty Average	Salary by Rank
----------------------	----------------	----------------

<u>Year</u>	Professor	Percent <u>Change</u>	Associate <u>Professor</u>	Percent <u>Change</u>	Assistant <u>Professor</u>	Percent <u>Change</u>
2007-08	\$100,431	1.9%	<b>\$</b> 70 <b>,</b> 661	2.7%	\$66,393	1.5%
2008-09	\$101,364	0.9%	<b>\$</b> 70 <b>,</b> 836	0.3%	\$67,504	1.7%
2009-10	\$104,603	3.2%	<b>\$72,88</b> 0	2.9%	\$70,639	4.6%
2010-11	\$103,696	-0.9%	\$73,755	1.2%	\$71,900	1.8%
2011-12	\$108,176	4.3%	\$75,779	2.7%	\$75,746	5.4%
2012-13	\$109,378	1.1%	\$76,674	1.2%	\$77,229	2.0%
2013-14	\$114,574	4.8%	\$78,495	2.4%	\$81,255	5.2%
2014-15	\$115,641	0.9%	\$81,337	3.6%	\$81,835	0.7%
2015-16	\$120,467	4.2%	\$85,163	4.7%	\$83,867	2.5%
2016-17	\$127,745	6.0%	\$91,048	6.9%	\$87,034	3.8%
2017-18	\$132,108	3.4%	\$95,341	4.7%	\$86,977	-0.1%
2018-19	\$135,393	2.5%	\$97,719	2.5%	\$88,652	1.9%
2019-20	\$138,087	2.0%	\$99,941	2.3%	\$91,182	2.9%
2020-21	\$140,045	1.4%	\$100,632	0.7%	\$91,882	0.8%
2021-22	\$140,670	0.4%	\$103,149	2.5%	\$92,776	1.0%
2022-23	\$141,935	0.9%	\$104,298	1.1%	\$90,808	-2.1%

Note: Beginning in 2015-16, Filled Faculty FTE includes E&G funded, and non-E&G funded (C&G and Auxiliary) faculty. Average faculty salaries calculated on filled, full-time positions only; does not include the College of Medicine (see page 74 for College of Medicine mean salaries). Source: Operating Budget File

Florida State University - Office of Institutional Research - ir.fsu.edu

**College of Medicine Faculty** 



Note: The College of Medicine 9-month faculty (Professors, Associate Professors, Assistant Professors) were restructured to a 12-month contract beginning in 2011-12. Beginning in 2015-16, Filled Faculty FTE and Filled Faculty Average Salary includes E&G funded, and non-E&G funded (C&G and Auxiliary) faculty.

Source: Operating Budget File

The universities listed below are those from which four or more instructional faculty earned their doctorate or professional degree. This table was last updated with the faculty roster from Fall 2022.

<u>University</u>	Number	University	Number
Arizona State University	15	University of California, San Diego	10
Brown University	15	University of Chicago	25
California Institute of Technology	5	University of Cincinnati	6
Carnegie Mellon University	4	University of Florida	44
City University of New York	6	University of Georgia	25
Columbia University	10	University of Illinois, Urbana-Champaign	25
Cornell University	10	University of Iowa	7
Duke University	16	University of Kansas	7
Emory University	6	University of Kentucky	9
Florida State University	279	University of London (England)	4
Georgia Institute of Technology	4	University of Maryland	13
Georgia State University	4	University of Massachusetts, Amherst	5
Harvard University	16	University of Miami	11
Indiana University	28	University of Michigan	22
Iowa State University	8	University of Minnesota	8
Johns Hopkins University	4	University of Missouri	11
Louisiana State University	5	University of North Carolina, Chapel Hill	20
Massachusetts Institute of Technology	9	University of North Florida	4
Michigan State University	20	University of Notre Dame	7
New York University	13	University of Oklahoma	4
North Carolina State University	12	University of Oxford (England)	5
Northwestern University	15	University of Pennsylvania	19
Nova Southeastern University	7	University of Pittsburgh	6
Ohio State University	32	University of Rochester	15
Pennsylvania State University	26	University of South Carolina	8
Princeton University	11	University of South Florida	6
Purdue University	9	University of Southern California	13
Rice University	8	University of Tennessee	10
Rutgers University	11	University of Texas, Austin	33
Stanford University	15	University of Toronto (Canada)	4
State University of New York, Stony Brook		University of Utah	5
Syracuse University	6	University of Virginia	17
Texas A & M University	13	University of Warwick (England)	4
University of Alabama	7	University of Washington	9
University of Alabama, Birmingham	8	University of Wisconsin	24
University of Arizona	9	Vanderbilt University	12
University of California, Berkeley	29	Virginia Institute of Technology	9
University of California, Davis	7	Washington University, St. Louis	5
University of California, Irvine	4	West Virginia University	4
University of California, Los Angeles	15	Yale University	13
University of California, Riverside	4		

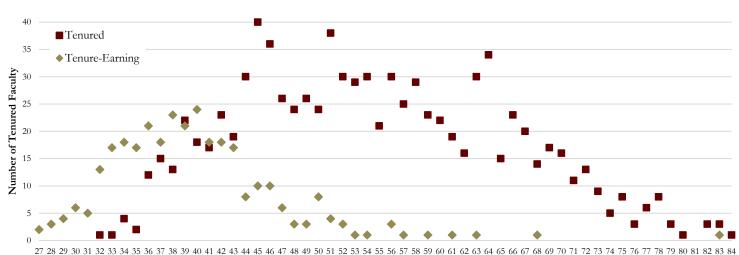
Florida State University defines "Instructional Faculty" in salary surveys and studies as 9- and 12-month faculty with limited or no administrative responsibilities who have one of the following characteristics:

Ranked faculty titles of Eminent Scholar, Professor, Associate Professor, Assistant Professor, Instructor, or Lecturer (including those with administrative titles of assistant dean, chair, associate/assistant chair, associate/assistant program director); or

Non-ranked faculty who teach more than one course including those with titles of Associate-In, Assistant-In, and Research Associate/Scholar Scientist, and College of Medicine Faculty Administrator.

Source: Office of Institutional Research; CDS Instructional Faculty

Tenured Faculty by Age, 2022-23



2/ 28 29 30 31 32 33 34 35 36 37 38 3												
Tenured Faculty	<u>25-30</u>	<u>31-35</u>	<u>36-40</u>	<u>41-45</u>	<u>46-50</u>	<u>51-55</u>	<u>56-60</u>	<u>61-65</u>	<u>66-70</u>	<u>71-75</u>	<u>76+</u>	<u>Total</u>
Arts and Sciences	0	1	29	52	53	60	47	53	37	14	16	362
Business	0	1	11	7	7	11	6	2	7	3	1	56
Communication & Information	0	1	3	3	4	10	7	1	7	2	0	38
Criminology & Criminal Justice	0	0	5	2	2	2	1	0	0	0	1	13
Education	0	1	6	13	14	7	6	2	5	1	0	55
Engineering	0	0	3	7	7	7	11	4	5	2	0	46
Entrepreneurship	0	2	1	0	0	0	1	0	1	1	0	6
Fine Arts	0	0	3	9	6	7	6	10	5	3	2	51
Hospitality	0	0	3	0	1	0	1	2	0	0	0	7
Health & Human Sciences	0	1	1	1	1	5	3	2	2	1	0	17
Law	0	1	0	7	2	1	1	4	2	1	2	21
Medicine	0	0	0	3	7	7	10	6	4	5	0	42
Motion Picture Arts	0	0	0	0	1	1	1	0	0	0	0	3
Music	0	0	1	6	4	11	13	10	3	5	2	55
Nursing	0	0	2	2	4	3	1	1	1	1	1	16
Social Sciences & Public Policy	0	0	10	10	16	11	7	6	5	3	1	69
Social Work	0	0	0	3	3	1	0	1	2	3	0	13
Other Departments and Offices*	0	<u>0</u> 8	_2	4	4	4	7	10	4	<u>1</u>	3	39
Total	0	8	80	129	136	148	129	114	90	46	29	909
Tenure Earning Faculty	<u>25-30</u>	<u>31-35</u>	<u>36-40</u>	<u>41-45</u>	<u>46-50</u>	<u>51-55</u>	<u>56-60</u>	<u>61-65</u>	<u>66-70</u>	<u>71-75</u>	<u>76+</u>	<u>Total</u>
Arts and Sciences	<u>25-30</u> 4	24	<u>36-40</u> 37	22	<u>46-50</u> 4	<u>51-55</u> 3	<u>56-60</u> 0	<u>61-65</u> 0	<u>66-70</u> 0	<u>71-75</u> 0	<u>76+</u> 0	94
Arts and Sciences Business		24 2			4 0			0 0				94 16
Arts and Sciences Business Communication & Information	4	24	37	22 3 6	4	3	0	0 0 0	0	0	0	94 16 18
Arts and Sciences Business Communication & Information Criminology & Criminal Justice	4 3	24 2	37 8 6 2	22 3 6 0	4 0	3 0 1 0	0 0 0 0	0 0 0 0	0 0 0 0	0 0	0 0 0 0	94 16 18 9
Arts and Sciences Business Communication & Information Criminology & Criminal Justice Education	4 3 0	24 2 3 6 6	37 8 6	22 3 6 0 2	4 0 2 0 1	3 0 1	0 0 0	0 0 0 0	0 0 0	0 0 0	0 0 0	94 16 18 9 17
Arts and Sciences Business Communication & Information Criminology & Criminal Justice Education Engineering	4 3 0	24 2 3 6 6 8	37 8 6 2 7 6	22 3 6 0 2 5	4 0 2 0 1 2	3 0 1 0 0 0	0 0 0 0 0 0	0 0 0 0 0 0	0 0 0 0 0 0	0 0 0 0 0 0	0 0 0 0 0 0	94 16 18 9 17 21
Arts and Sciences Business Communication & Information Criminology & Criminal Justice Education Engineering Entrepreneurship	4 3 0 1 1	24 2 3 6 6	37 8 6 2 7	22 3 6 0 2 5 0	4 0 2 0 1 2 0	3 0 1 0 0 0 0	0 0 0 0 0 0 0	0 0 0 0 0 0 0	0 0 0 0 0	0 0 0 0 0	0 0 0 0 0	94 16 18 9 17 21 0
Arts and Sciences Business Communication & Information Criminology & Criminal Justice Education Engineering Entrepreneurship Fine Arts	4 3 0 1 1 0	24 2 3 6 6 8 0 1	37 8 6 2 7 6 0 9	22 3 6 0 2 5 0 7	4 0 2 0 1 2 0 11	3 0 1 0 0 0 0 2	0 0 0 0 0 0 0 2	0 0 0 0 0 0 0 0 0	0 0 0 0 0 0 0 1	0 0 0 0 0 0	0 0 0 0 0 0 0 0 0	94 16 18 9 17 21
Arts and Sciences Business Communication & Information Criminology & Criminal Justice Education Engineering Entrepreneurship Fine Arts Hospitality	4 3 0 1 1 0 0	24 2 3 6 6 8 0	37 8 6 2 7 6 0	22 3 6 0 2 5 0	4 0 2 0 1 2 0	3 0 1 0 0 0 0	0 0 0 0 0 0 0	0 0 0 0 0 0 0 0 0 0 0	0 0 0 0 0 0 0	0 0 0 0 0 0 0	0 0 0 0 0 0 0 0	94 16 18 9 17 21 0 33 1
Arts and Sciences Business Communication & Information Criminology & Criminal Justice Education Engineering Entrepreneurship Fine Arts	4 3 0 1 1 0 0	24 2 3 6 6 8 0 1 0 2	37 8 6 2 7 6 0 9 0 4	22 3 6 0 2 5 0 7 1 4	4 0 2 0 1 2 0 11 0 2	3 0 1 0 0 0 0 2 0 1	0 0 0 0 0 0 0 2 0 0 0	0 0 0 0 0 0 0 0 0 0 0 0 0	0 0 0 0 0 0 0 1 0 0	0 0 0 0 0 0 0 0 0 0 0 0 0	0 0 0 0 0 0 0 0 0 0 0 0	94 16 18 9 17 21 0 33 1 14
Arts and Sciences Business Communication & Information Criminology & Criminal Justice Education Engineering Entrepreneurship Fine Arts Hospitality Health & Human Sciences Law	4 3 0 1 1 0 0	24 2 3 6 6 8 0 1 0	37 8 6 2 7 6 0 9 0	22 3 6 0 2 5 0 7 1 4 1	$ \begin{array}{c} 4 \\ 0 \\ 2 \\ 0 \\ 1 \\ 2 \\ 0 \\ 11 \\ 0 \end{array} $	3 0 1 0 0 0 0 2 0	0 0 0 0 0 0 0 2 0 0 0 0 0	0 0 0 0 0 0 0 0 0 0 0 0 0 0 0	0 0 0 0 0 0 0 1 0	0 0 0 0 0 0 0 0 0 0	0 0 0 0 0 0 0 0 0 0 0 0 0 0 0	94 16 18 9 17 21 0 33 1 14 3
Arts and Sciences Business Communication & Information Criminology & Criminal Justice Education Engineering Entrepreneurship Fine Arts Hospitality Health & Human Sciences Law Medicine	4 3 0 1 1 0 0	24 2 3 6 6 8 0 1 0 2	37 8 6 2 7 6 0 9 0 4	22 3 6 0 2 5 0 7 1 4	$ \begin{array}{c} 4 \\ 0 \\ 2 \\ 0 \\ 1 \\ 2 \\ 0 \\ 11 \\ 0 \\ 2 \\ 0 \\ 1 \end{array} $	3 0 1 0 0 0 0 2 0 1	0 0 0 0 0 0 0 2 0 0 0	0 0 0 0 0 0 0 0 0 0 0 0 0 0 0 0	0 0 0 0 0 0 0 1 0 0	0 0 0 0 0 0 0 0 0 0 0 0 0	0 0 0 0 0 0 0 0 0 0 0 0	94 16 18 9 17 21 0 33 1 14
Arts and Sciences Business Communication & Information Criminology & Criminal Justice Education Engineering Entrepreneurship Fine Arts Hospitality Health & Human Sciences Law	4 3 0 1 1 0 0	24 2 3 6 6 8 0 1 0 2 1 0 0 0	37 8 6 2 7 6 0 9 0 4 0	$22 \\ 3 \\ 6 \\ 0 \\ 2 \\ 5 \\ 0 \\ 7 \\ 1 \\ 4 \\ 1 \\ 5 \\ 0$	$ \begin{array}{c} 4 \\ 0 \\ 2 \\ 0 \\ 1 \\ 2 \\ 0 \\ 11 \\ 0 \\ 2 \\ 0 \\ \end{array} $	$   \begin{array}{c}     3 \\     0 \\     1 \\     0 \\     0 \\     0 \\     0 \\     2 \\     0 \\     1 \\     0   \end{array} $	0 0 0 0 0 0 0 2 0 0 0 0 0	0 0 0 0 0 0 0 0 0 0 0 0 0 0 0 0 0	0 0 0 0 0 0 0 1 0 0 0 0	0 0 0 0 0 0 0 0 0 0 0 0 0 0	0 0 0 0 0 0 0 0 0 0 0 0 0 0 0	$94 \\ 16 \\ 18 \\ 9 \\ 17 \\ 21 \\ 0 \\ 33 \\ 1 \\ 14 \\ 3 \\ 16 \\ 0$
Arts and Sciences Business Communication & Information Criminology & Criminal Justice Education Engineering Entrepreneurship Fine Arts Hospitality Health & Human Sciences Law Medicine Motion Picture Arts Music	$ \begin{array}{c} 4 \\ 3 \\ 0 \\ 1 \\ 1 \\ 0 \\ 0 \\ 0 \\ 1 \\ 1 \\ 0 \\ \end{array} $	24 2 3 6 6 8 0 1 0 2 1 0 0 5	37 8 6 2 7 6 0 9 0 4 0 6 0 6	$22 \\ 3 \\ 6 \\ 0 \\ 2 \\ 5 \\ 0 \\ 7 \\ 1 \\ 4 \\ 1 \\ 5 \\ 0 \\ 7 $	$ \begin{array}{c} 4 \\ 0 \\ 2 \\ 0 \\ 1 \\ 2 \\ 0 \\ 11 \\ 0 \\ 2 \\ 0 \\ 1 \\ 0 \\ 4 \\ \end{array} $	$   \begin{array}{c}     3 \\     0 \\     1 \\     0 \\     0 \\     0 \\     0 \\     2 \\     0 \\     1 \\     0 \\     1 \\     0 \\     1 \\     1   \end{array} $	$\begin{array}{c} 0 \\ 0 \\ 0 \\ 0 \\ 0 \\ 0 \\ 0 \\ 0 \\ 0 \\ 0 $	$ \begin{array}{c} 0 \\ 0 \\ 0 \\ 0 \\ 0 \\ 0 \\ 0 \\ 0 \\ 0 \\ 0 \\$	$\begin{array}{c} 0 \\ 0 \\ 0 \\ 0 \\ 0 \\ 0 \\ 0 \\ 0 \\ 0 \\ 0 $	0 0 0 0 0 0 0 0 0 0 0 0 0 0 0 0 0 0 0	$\begin{array}{c} 0 \\ 0 \\ 0 \\ 0 \\ 0 \\ 0 \\ 0 \\ 0 \\ 0 \\ 0 $	94 16 18 9 17 21 0 33 1 14 3 16
Arts and Sciences Business Communication & Information Criminology & Criminal Justice Education Engineering Entrepreneurship Fine Arts Hospitality Health & Human Sciences Law Medicine Motion Picture Arts Music Nursing	$ \begin{array}{c} 4 \\ 3 \\ 0 \\ 1 \\ 1 \\ 0 \\ 0 \\ 0 \\ 1 \\ 1 \\ 0 \\ \end{array} $	24 2 3 6 6 8 0 1 0 2 1 0 0 5 2	37 8 6 2 7 6 0 9 0 4 0 6 0 6 0 6 0	$22 \\ 3 \\ 6 \\ 0 \\ 2 \\ 5 \\ 0 \\ 7 \\ 1 \\ 4 \\ 1 \\ 5 \\ 0 \\ 7 \\ 2$	$ \begin{array}{c} 4 \\ 0 \\ 2 \\ 0 \\ 1 \\ 2 \\ 0 \\ 11 \\ 0 \\ 2 \\ 0 \\ 1 \\ 0 \\ 4 \\ 2 \end{array} $	$   \begin{array}{c}     3 \\     0 \\     1 \\     0 \\     0 \\     0 \\     0 \\     2 \\     0 \\     1 \\     0 \\     1 \\     0 \\     1 \\     0 \\     1 \\     0   \end{array} $	$\begin{array}{c} 0 \\ 0 \\ 0 \\ 0 \\ 0 \\ 0 \\ 0 \\ 0 \\ 0 \\ 0 $	$\begin{array}{c} 0 \\ 0 \\ 0 \\ 0 \\ 0 \\ 0 \\ 0 \\ 0 \\ 0 \\ 0 $	$\begin{array}{c} 0 \\ 0 \\ 0 \\ 0 \\ 0 \\ 0 \\ 0 \\ 0 \\ 1 \\ 0 \\ 0$	0 0 0 0 0 0 0 0 0 0 0 0 0 0 0 0 0	$\begin{array}{c} 0 \\ 0 \\ 0 \\ 0 \\ 0 \\ 0 \\ 0 \\ 0 \\ 0 \\ 0 $	$94 \\ 16 \\ 18 \\ 9 \\ 17 \\ 21 \\ 0 \\ 33 \\ 1 \\ 14 \\ 3 \\ 16 \\ 0 \\ 27 \\ 6 \\ 9$
Arts and Sciences Business Communication & Information Criminology & Criminal Justice Education Engineering Entrepreneurship Fine Arts Hospitality Health & Human Sciences Law Medicine Motion Picture Arts Music Nursing Social Sciences & Public Policy	$ \begin{array}{c} 4 \\ 3 \\ 0 \\ 1 \\ 1 \\ 0 \\ 0 \\ 0 \\ 1 \\ 1 \\ 0 \\ 0 \\ 1 \\ 1 \end{array} $	24 2 3 6 6 8 0 1 0 2 1 0 0 5	37 8 6 2 7 6 0 9 0 4 0 6 0 6	$22 \\ 3 \\ 6 \\ 0 \\ 2 \\ 5 \\ 0 \\ 7 \\ 1 \\ 4 \\ 1 \\ 5 \\ 0 \\ 7 \\ 2 \\ 5 \\ 5 \\ 1 \\ 1 \\ 2 \\ 5 \\ 1 \\ 1 \\ 2 \\ 5 \\ 1 \\ 1 \\ 2 \\ 5 \\ 1 \\ 1 \\ 1 \\ 2 \\ 5 \\ 1 \\ 1 \\ 1 \\ 1 \\ 1 \\ 2 \\ 1 \\ 1 \\ 1 \\ 1$	$ \begin{array}{c} 4 \\ 0 \\ 2 \\ 0 \\ 1 \\ 2 \\ 0 \\ 11 \\ 0 \\ 2 \\ 0 \\ 1 \\ 0 \\ 4 \\ 2 \\ 0 \\ \end{array} $	$   \begin{array}{c}     3 \\     0 \\     1 \\     0 \\     0 \\     0 \\     0 \\     2 \\     0 \\     1 \\     0 \\     1 \\     0 \\     1 \\     1   \end{array} $	$\begin{array}{c} 0 \\ 0 \\ 0 \\ 0 \\ 0 \\ 0 \\ 0 \\ 0 \\ 0 \\ 0 $	$\begin{array}{c} 0 \\ 0 \\ 0 \\ 0 \\ 0 \\ 0 \\ 0 \\ 0 \\ 0 \\ 0 $	$\begin{array}{c} 0 \\ 0 \\ 0 \\ 0 \\ 0 \\ 0 \\ 0 \\ 0 \\ 0 \\ 0 $	0 0 0 0 0 0 0 0 0 0 0 0 0 0 0 0 0 0 0	$\begin{array}{c} 0 \\ 0 \\ 0 \\ 0 \\ 0 \\ 0 \\ 0 \\ 0 \\ 0 \\ 0 $	$94 \\ 16 \\ 18 \\ 9 \\ 17 \\ 21 \\ 0 \\ 33 \\ 1 \\ 14 \\ 3 \\ 16 \\ 0 \\ 27$
Arts and Sciences Business Communication & Information Criminology & Criminal Justice Education Engineering Entrepreneurship Fine Arts Hospitality Health & Human Sciences Law Medicine Motion Picture Arts Music Nursing Social Sciences & Public Policy Social Work	$ \begin{array}{c} 4 \\ 3 \\ 0 \\ 1 \\ 1 \\ 0 \\ 0 \\ 0 \\ 1 \\ 1 \\ 0 \\ 0 \\ 1 \\ 0 \\ 0 \\ 1 \\ 0 \\ 0 \\ 1 \\ 0 \\ 0 \\ 0 \\ 0 \\ 0 \\ 0 \\ 0 \\ 0 \\ 0 \\ 0$	24 2 3 6 6 8 0 1 0 2 1 0 0 5 2	37 8 6 2 7 6 0 9 0 4 0 6 0 6 0 6 0	$22 \\ 3 \\ 6 \\ 0 \\ 2 \\ 5 \\ 0 \\ 7 \\ 1 \\ 4 \\ 1 \\ 5 \\ 0 \\ 7 \\ 2 \\ 5 \\ 1$	$ \begin{array}{c} 4 \\ 0 \\ 2 \\ 0 \\ 1 \\ 2 \\ 0 \\ 11 \\ 0 \\ 2 \\ 0 \\ 1 \\ 0 \\ 4 \\ 2 \end{array} $	$   \begin{array}{c}     3 \\     0 \\     1 \\     0 \\     0 \\     0 \\     0 \\     2 \\     0 \\     1 \\     0 \\     1 \\     0 \\     1 \\     0 \\     1 \\     0   \end{array} $	$\begin{array}{c} 0 \\ 0 \\ 0 \\ 0 \\ 0 \\ 0 \\ 0 \\ 0 \\ 0 \\ 0 $	$\begin{array}{c} 0 \\ 0 \\ 0 \\ 0 \\ 0 \\ 0 \\ 0 \\ 0 \\ 0 \\ 0 $	$\begin{array}{c} 0 \\ 0 \\ 0 \\ 0 \\ 0 \\ 0 \\ 0 \\ 0 \\ 0 \\ 0 $	0 0 0 0 0 0 0 0 0 0 0 0 0 0 0 0 0 0 0	$\begin{array}{c} 0 \\ 0 \\ 0 \\ 0 \\ 0 \\ 0 \\ 0 \\ 0 \\ 0 \\ 0 $	$94 \\ 16 \\ 18 \\ 9 \\ 17 \\ 21 \\ 0 \\ 33 \\ 1 \\ 14 \\ 3 \\ 16 \\ 0 \\ 27 \\ 6 \\ 9$
Arts and Sciences Business Communication & Information Criminology & Criminal Justice Education Engineering Entrepreneurship Fine Arts Hospitality Health & Human Sciences Law Medicine Motion Picture Arts Music Nursing Social Sciences & Public Policy	$ \begin{array}{c} 4 \\ 3 \\ 0 \\ 1 \\ 1 \\ 0 \\ 0 \\ 0 \\ 1 \\ 1 \\ 0 \\ 0 \\ 1 \\ 0 \\ 3 \\ \end{array} $	24 2 3 6 6 8 0 1 0 2 1 0 0 5 2 9	37 8 6 2 7 6 0 9 0 4 0 6 0 6 0 14	$22 \\ 3 \\ 6 \\ 0 \\ 2 \\ 5 \\ 0 \\ 7 \\ 1 \\ 4 \\ 1 \\ 5 \\ 0 \\ 7 \\ 2 \\ 5 \\ 5 \\ 1 \\ 1 \\ 2 \\ 5 \\ 1 \\ 1 \\ 2 \\ 5 \\ 1 \\ 1 \\ 2 \\ 5 \\ 1 \\ 1 \\ 1 \\ 2 \\ 5 \\ 1 \\ 1 \\ 1 \\ 1 \\ 1 \\ 2 \\ 1 \\ 1 \\ 1 \\ 1$	$ \begin{array}{c} 4 \\ 0 \\ 2 \\ 0 \\ 1 \\ 2 \\ 0 \\ 11 \\ 0 \\ 2 \\ 0 \\ 1 \\ 0 \\ 4 \\ 2 \\ 0 \\ \end{array} $	$   \begin{array}{c}     3 \\     0 \\     1 \\     0 \\     0 \\     0 \\     0 \\     2 \\     0 \\     1 \\     0 \\     1 \\     0 \\     1 \\     0 \\     1 \\     0 \\     $	$\begin{array}{c} 0 \\ 0 \\ 0 \\ 0 \\ 0 \\ 0 \\ 0 \\ 0 \\ 0 \\ 0 $	$\begin{array}{c} 0 \\ 0 \\ 0 \\ 0 \\ 0 \\ 0 \\ 0 \\ 0 \\ 0 \\ 0 $	$\begin{array}{c} 0 \\ 0 \\ 0 \\ 0 \\ 0 \\ 0 \\ 0 \\ 0 \\ 0 \\ 0 $	0 0 0 0 0 0 0 0 0 0 0 0 0 0 0 0 0 0 0	$\begin{array}{c} 0 \\ 0 \\ 0 \\ 0 \\ 0 \\ 0 \\ 0 \\ 0 \\ 0 \\ 0 $	$\begin{array}{c} 94\\ 16\\ 18\\ 9\\ 17\\ 21\\ 0\\ 33\\ 1\\ 14\\ 3\\ 16\\ 0\\ 27\\ 6\\ 31\\ \end{array}$

\* Other departments and offices include: Office of Distance Learning, The Graduate School, ISPA, LSI, National High Magnetic Field Lab., Office of the President, Office of the Provost, Office of Research, PC Campus, Center for Civic Education & Service, and Undergraduate Studies.

Source: Office of Institutional Research (Employee File)

The nature of faculty involvement in the governance system of Florida State University is set forth in the Constitution of the University, which designates the Faculty Senate as the basic legislative body of the institution. This structure has been in place since May 1931, when an amendment to the institution's constitution establishing the Senate was adopted by the general faculty and approved by the Board of Control of the state. A number of major amendments have been made since that time relating to elections, committees, and other matters. Prior to 1974 the President of the University was the presiding officer of the Senate, but an amendment that year changed the procedure to stipulate that the Senate elect annually its own President from the elected Senators comprising the body.

The Faculty Senate is composed of at least one elected representative from each college and school and one representative each from the Librarians and the Developmental Research School. Except for the two latter representatives, only full-time instructors, assistant professors, associate professors, and professors are eligible for representation in and election to the Senate. Senators serve two-year terms which begin at the April meeting of the Senate, at which time the President of the Senate is elected. The Steering Committee is composed of seven members elected by the voting members of the Senate to staggered two-year terms; the President of the Senate serves as chair of the committee.

The Faculty Senate formulates measures for maintaining a comprehensive educational policy and for maximum use of the University's intellectual resources. It determines and defines University-wide policies on academic matters, including Liberal Studies policy, admission, grading standards, and requirements for the awarding of degrees. The Senate may also formulate opinions on any subject of interest to the University and adopt resolutions thereon.

### Presidents of the Faculty Senate

Wayne C. Minnick	1973-74	Fred Leysieffer	1992-94
Fred L. Standley	1974-75	Marilyn Young	1994-96
Wayne C. Minnick	1975-76	Marie Cowart	1996-98
James E. Pitts	1976-77	Robley Light	1998-00
Gregory R. Choppin	1977-78	Karen Laughlin	2000-02
James É. Pitts	1978-79	Valliere Richard Auzenne	2002-05
Clifford K. Madsen	1979-80	James Cobbe	2005-07
Fred L. Standley	1980-81	Jayne Standley	2007-09
Katherine B. Hoffman	1981-82	Eric C. Walker	2009-11
H. Frederick Kreimer	1982-83	Sandra Lewis	2011-13
Steve Edwards	1983-85	Gary Tyson	2013-15
H. Frederick Kriemer*	1984-85	Susan Fiorito	2015-17
Merrill B. Hintikka	1985-87	Todd Adams	2017-19
James E. Pitts**	1987-88	Kristine Harper	2019-20
Leo Sandon	1988-90	Eric Chicken***	2020-23
Alan Mabe	1990-92	Bridgett Birmingham	2023-
		5 0	

\* Elected Senate President for the remainder of Dr. Edwards' term when Edwards became the Dean of the Faculties.

\*\* After the death of Dr. Hintikka on January 1, 1987, Dr. Pitts was authorized to fulfill functions of the President for the remainder of the term. Dr. Pitts was elected President for the 1987-88 term.

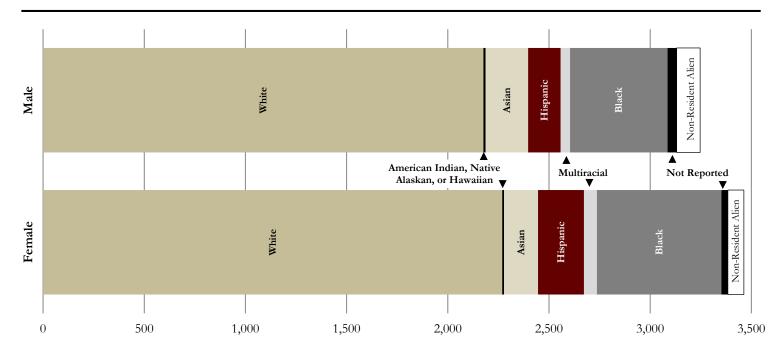
\*\*\* After Dr. Harper's departure from FSU on January 1, 2020, Dr. Chicken fulfilled the functions of the President for the remainder of the term.

### 2022-2023 Steering Committee

Eric Chicken (President)	Statistics
Bridgett Birmingham (Co-Chair)	University Libraries
Todd Adams	Physics
Enrique Alvarez	Modern Languages
Roxanne Hughes	Natl High Magnetic Field Lab
Jennifer Proffitt	Communication
Nancy Rogers	Music
Erin Ryan	Law

Online Resource: The Faculty Senate's website can be accessed online at: <u>http://facsenate.fsu.edu/</u>

# Full-Time Employees by Occupational Category, Ethnicity & Gender, Fall 2022



Occupational Category	Asian	Black	Hispanic	American Indian	Hawaiian/ Pacific	White	Non-Res. Alien	Multi- Racial	Not Reported	Total
Total Full-Time Employees	378	1,097	388	13	7	4,445	195	110	77	6,710
Female	168	615	227	6	3	2,269	79	64	32	3,463
Male	210	482	161	7	4	2,176	116	46	45	3,247
Faculty - Instructional, Research, Public Svc.	263	105	122	1	1	1358	164	34	26	2,074
Female	95	64	63	0	0	578	60	18	8	886
Male	168	41	59	1	1	780	104	16	18	1,188
Librarians, Curators, Academic Support	29	111	63	2	1	580	4	12	5	807
Female	21	78	47	1	1	396	4	7	4	559
Male	8	33	16	1	0	184	0	5	1	248
Management	8	33	15	0	3	232	0	5	3	299
Female	4	20	7	0	0	122	0	2	0	155
Male	4	13	8	0	3	110	0	3	3	144
Business & Financial Operations	20	181	71	3	2	756	4	14	11	1,062
Female	19	134	58	2	2	539	3	12	8	777
Male	1	47	13	1	0	217	1	2	3	285
Computer, Engineering, & Science	39	61	46	2	0	546	14	22	17	747
Female	18	25	10	0	0	139	6	9	5	212
Male	21	36	36	2	0	407	8	13	12	535
Community Service, Legal Arts, & Media	9	91	26	0	0	353	0	10	5	494
Female	6	48	13	0	0	173	0	8	4	252
Male	3	43	13	0	0	180	0	2	1	242
Healthcare Practitioners & Technical	3	27	7	1	0	74	0	2	2	116
Female	2	23	6	0	0	50	0	1	1	83
Male	1	4	1	1	0	24	0	1	1	33
Service	0	332	13	1	0	157	0	3	3	509
Female	0	140	9	1	0	42	0	2	1	195
Male	0	192	4	0	0	115	0	1	2	314
Office and Administrative Support	5	112	20	3	0	265	3	7	2	417
Female	3	83	14	2	0	215	2	5	1	325
Male	2	29	6	1	0	50	1	2	1	92
Natural Resources, Construction, & Maint.	2	42	5	0	0	110	4	1	3	167
Female	0	0	0	0	0	4	2	0	0	6
Male	2	42	5	0	0	106	2	1	3	161
Production, Transportation & Moving	0	2	0	0	0	3	0	0	0	5
Female	0	0	0	0	0	0	0	0	0	C
Male	0	2	0	0	0	3	0	0	0	5

Source: IPEDS, 2022-23 Human Resources Survey

## State Appropriated Employee Raise Information - Percentages

<u>YEAR</u>	<b>FACULTY</b>	<u>A &amp; P</u>	CAREER SERVICE/USPS
1992-93	0.00 *	0.00	0.00
1993-94 b	3.00 t	3.00	3.00
1994-95 c	4.00 t	4.00	4.00
1995-96 a	3.00 t	3.00	3.00
1996-97 a	3.00 t, p	3.00	3.00
1997-98 a	All 12-month Employees	All 9-month Employees	All 10-month Employees
	\$1,200 (if salary is < \$20,000)	\$900 (if salary is < \$15,000)	\$1,000 (if salary is < \$16,666)
	\$1,000 (if salary is \$20,001 to \$36,000)	\$750 (if salary is \$15,001 to \$27,000)	\$834 (if salary is \$16,667 to \$30,000)
	2.78% (if salary is > \$36,000)	2.78% (if salary is > \$27,000)	2.78% (if salary is > \$30,000)
1998-99 b	Out of Unit Faculty**	Out of Unit A&P***	Out of Unit USPS****
	\$1,200 (if salary is < \$20,000)	\$1,200 (if salary is < \$20,000)	\$1,200 (if salary is < \$20,000)
	\$1,000 (if salary is \$20,001 to \$36,000)	\$1,000 (if salary is \$20,001 to \$36,000)	\$1,000 (if salary is \$20,001-\$36,000)
	2.78% (if salary is > \$36,000)	2.78% (if salary is > \$36,000)	2.78% (if salary is > \$36,000)
1999-00 b	2.80 j	2.80 (\$1,000 minimum)	2.80 (\$1,000 minimum)
2000-01 b	2.50	2.50	2.50
2001-02 c	2.50 k	2.50 (\$600 minimum)	2.50 (\$600 minimum)
2002-03 b	2.50 1	2.50 (\$600 minimum)	2.50 (\$600 minimum)
2003-04 d	2.00 m	2.00 m	2.00 m
2004-05	0.00 n	0.00 n	0.00 n
2005-06 i	3.60	3.60	3.60
2006-07 b	3.00	3.00	3.00
2007-08	0.00 n	0.00 n	0.00 n
2008-09	0.00	0.00	0.00
2009-10	0.00	0.00	0.00
2010-11	0.00	0.00	0.00
2011-12	0.00	0.00	0.00
2012-13	0.00	0.00	0.00
2013-14 b	\$1,400 (if salary <= \$40,000)	\$1,400 (if salary <= \$40,000)	\$1,400 (if salary <= \$40,000)
	\$1,000 (if salary >\$40,000)	1,000 (if salary > $40,000$ )	\$1,000 (if salary > \$40,000)
2014-15	0.00	0.00	0.00
2015-16	0.00	0.00	0.00
2016-17	0.00	0.00	0.00
2017-18	0.00	0.00	0.00
2018-19	0.00	0.00	0.00
2019-20	0.00	0.00	0.00
2020-21	0.00	0.00	0.00
2021-22	0.00	0.00	0.00
2022-23	0.00	0.00	0.00

Notes:

a Effective January 1

b Effective October 1

c Effective November 1

d Effective December 1

a 3% raises for 1991-92 were to be effective January 1, 1992; financial cutbacks moved this to February 14 before being completely rescinded. On March 11, 1993, the Florida Supreme Court ruled the legislature did not have the authority to rescind the raises and that in-unit employees were due back pay for January 1 - June 30, 1992.
 Effective August 1 for 12-month employees; August 9 for 9-month faculty.

t \$5,000 permanent rate adjustments were awarded to 130 faculty through the Teacher Incentive Program.

p 9% permanent rate adjustment was awarded to 41 professors under the Professor Excellence Program.

\* Faculty promotions paid from available funds.

\*\* For in-unit faculty, there is a \$500 minimum for 9-month, \$667 for 12-month; promotions; & the remaining amount of the 2.788% pool is for dept merit.

\*\*\* For in-unit A&P, there is a merit pool of 2.788%.

\*\*\*\* For in-unit USPS: AFSCME employees get 3% across the board with a \$1,000 minimum; PBA steps are adjusted by the top two tiers of the three tier plan; FNA steps are going up by 3%.

j For in-unit faculty, there is a \$500 min. for 9-month, and \$667 min. for 12-month.

k Faculty average. Includes merit, minimums, and most of the cost of promotions; in-unit faculty minimums were \$600 for 9-month and \$800 for 12-month; out-of-unit faculty minimum was \$600 for 12-month

Faculty minimums were \$450 for 9-mo., \$500 for 10-mo. & \$600 for 12-mo. Cost of promotions was paid from rate/salary provided for vacant salary positions.
 Faculty minimum/maximum increases were \$375/\$1,050 for 9-month, \$417/\$1,167 for 10-month, and \$600/\$1,400 for 12-month. Cost of promotions was paid from

rate and salary provided for vacant salary positions. The minimum/maximum increases for A&P and Career Service/USPS employees were \$500/\$1,400.

n \$1,000 one-time bonus

#### Source: FSU Budget Office

Online Resource: Position and rate information is available on the Budget Office website at https://budget.fsu.edu/Position-And-Rate

# Awards and Honors



Photo: FSU Photography Services

2022-23 Lawton Distinguished Professor Lilian Garcia-Roig – Art Eminent Scholar Chairs have been established to attract outstanding faculty to the Florida State University to provide excellence in teaching and research in a designated scholarly field. These Chairs are established through contributions from the private sector and matching funds from the State of Florida. As of July 2017, Florida State University had the following Eminent Scholar Chairs.

Department

#### Eminent Scholar Chair

Ada-Belle Winthrop-King in French Bank of America in Finance (formerly Barnett Bank) Ben Weider in Napoleonic and French Revolutionary Studies Burt Reynolds in Regional and Professional Theatre Charlotte Edwards Maguire, M.D. Endowed Chair in Geriatrics Curtis Mayes Orpheus Chair in Musicology DeVoe L. Moore & Family for the Study of Critical Issues in Economic Policy and Government Don Fuqua in Engineering and Science Edward Ball in International Law Embarq in Engineering Eminent Scholar Chair in Family & Child Sciences Fannie Wilson Smith in Banking Francis Eppes Eminent Scholar Frank & Yolonde Fowler in Biological Sciences FSCW / Conradi Memorial Eminent Scholar George R. Langford Family in Arts and Sciences Gus A. Stavros in Economic Education Harold & Barbara Chastain in Real Estate Haywood & Betty Taylor in Business Administration Jerry Collins in Public Administration Jim and Betty Ann Rodgers in Medicine John & Hallie Quinn for Renewal of American Heritage and American Free Enterprise John R. Kerr in Marketing LeRoy Collins in Civic Education and Political Science Lucille P. and Elbert B. Shelfer in Music Marcus Bailey and Betty Graves Shelfer in Music Theatre Maximillian E. and Marion O. Hoffman in Theatre Patty Hill Smith in Finance Payne H. and Charlotte Hodges Midyette in Insurance Pearl S. Tyner Distinguished Professor Reubin O'D. Askew in Florida Government and Politics Richard W. Ervin in Law Rod and Hope Brim in Economics Ronald and Carolyn Hobbs in Statistics Sir M. James Lighthill in Mathematics & Computational Science Syde P. Deeb in Political Science Thomas L. Williams, Jr. in Information & Management Sciences Tobias Simon Chair in Public Law University Eminent Scholar Chair in Engineering William H. & Lucyle T. Werkmeister in Philosophy William H. & Lucyle T. Werkmeister in Philosophy William R. & Lenore Mote in Fisheries Ecology & Enhancement William R. & Lenore Mote in Marine Biology Unnamed Chair Unnamed Chair Unnamed Chair Unnamed Chair Unnamed Chair Unnamed Chair Wiley and Lucilla Housewright in Music Bernard F. Sliger in Engineering Joy S. Jinks in Community & Organizational Change Mildred and Claude Pepper in Social Gerontology Mina Jo Powell in Neuromuscular & Neurological Sciences SunTrust in Trust and Investment Management University Eminent Scholar Chair Vincent V. & Agatha Thursby

#### Modern Languages Finance History Theatre Medicine Music Economics/Social Sciences Mechanical Engineering Law Electrical & Computer Engineering Family & Child Sciences/Human Sciences Finance Psychology Biological Sciences Psychology Classics Economics/Education Risk Mgmt/Insur., Real Estate & Bus. Law Management Public Administration & Policy Biomedical Sciences/Medicine Social Sciences/Economics Marketing Political Science Music Music/Music Theatre Theatre Finance Risk Mgmt/Insur., Real Estate & Bus. Law Dance Public Administration & Policy Law Economics Statistics Mathematics Political Science Management Information Systems Law Engineering Philosophy Philosophy **Biological Science Biological Science** Communication Communication Communication Information/Library Science Information/Library Science Information/Library Science Music Engineering Urban and Regional Planning Sociology/Aging Medicine Finance NHMFL. Visual Arts & Dance

#### Person Filling Chair

Martin Munro James Ang Rafe Blaufarb Visiting - Heather Provost Ken Brummel-Smith Denise Von Glahn

Keith Ihlanfeldt Farrukh Alvi Frederick Abbott Jim Zheng Francis D. Fincham David Humphrey Roy Baumeister Peter Frasere Karl Anders Ericsson John Dillon James D. Gwartney Visiting – G. Stacy Sirmans Pamela L. Perrewe Richard Feiock Pradeep Bhide

R. Mark Isaac Joe Cronin Lonna Atkeson Multiple (17) Douglas Fisher Kevin Covert Yingmei Cheng Patricia Born Gerri Houlihan Frances Berry Amit Agarwal David A. Macpherson Deb Sinha Mohammed Hussaini William D. Berry Bruce Lamont Fernando Teson Lou Cattafesta Alfred Mele Michael Ruse Pete Peterson Visiting - Peter Edmunds John Mayo Marilyn Young Ed Worting Ronald Blazek Thomas Hart Jane Robbins Rotating Vacant Vacant Vacant Frank Kozel Vacant Vacant Vacant

### Krafft Professors (Formerly Eppes Professors)

In 2020, the Eppes professorship was renamed to honor the late Marie Krafft, who served as a professor of chemistry at FSU for three decades. Krafft joined the FSU faculty in 1984 and gained widespread recognition for her contributions to organometallic chemistry and synthetic organic chemistry. She mentored numerous graduate students and postdoctoral researchers. In 2009, she received the University Undergraduate Teaching Award in recognition of excellence in teaching. Krafft professors are often deemed "Super Professors" because of the high quality of their character, vision, and intellect.

Krafft Professor	Department	Date of Designation
Robert Butler Jr.	English/Creative Writing	August 8, 2000
Anne Coldiron	English	September 5, 2018
Suzanne Farrell	Dance	August 8, 2000
Gerald Ferris*	Psychology/Management	August 8, 2000
Laura Greene	Physics/NHMFL	August 11, 2015
Max Gunzburger*	Scientific Computing	August 8, 2002
Leonard Lapointe*	Communication Disorders	August 8, 2000
David Larbalestier	Mechanical Engineering/NHMFL	July 1, 2006
Leonard Lapointe*	Communication Disorders	August 8, 2000

\*Denotes funded retired Krafft professors

### **Daisy Parker Flory Alumni Professors**

The award was established in 1985 to honor Dr. Daisy Parker Flory, Professor of Political Science, who was Dean of the Faculties from 1973 until her retirement in 1984. The award is given to recognize and honor faculty who have contributed to the University through their exemplary and sustained service to students, faculty, discipline/profession, and community.

Daisy Parker Flory Alumni Professors	<u>Department</u>	Date of Designation
Clifford K. Madsen	Music	1985-86
Fred Standley	English	1985-86
Patricia Y. Martin	Sociology	1989-90

## **McKenzie Professors**

These awards, funded by Sarah P. and W. Guy McKenzie, Sr. (formally funded by the FSU Foundation), honor full-time, tenured professors who exemplify high standards of performance in teaching, research and service.

McKenzie Professors	<u>Department</u>	Date of Designation
Janet G. Burroway	English	1987
Thomas R. Dye	Government; Policy Sciences	1987
Jaako Hintikka	Philosophy	1987
Louis N. Howard	Mathematics	1987
William O. Winstead	Music	1987
Karen J. Berkley	Psychology	1989
David K. Kirby	English	1989
Christopher Hunter	Mathematics	1991

Named Professorships are a means of recognizing and honoring outstanding faculty in the colleges of Florida State University.

Named in 1999-2000	Title of Named Professorship	College	<u>Department</u>
William J. Cloonan	Richard L. Chapple Prof. of Modern Languages & Linguistics	Arts & Sciences	Modern Languages & Ling.
Nancy T. de Grummond	M. Lynette Thompson Professor of Classics	Arts & Sciences	Classics
Zachary Fisk	Paul A. M. Dirac Professor of Physics	Arts & Sciences	Physics
Stanley E. Gontarski	Sarah Herndon Professor of English	Arts & Sciences	English
Vasken Hagopian	Joseph E. Lannutti Professor of Physics	Arts & Sciences	Physics
Frances C. James	Pasquale Graziadei Professor of Biological Science	Arts & Sciences	Biological Science
Neil T. Jumonville	William Warren Rogers Professor of History	Arts & Sciences	History
David E. Loper	George W. Devore Professor of Geological Sciences	Arts & Sciences	Geological Sciences
Alan G. Marshall	Kasha Professor of Chemistry	Arts & Sciences	Chemistry & Biochemistry
Joseph R. McElrath	William Hudson Rogers Professor of English	Arts & Sciences	English
Richard L. Pfeffer	Carl-Gustaf Rossby Professor of Meteorology	Arts & Sciences	Meteorology
Melvin E. Stern	V. W. Ekman Professor of Oceanography	Arts & Sciences	Oceanography
Walter R. Tschinkel	Margaret Y. Menzel Professor of Biological Science	Arts & Sciences	Biological Science
Richard K. Wagner	Alfred Binet Professor of Psychology	Arts & Sciences	Psychology
Jack T. Fiorito	J. Frank Dame Professor of Management	Business	Management
Carol A. Darling	Margaret Rector Sandels Professor of Human Sciences	Human Sciences	Family & Child Sciences
Richard R. Portman	Gordon Sawyer Professor of Recording Arts	MP Arts	Motion Picture Arts
Andre Thomas	Owen F. Sellers Professor of Music	Music	Music
William D. Berry	Marian D. Irish Professor of Political Science	Social Sciences	Political Science
David A. MacPherson	Abba Lerner Professor of Economics	Social Sciences	Economics
Willa Jo (Jawole) Zollar	Nancy Smith Fichter Professor of Dance	Visual Arts & Dance	Dance
Named in 2000-2001	Title of Named Professorship	<u>College</u>	<u>Department</u>
Wendy Bishop	Kellogg W. Hunt Professor of English	Arts & Sciences	English
John L. Bryant	Orville G. Harrold Professor of Mathematics	Arts & Sciences	Mathematics
John A. Corrigan	Edwin S. Gaustad Professor of Religion	Arts & Sciences	Religion
John G. Dorsey	Katherine Blood Hoffman Professor of Chemistry	Arts & Sciences	Chemistry & Biochemistry
Marc E. Freeman	Lloyd M. Beidler Professor of Biological Science	Arts & Sciences	Biological Science
William F. Herrnkind	Robert K. Godfrey Professor of Biological Science	Arts & Sciences	Biological Science
Robert A. Holton	Matthew Suffness Professor of Chemistry	Arts & Sciences	Chemistry & Biochemistry
Thomas E. Joiner	Bright-Burton Professor of Psychology	Arts & Sciences	Psychology
John E. Kelsay	Richard L. Rubenstein Professor of Religion	Arts & Sciences	Religion
Kirby W. Kemper	John David Fox Professor of Physics	Arts & Sciences	Physics
William T. Lhamon	George M. Harper Professor of English	Arts & Sciences	English
Nancy H. Marcus	Mary Sears Professor of Oceanography	Arts & Sciences	Oceanography
Ian W. McKeague	Ralph A. Bradley Professor of Statistics	Arts & Sciences	Statistics
Sheila Ortiz-Taylor	Francis G. Townsend Professor of English	Arts & Sciences	English
Joseph F. Owens	Guenter Schwarz Professor of Physics	Arts & Sciences	Physics
Mark F. Pietralunga	Victor Oelschläger Professor of Modern Languages	Arts & Sciences	Modern Languages & Ling.
Mark A. Riley	Raymond K. Sheline Professor of Physics	Arts & Sciences	Physics
Friedrich K. Stephan	Curt P. Richter Professor of Psychology & Neuroscience	Arts & Sciences	Psychology
W. Jeffrey Tatum	Olivia Nelson Dorman Professor of Classics	Arts & Sciences	Classics
Joseph K. Torgesen	Robert M. Gagne Professor of Psychology & Education	Arts & Sciences	Psychology
K. Michele Kacmar	Charles A. Rovetta Professor of Management	Business	Management
Amy M. Wetherby	L. L. Schendel Professor of Communication Disorders	Communication	Communication Disorders
	Wayne C. Minnick Professor of Communication	Communication	Communication
Marilyn J. Young Joseph C. Beckham		Education	
Namas Chandra	Allan Tucker Prof. of Educational Policy Studies & Leadership		Ed. Leadership & Policy Studies
	Krishnamurty Karamcheti Professor of Engineering	Engineering	Mechanical Engineering
Michael H. Peters	Elvin J. Dantin Professor of Engineering	Engineering	Chemical Engineering
Hsu-Pin (Ben) Wang	Simon Ostrach Professor of Engineering	Engineering	Industrial & Manufacturing Eng.
Emily M. Haymes	C. Etta Walters Professor of Exercise Science	Human Sciences	Nutrition, Food & Exercise Sci.
Robert J. Moffatt	Georgia Alice Stamford Professor of Exercise Science	Human Sciences	Nutrition, Food & Exercise Sci.
Douglas W. Kiefer	Donald Brittain Professor of Cinematography	MP Arts	Motion Picture Arts
Frank Kowalsky	Joseph A. White Professor of Music	Music	Music
Jayne M. Standley	Ella Scoble Opperman Professor of Music	Music	Music
Melissa A. Hardy	Raymond F. Bellamy Professor of Sociology	Social Sciences	Sociology
David W. Rasmussen	James H. Gapinski Professor of Economics	Social Sciences	Economics
C. Aaron McNeece	Walter W. Hudson Professor of Social Work	Social Work	Social Work
Cynthia J. Hahn	Gulnar K. Bosch Professor of Art History	Visual Arts & Dance	Art History

#### Named in 2001-2002

Bruce T. Boehrer Allan J. Clarke Elbio R. Dagotto Naresh S. Dalal William K. Dewar William Ross Ellington Roberto G. Fernandez Alan R. Lang Sharon E. Nicholson Doron Nof William H. Outlaw, Jr. Stephan von Molnar Mark D. Winegardner Sherwood W. Wise, Jr. Ronald E. Goldsmith Gary R. Heald Thomas G. Blomberg Shridhar K. Sathe John B. Ruhl Roy E. Delp John M. Geringer Isaac W. Eberstein

#### Named in 2002-2003

Howard A. Baer R. Bruce Bickley Philip L. Bowers James S. Brooks William C. Burnett Jeffrey P. Chanton Robert J. Contreras Timothy A. Cross John J. Fenstermaker Marie E. Krafft John R. Quine Thomas M. Roberts Pamela K. Coats Marcy P. Driscoll Adam J. Hirsch Carolyn A. Bridger S. Douglass Seaton Charles E. Connerly

#### Named in 2003-2004

Bettye Ann Case Jack E. Crow Dean Falk Robert J. Gellately Hunt Hawkins Ruby E. Krishnamurti Efstratios Manousakis Mary E. Pohl Amanda Porterfield Per Arne Rikvold Joseph B. Schlenoff Samuel L. Tabor David B. Whalley Xiaolei Zou Howard Goldstein Robert A. Reiser

#### **Title of Named Professorship**

Bertram H. Davis Professor of English Adrian E. Gill Professor of Oceanography Edward A. Desloge Professor of Physics Dirac Professor of Chemistry Pierre Welander Professor of Oceanography Michael J. Greenberg Professor of Biological Science Dorothy Lois Breen Hoffman Prof. of Modern Lang. & Ling. R. Robert Browning Professor of Psychology Heinz and Katharina Lettau Professor of Climatology Fridtjof Nansen Professor of Oceanography Peter H. Homann Professor of Biological Science Robert A. Kromhout Professor of Physics Janet G. Burroway Professor of English Lyman D. Toulmin Professor of Geological Sciences Richard M. Baker Professor of Marketing Theodore Clevenger, Jr., Professor of Communication Sheldon L. Messinger Professor of Criminology D. K. Salunkhe Professor of Food Science Joseph Story Professor of Law Walter S. James Professor of Voice Lewis V. Pankaskie Professor of Music Charles Meade Grigg Professor of Sociology

### **Title of Named Professorship**

J. Daniel Kimel Professor of Physics Griffith T. Pugh Professor of English Dwight B. Goodner Professor of Mathematics Grace C. and William G. Moulton Professor of Physics Carl Henry Oppenheimer Professor of Oceanography John Widmer Winchester Professor of Oceanography James C. Smith Professor of Psychology Earl Frieden Professor of Chemistry and Biochemistry Fred L. Standley Professor of English Martin A. Schwartz Professor of Chemistry Charles W. McArthur Professor of Mathematics Robert B. Short Professor of Biological Science Robert C. Earnest Professor of Finance Leslie J. Briggs Professor of Educational Research David M. Hoffman Professor of Law John Boda Professor of Music Warren D. Allen Professor of Music William G. & Budd Bell Prof. of Urban & Regional Planning

### Title of Named Professorship

Olga Larson Professor of Mathematics John and Geraldine P. Schuler Professor of Physics Hale G. Smith Professor of Anthropology Earl Beck Professor of History James M. McCrimmon Professor of English J. Stewart Turner Professor of Oceanography Donald Robson Professor of Physics Laura Jepsen Professor of Anthropology Robert A. Spivey Professor of Religion James Gust Skofronick Professor of Physics Leo Mandelkern Professor of Polymer Science Norman P. Heydenburg Professor of Physics E.P. Miles Professor of Computer Science Jule Charney Professor of Meteorology Donald M. Baer Professor of Comm. Sciences & Disorders Robert M. Morgan Professor of Instructional Systems

#### College **Department** Arts & Sciences English Oceanography Arts & Sciences Arts & Sciences Physics Arts & Sciences Chemistry & Biochemistry Arts & Sciences Oceanography Arts & Sciences Biological Science Modern Languages & Linguistics Arts & Sciences Arts & Sciences Psychology Arts & Sciences Meteorology Arts & Sciences Oceanography Arts & Sciences **Biological Science** Arts & Sciences Physics English Arts & Sciences Arts & Sciences Geological Sciences Business Marketing Communication Communication Criminology Criminology & Criminal Justice Human Sciences Nutrition, Food & Exercise Sciences Law Law Music Music Music Music

Sociology

#### **College**

**College** 

Social Sciences

**Department** Arts & Sciences Physics Arts & Sciences English Arts & Sciences Mathematics Arts & Sciences Physics Arts & Sciences Oceanography Arts & Sciences Oceanography Arts & Sciences Psychology Arts & Sciences Chemistry & Biochemistry Arts & Sciences English Arts & Sciences Chemistry & Biochemistry Mathematics Arts & Sciences **Biological Science** Arts & Sciences Business Finance Education Ed. Psychology & Learning Systems Law Law Music Music Music Music Social Sciences Urban & Regional Planning

### **Department**

Mathematics Arts & Sciences Physics Arts & Sciences Arts & Sciences Anthropology Arts & Sciences History Arts & Sciences English Arts & Sciences Oceanography Arts & Sciences Physics Arts & Sciences Anthropology Arts & Sciences Religion Physics Arts & Sciences Chemistry & Biochemistry Arts & Sciences Arts & Sciences Physics Arts & Sciences **Computer Science** Arts & Sciences Meteorology Communication Communication Disorders Ed. Psychology & Learning Systems Education

### 2003-2004 (cont.)

Emmanuel G. Collins Alice-Ann Darrow Eliza T. Dresang Eric P. Ohlsson Colleen L. Muscha Thomas L. Anderson Lynda J. Davis

#### Named in 2004-2005

Paul Cottle Henry Fuelberg Kenneth Roux Gershon Tenenbaum Justin Schwartz Bryan Goff Patrick Meighan Frances Berry Richard Feiock Robert Jay Turner

#### Named in 2005-2006

Bernd A. Berg Neil H. Charness Raymond R. Fleming Harrison B. Prosper Kenneth A. Taylor Lori J. Walters Kathleen Yancey Rolf A. Zwaan Theodore G. Chiricos Pamela S. Carroll Steven W. Van Sciver Nicholas F. Mazza

#### Named in 2008-09

Eric Baumer Tim Sass

#### **Title of Named Professorship**

John H. Seely Professor of Mechanical Engineering Irvin Cooper Professor of Music Eliza Atkins Gleason Professor of Information Studies Charles O. DeLaney Professor of Music Don Stowell, Jr. Professor of Theatre Jessie Lovano-Kerr Professor of Art Education Nellie-Bond Dickinson Professor of Dance

### Title of Named Professorship

Steve Edwards Professor of Physics David W. Stuart Professor of Meteorology Kurt G. Hofer Professor of Biological Science Benjamin S. Bloom Professor of Education Jack E. Crow Professor of Engineering Robert T. Braunagel Professor of Music Alfred N. Tipton Professor of Music Frank Sherwood Professor of Public Administration Augustus B. Turnbull Professor of Public Administration Marie E. Cowart Professor of Epidemiology and Sociology

### Title of Named Professorship

Paul A. Dirac Professor of Physics
William G. Chase Professor of Psychology
John Francis Dugan Prof. of Modern Languages & Ling.
Kirby Kemper Professor of Physics
Donald L. D. Caspar Professor of Biological Sciences
Harry F. Williams Professor of French
Kellogg W. Hunt Professor of English
F. C. Donders Professor of Psychology
William J. Wilson Prof. of Criminology & Criminal Justice
Dwight L. Burton Professor of English Education
John H. Gorrie Professor of Mechanical Engineering
Patricia V. Vance Professor of Social Work

### Title of Named Professorship

Allen E. Liska Professor of Criminology Charles & Joan Haworth Professor of Economics <u>College</u>

EngineeringMechanical EngineeringMusicMusic TherapyInformation StudiesInformation StudiesMusicMusicTheatreTheatreVisual Arts & DanceArt EducationVisual Arts & DanceDance

#### **College**

Arts & Sciences Arts & Sciences Arts & Sciences Education Engineering Music Music Social Sciences Social Sciences Social Sciences

#### College

Arts & Sciences Criminology Education Engineering Social Work

### **College**

Criminology Social Sciences

#### Department

**Department** 

Physics Meteorology Biological Science Ed. Psychology & Learning Systems Mechanical Engineering/NHMFL Music Music Public Administration and Policy Public Administration and Policy Sociology

### Department

Physics Psychology Modern Languages & Linguistics Physics Biological Science Modern Languages & Linguistics English Psychology Criminology & Criminal Justice Middle & Secondary Education Mechanical Engineering Social Work

#### **Department**

Criminology & Criminal Justice Economics

Source: Office of Faculty Development and Advancement

The Robert O. Lawton Distinguished Professor award is the highest honor faculty can bestow on a colleague. This award was first presented in 1957-58 and was known as the Distinguished Professor award until 1981 when it was renamed in honor of the late Vice President for Academic Affairs Robert O. Lawton. At that time past recipients also were designated Lawton Distinguished Professors.

Year	Recipient	Department	Year	<b>Recipient</b>	<u>Department</u>
	William Hudson Rogers	English	<u>1021</u> 1996-97	Joseph Travis	Biological Science
	Marian Doris Irish	Government	1997-98	De Witt Sumners	Mathematics
	Anna Forbes Liddell	Philosophy	1998-99	Myles Hollander	Statistics
	Ernest Max Grunwald	Chemistry	1999-00	James J. O'Brien	Meteorology &
	Wiley Lee Housewright	Music	1777-00	James J. O Dhen	Oceanography
	Michael Kasha	Chemistry	2000-01	Christopher Tam	Mathematics
	Dorothy Hoffman	Modern Languages	2000-01	Nancy H. Marcus	Oceanography
	Carlisle Floyd, Jr.	Music	2001-02	Kirby W. Kemper	Physics
	Betty Monaghan Watts	Food and Nutrition	2002-03	David Kirby	English
	Raymond K. Sheline	Chemistry	2003-04	Not Awarded	Eligiisti
	Gregory R. Choppin	Chemistry	2004-03	Jayne M. Standley	Music Therapy
	Eugene D. Nichols	Mathematics Ed.	2003-00	Alan G. Marshall	Chemistry &
	Earl Frieden	Chemistry	2000-07	maii G. Maishan	Biochemistry
	Ralph Allan Bradley	Statistics	2007-08	Walter Tschinkel	Biological Science
	Lloyd Mumbauer Beidler	Biological Science	2007-08	Stanley Gontarski	8
	Kellogg Wesley Hunt	English	2008-09	Richard K. Wagner	English Psychology
	I. Richard Savage	Statistics	2009-10	Thomas E. Joiner	, O,
	Daniel Ralph Kenshalo	Psychology	2010-11 2011-12	Ð	Psychology Dance
	Richard Gordon Fallon	Theatre	2011-12	Jawole Willa Jo Zollar Naresh S. Dalal	
	Elena Nikolaidi	Music	2012-13	Naresh 5. Dalal	Chemistry &
	Richard L. Rubenstein	Religion	2012 14	Chuidhan V. Satha	Biochemistry
	Seymour L. Hess	Meteorology	2013-14	Shridhar K. Sathe	Nutrition, Food & Exercise Science
	George M. Harper	English	2014 15	Mault A. Dilow	
	Harry M. Walborsky	Chemistry	2014-15 2015-16	Mark A. Riley	Physics Scientific Computing
	Robert Gilmer	Mathematics		Max D. Gunzburger	Scientific Computing
	Robert M. Gagne	Ed Research, Dev,	2016-17	Joseph B. Schlenoff	Chemistry &
1902-03	Robert M. Gagne	& Foundations	2017-18	Loffwar Chantan	Biochemistry Earth, Ocean and
1083 84	J. Herbert Taylor	Biological Science	2017-10	Jeffrey Chanton	Atmospheric Sci.
	Leo Mandelkern	Chemistry	2018-19	Pamela L. Perrewé	-
	Frank Proschan	Statistics	2018-19	Timothy Cross	Management NHMFL, Chemistry &
	T.N. Krishnamurti	Meteorology	2019-20	Timoury Cross	Biochemistry
	Daniel Simberloff	0,	2020-21	Sharon Michalaon	2
	Werner Herz	Biological Science Chemistry	2020-21	Sharon Nicholson	Earth, Ocean and
	Clifford K. Madsen	Music	2021-22	Jorge Piekarewicz	Atmospheric Sci.
	Richard L. Greaves	History	2021-22	5 0	Physics English
	Donald Robson			Gary Taylor	English
		Physics Dance	2022-23	Maxine Montgomery	English
	Nancy Smith Fichter E. Imre Friedmann		2023-24	Lilian Garcia-Roig	Art
		Biological Science			
	James C. Smith	Psychology Statistics			
	Jayaram Sethuraman				
	Kurt G. Hofer	Biological Science			
1772-70	Janet G. Burroway	English			

Source: Office of the President

Year	<u>Recipient</u>	<u>Department</u>
<u>1990</u>	Ronald J. Clark	Chemistry
1770	Kurt G. Hofer	Biological Science
	Donald D. Horward	History
	Clifford K. Madsen	Music
	Edward K. Mellon	Chemistry
1991	James P. Jones	History
1771	William T. Lhamon	English
	Michael Rashotte	Psychology
	William Rogers	History
	Leo Sandon	Religion
1992	Janet G. Burroway	English
1993	David B. Levenson	Religion
1994	James C. Smith	Psychology
1995	Stephen P. Leach	Computer Science
1996	Eric C. Walker	English
1997	Carol A. Darling	Family & Child Sciences
1998	Kenneth A. Goldsby	Chemistry
1999	Dennis Moore	English
2000	Robert Reiser	Educational Research
2001	John Fenstermaker	English / American & Florida Studies
2002	Not Awarded	8 ,
2003	Shridhar K. Sathe	Nutrition, Food, & Exercise Science
2004	Karen B. Everage	Mathematics
2005	Charles Ouimet	Medicine
2006	Pamela Carroll	Middle & Secondary Education
2007	David Kirby	English
2008	William Christiansen	Finance
2009	Mark Ziegler	Communication
2010	Pamela K. Coats	Finance
2011	Jill Quadagno	Sociology
2012	Lenore McWey	Family & Child Sciences
2013	Matthew Shaftel	Music
2014	Annette Schwabe	Sociology
2015	Patricia Spears Terebelski	Biological Science
2016	Lisa Scott	Communication Science & Disorders
2017	Arthur A. Raney	Communication
2018	Gregory Erickson	Biological Science
2019	John Parks, IV	Music
2020	Michael Ormsbee	Nutrition, Food, & Exercise Science
2021	Raphael Kampmann	Engineering
2022	Nora Underwood	Biological Science
2023	Russell B. Clayton	Communication

The Distinguished Teacher award is the university's top award for teaching.

Source: Office of the President

## University Teaching Awards

Excellence in Undergraduate Teaching Awards were first awarded in 1962-63 and were then designated as the Coyle E. Moore, Jr. Awards. They were continued (and overlapped) as the George Miller Teaching Awards in 1966-67 and 1967-68, the Amoco/Standard Oil Foundation Awards from 1967 through 1977, the President's Teaching Awards from 1977-78 through 1984-85, and beginning in 1985-86, they were designated as the University Teaching Awards.

### The Coyle E. Moore, Jr. Award

		<u></u>	<u>, , , , , , , , , , , , , , , , , , , </u>		
<u>1962-63</u> James P. Jones	History	<u>1963-64</u> William W. Rogers	History	<u>1964-65</u> Katherine Hoffman	Chemistry
<u>1965-66</u> Steve Edwards	Physics	<u>1966-67</u> Michael J. Shaara	English	<u>1967-68</u> Ingrid Tiesler	Modern Languages
		The George M	iller Teaching Award		
<u>1966-67</u> Eva May Atwood	Modern Languages	<u>1967-68</u> Robley Light	Chemistry		
		Amoco/Standard	Oil Foundation Awards	<u>5</u>	
<u>1967</u> Homer A. Black Donald D. Horward Dorothy M. Schlitt	Business (Accounting) History Science Education	<b>1968</b> Richard Baker, Jr. Joann James Robert J. Kansky	Marketing Modern Languages Mathematics Education	<u>1969</u> Harrison Chase William H. Heflin William H. Long	Geography Foreign Language Ed. Meteorology
<u>1970</u> Azzurra B. Givens Edward K. Mellon Charles T. Wellborn	Modern Languages Chemistry Religion	<b>1971</b> Ronald J. Clark Carolyn J. Schluck Jerome H. Stern	Chemistry Elementary Education English	<b>1972</b> Joyotpaul Chaudhuri W. W. de Grummond Jeanne L. Ryan	
<u>1973</u> John J. Carey Marilyn P. Gombosi Kay Judkins	Religion Music Clothing & Textiles	<b>1974</b> David L. Ammerman Janet G. Burroway James C. Smith	History English Psychology	<u>1975</u> William T. Lhamon Hans S. Plendl Robert Rubanowice	English Physics History
<u>1976</u> Eugene J. Crook Robert Carter Morris Marjorie Sparkman	English Physics Nursing	<b>1977</b> Richard L. Chapple Leo Sandon, Jr. George Weaver	Modern Languages Religion Psychology		
		President's	Teaching Awards		
<b>1977-78</b> James P. Jones, Jr. Clifford K. Madsen H. Peter Stowell	History Music English	<b>1978-79</b> Sydney R. Grant Colleen J. Kirk James C. Moore	Educational Research Music Audiology & Speech Pathology	<u>1979-80</u> John R. Albright Patricia A. Dore Kurt G. Hofer	Physics Law Biological Sciences
<u>1980-81</u> Joyce L. Carbonell Mildred W. Ravenell Patricia Rose	Psychology Law Art	<u>1981-82</u> Robert C. Clark E. Joe Nosari Michael E. Rashotte	Childhood, Reading, & Special Education Finance Psychology	<b>1982-83</b> Janice L. Flake Sandra W. Rackley Calvin E. Zongker	Curriculum & Instruction Communication Home & Family Life
<b>1983-84</b> Fanchon F. Funk John A. Payne William W. Rogers	Educational Leadership Audiology & Speech Pathology History	<u>1984-85</u> Edward A. Desloge John J. Fenstermaker Warren B. Nation	Physics English Marketing		

For University Teaching Award recipients in 1985-86 to 1993-94, please reference the 2019-20 and earlier versions of the university fact book.

#### <u>1994-95</u>

Paolo B. Aluffi - Mathematics William J. Cloonan - Modern Languages Valerie J. Conner - History Lynda J. Davis - Dance John A. Degen - Theatre Steven Gey - Law Virginia P. Green - Ed. Theory & Practice William R. Jones - Black Studies Wallace A. Kennedy - Psychology Stephen Leach - Computer Science Darrell E. Levi - History Jean M. Lickson - Theatre James B. Meyer - Psychology Maxine Montgomery - English Mary Ann Moore - Textiles & Consumer Sci. Donald A. Nast - Finance John D. Neill, III - Accounting William O. Oldson - History John A. Payne - Communications David M. Quadagno - Biological Science Paul W. Strait - History David Van Winkle - Physics Eric C. Walker - English C. Walters-Chapman - Family & Child Sci. Edward Wynot, Jr. - History 1998-99 Winnifred Adolph - Modern Languages Jon Ahlquist - Meteorology Michael Blaber - Chemistry James Brey - Communication Karen Clarke - Music Betty Dessants - History

Kevin Eastman - Risk Mgmt. & Insurance Nina Efimov - Modern Languages John Fenstermaker - English Raymond Fleming - Modern Languages Jonathan Grant - History Chanta Haywood - English Gary Heald - Communication Larry Isaac - Sociology Brenda Jarmon - Social Work Frank Johnson - Psychology Joseph McElrath - English Timothy Moerland - Biological Science Hans-Friedrich Mueller - Classics William Outlaw, Jr. - Biological Science Suzanne Parker - Political Science Richard Portman - M.P., TV & Rec. Arts Mark Riley - Physics Douglas Zahn - Statistics

#### 2002-03

Barbara Allison - Family & Child Sciences Albert Barcilon - Meteorology George Bates - Biological Sciences Allen Bathke - Accounting Robert Clark - Elementary Education Patrick Dunnigan - Music Lloyd Epstein - Biological Sciences Laurel Fulkerson - Classics Elizabeth Jakubowski - Middle & Sec. Ed. Maxine Jones - History Danuta Leszczynska - Civil Engineering Jean Lickson - Theatre Timothy Logan - Chemistry Bryan Loney - Psychology Michael Meredith - Biological Sciences Maxine Montgomery - English Joseph Owens - Physics Pushkala Raman - Marketing Cristina Rios - Elementary Education Jayne Standley - Music Oliver Steinbock - Chem. & Biochemistry Frank Vickory - Risk Mgmt/Ins & R.E. Denise Von Glahn - Music Peng Xiong - Physics

#### <u>1995-96</u>

H. Glenn Boggs, II - Risk Management Judy K. Bowers - Music Robert N. Braswell - Industrial Engineering Pamela S. Carroll - Curriculum & Instruction Carol A. Darling - Family & Child Sciences Walter Dick - Educational Research Dean H. Gatzlaff - Risk Management Joey F. George - Information & Mgmt Sci. Larry Gerber - Music Elizabeth Goldsmith - Textiles & Consumer Sci. Jean Graham-Jones - Modern Languages Cathy W. Levenson - Nutrition, Food & Movement Science Christopher Lonigan - Psychology K. Myers-Pietralunga - Interior Design Joe L. Mott - Mathematics Sheila Ortiz-Taylor - English Valentina Pichugin - Modern Languages

Joe M. Richardson - History Alvin Stauber - Risk Management De Witt L. Sumners - Mathematics Robert G. Turner - Finance Frank A. Vickory - Risk Management George E. Weaver - Psychology Thomas M. Welsh - Dance

#### <u>1999-00</u>

Margaret Baldwin - Law Carol Batker - English Wendy Bishop - English George Blakely - Studio Art Shannon Burkes - Religion William Christiansen - Finance Allan Clarke - Oceanography Billy Close - Criminology Barry Diskin - Risk Mgmt. & Insurance John Drew - Music Donald Hodges - Philosophy John McMichael - Mathematics David Macpherson - Economics Robert Marshall - Risk Mgmt. & Insurance Ann Mullis - Family & Child Sciences Jay Rayburn - Communication Sue Reid - Public Admin. & Policy Samuel Rickless - Philosophy Adam Sarty - Physics Martin Schwartz - Chemistry James Sickinger - Classics Kaisheng Song - Statistics James Wooland - Mathematics

#### <u>2003-04</u>

Reb Braddock - M.P., TV & Rec. Arts Leigh Edwards - English David Gaitros - Computer Science Nancy Greenbaum - Chemistry Larry Isaac - Sociology Victoria-Maria MacDonald -Ed. Leadership & Policy Studies Richard Morton - Accounting Michael Peters - Chemical Engineering Gary Smith - Finance Mark Winegardner - English

#### <u>1996-97</u>

Allen W. Bathke, Jr. - Accounting Annette Blackwelder - Mathematics Karen M. Burgess - Mathematics John L. Bryant - Mathematics James E. Croft - Music Nancy de Grummond - Classics Isaac W. Eberstein - Sociology Kathleen M. Erndl - Religion Stanley E. Gontarski - English Richard L. Hagen - Psychology Jeanne Heitmeyer - Textiles & Consumer Sci. James J. Hoffman - Management Allen W. Imershein - Sociology David Kirby - English Richard N. Mariscal - Biological Science Bruce Menchetti - Special Education Gregory A. Riccardi - Computer Science Shridhar Sathe - Nutr., Food & Movement Sci. Stefan C. Norrbin - Economics S. Douglass Seaton - Music William Snyder - Educational Leadership Barry Solomon - Communication Richard K. Wagner - Psychology Virginia G. Walker - Comm. Disorders David S. Warmath - Neuroscience

#### 2000-01

Ljubisa Adamovich - Economics Paolo Aluffi - Mathematics Thomas L. Anderson - Art Education R. Bruce Bickley, Jr. - English William Cloonan - Modern Languages Pamela K. Coats - Finance Paul D. Cottle - Physics Donna J. Crowley - Comm. Disorders Jean Dangler - Modern Languages John A. Degen - Theatre Jorge Delva - Social Work Martin K. Foys - English Elizabeth Goldsmith - Text. & Consumer Sci. Ronald E. Goldsmith - Marketing Ladislav Kubik - Music Patricia Y. Martin - Sociology Thomas S. McCaleb - Economics James McLaughlin - Textiles & Consumer Sci. David Whalley - Computer Science Patrick Meighan - Music Richard J. Morris - Communication Disorders Jorge Piekarewicz - Physics John R. Reynolds - Sociology Don E. Schlagenhauf - Economics Edward D. Wynot, Jr. - History Mark T. Ziegler - Communication

#### 2004-05

Jon Ahlquist - Meteorology Michael Buchler - Music Pamela Carroll - Middle & Secondary Ed. Peter Dalton - Philosophy Kimberly Harris - Hospitality Frank Johnson - Psychology David Kangas - Religion Martin Kavka - Religion Jeffrey Keesecker - Music Daniel Klooster - Geography Frank Kowalsky - Music Vickie Lake - El. & Early Childhood Ed. Cathy Levenson - Nutr., Food & Exer. Sci. Steven Mills - Family & Child Sciences Dennis Moore - English Linda M. Rogers - Mathematics Michael Rychlik - Middle & Secondary Ed. Zeina Schlenoff - Modern Languages Matthew Shaftel - Music James Simpson - Industrial Engineering Michelle Stebleton - Music Kimberly VanWeelden - Music Paul Marty - Information Robert Reeves - Biological Sciences

#### <u>1997-98</u>

Doris Abood - Nutr., Food & Movement Sci. Jon S. Bailey - Psychology Michael B. Bakan - Music Marilyn Barger - Civil Engineering Tessa Bartholomeusz - Religion Thomas Blomberg - Criminology Simon C. Capstick - Physics Roy E. Delp - Music Kenneth A. Dodaro - Mathematics Piotr G. Fajer - Biological Science Lorie A. Fridell - Criminology Thomas J. Harrison - Electrical Engineering Janet E. Kodras - Geography Victoria MacDonald - Education Foundations & Policy Studies Ian W. McKeague - Statistics Sally E. McRorie - Art Education Jerome Osteryoung - Finance Daniel J. Pullen - Classics Robert H. Reeves - Biological Science Jane L. Reimers - Accounting V. Sambamurthy - Information & Mgmt. Sci. W. Jeffrey Tatum - Classics

#### 2001-02

H. Glenn Boggs - Risk Mgmt/Insurance Robert N. Braswell - Industrial Engineering Carolyn Bridger - Music Joyce Carbonell - Women's Studies/Psych. Scottye Cash - Social Work Thomas Cornille - Family & Child Sciences Jodee Dorsey - Nutrition, Food & Exer. Sci. Donna Fletcher - Rec. & Leisure Services Sam Huckaba - Mathematics David F. Johnson - English James P. Jones - History Aaron Feng Lan - Modern Languages Barry Faulk - English Mark Messersmith - Art James Orcutt - Sociology Kislaya Prasad - Economics Pamela Ryan - Music James L. Wyatt - Modern Languages

#### 2005-06

Leslie Aspinwall - Middle & Secondary Ed. Jose Blanco - Textiles & Consumer Sci. Michael Brady - Marketing William Christiansen - Finance Lance deHaven-Smith - Public Admin. Lise Diez-Arguelles - Management Kathleen Erndl - Religion Deborah Floyd - Childhood Ed., Reading & Disability Services Kenneth Goldsby - Chemistry Deborah Hasson - Middle & Secondary Ed. Sally Karioth - Nursing Jon Maner - Psychology Alfred Mele - Philosophy Anthony Morgan - Dance Ricardo Navarro - Interior Design John Parks - Music David Quadagno - Biological Sciences Arthur Raney - Communication S. Slaveva-Griffin - Classics Nora Underwood - Biological Sciences Lisa Wakamiya - Modern Languages James Whyte - Nursing Thomas Wright - Music

#### 2006-07

Doris Abood - Nutrition, Food & Exer. Sci. Igor Alabugin - Chemistry & Biochem. Jon Bailey - Psychology Billy Barbour - Panama City Campus Frederick Davis - History James Doran - Finance Henry Fuelberg - Meteorology Michele Garber - Nutr., Food & Exer. Sci. Elizabeth Goldsmith - Textiles/Cons. Sci. Bruce Grindal - Anthropology Evan Jones - Music Edward Klatt - Medicine Lenore McWey - Family & Child Sciences Donna Nudd - Communication Jorge Piekarewicz - Physics Susan Porterfield - Nursing Mark Riley - Physics Pamela Robbins - History Deana Rohlinger - Sociology Lisa Scott - Communication Disorders Jon Stallins - Geography Julie Stierwalt - Communication Disorders Thomas Welsh - Dance Susan Wood - Middle & Secondary Ed. Mark Zeigler - Communication 2010-11 Jon Ahlquist - Earth, Ocean & Atmos. Sci.

Margaret Ashmore - Social Work Deborah Bish - Music Elizabeth Chamblee Burch - Law Robin Craig - Law Ming Cui - Family & Child Sciences Kristie Fleckenstein - English Lora Holcombe - Economics David F. Johnson - English Mark Kearley - Chemistry & Biochemistry Steven Kelly - Music Toni Kirkwood-Tucker - Teacher Ed. Murray Krantz - Family & Child Sciences Mark Licht - Psychology Daniel Maier-Katkin - Criminology Rick McCullough - Dance Brian G. Miller - Chemistry & Biochemistry Jill Pable - Interior Design Zeina Schlenoff - Modern Languages Michael Shatruk - Chemistry & Biochem. Helge Swanson - Teacher Education Stephen Tripodi - Social Work James Tull - Earth, Ocean & Atmos. Sci. Shelbie Witte - Teacher Education

#### 2014-15

Shawn Bayern - Law Billy Close - Criminology & Crim. Justice Jonathan Dennis - Biological Science Emily DuVal - Biological Science Leigh Edwards - English Xujun Feng - Modern Languages Kenan Fishburne - Interior Design Henry Fuelberg - Earth, Ocean & Atmos. Sci Munir Humayun - EOAS Jonathan Grant - History Lydia Hanks - Hospitality Administration Robinson Herrera - History Orenda Johnson - Psychology Aline Kalbian - Religion Raphael Kampmann - Civil Engineering Kaitlin Lansford - Comm. Sci. & Disorders Wayne Logan - Law Thomas Miller - Biological Science Irene Padavic - Sociology Jeff Paterson - Accounting Steven Ramsier - Statistics Deana Rohlinger - Sociology Nat Stern - Law Miles Taylor - Sociology Kathryn Tilman - Sociology Kaifeng Yang - Public Admin. & Policy

### University Teaching Awards (continued)

#### <u>2007-08</u>

Paolo Aluffi - Mathematics Cheryl Beeler - SM, RM & Physical Ed. Radha Bose - Statistics Joseph Calhoun - Economics Billy Close - Criminology & Criminal Justice Jerome Cronin - Marketing Nanna Cuchens - Nursing Norma "Jeanne" Dexter - Mgmt, Pan. City Andrew Epstein - English Donna Fletcher - SM, RM & Physical Ed. Larry Gerber - Music Steven Gey - Law Frank Gunderson - Music Sandra Halvorson - Commun., Pan. City Monica Hurdal - Mathematics Alexander Jimenez - Music Darrin McMahon - History Jeff Patterson - Accounting Carolyn Piazza - Childhood Ed., Reading & Disability Services Steven Ramsier - Statistics Nat Stern - Law Denise Tucker - Nursing William Woodyard - RM, RE & Bus. Law

#### <u>2011-12</u>

Alexander Aviña - History Jason Barabas - Political Science R. Blackwell-Flanagan - Ed Leadership Reb Braddock - Motion Picture Arts Joab Corey - Economics Barbara Cottrell - College of Nursing John Dorsey - Chemistry & Biochemistry Patrick Dunnigan - College of Music Gregory Erickson - Biological Science Kevin Fenton - College of Music Timothy Glenn - School of Dance Kristine Harper - History Gerrie Houlihan - School of Dance Neil Jumonville - History David Kirby - English Okenwa Okoli - Industrial Engineering Timothy Parrish - English Pamela Robbins - History Robert Romanchuk - Modern Languages Lisa Scott - Comm. Science & Disorders Holly Sudano - Accounting Lisa Waxman - Interior Design Lisa Weinberg - Sociology Eric Wiedegreen - Interior Design

#### 2015-16

Bruce Billings - Accounting Nicholas Bonesteel - Physics Joseph Calhoun - Economics Anne Coldiron - English George "Bob" Garner - ESIS Ilana Goldman - School of Dance Susan Hellstrom - Arts and Sciences James Justus - Philosophy Laura Keller - Biological Science Christine Koontz - School of Information Nathaniel Line - Hospitality Admin. Mallory Lucier-Greer - Family & Child Sci. Martin Mende - Marketing John Myers - School of Teacher Education M. Nair-Collins - Behavioral Sci. & Social Med. Takemichi Okui - Physics Jennifer Proffitt - School of Communication Marlo Ransdell - Interior Arch. & Design John Reynolds - Sociology Timothy Stover - Classics Brian Stults - Criminology and Crim. Justice John Taylor - Industrial Engineering Geoffrey Thomas - Anthropology Mary Ziegler - College of Law

#### 2008-09 Natalya Baldyga - Theatre Allen Bathke - Accounting

Randy Blass - Management Terence Coonan - Center-Human Rights Angela Davis - Teacher Education Jonathan Grant - History James Jones - History Kelley Kline - Psychology, PC Campus Amy Koehlinger - Religion Marie Krafft - Chemistry & Biochemistry Victoria Meyer - MP, TV & Recording Arts Tom Miller - Biological Sciences Lynn Panton - Nutrition, Food & Exer. Sci. Mark Pietralunga - Modern Languages John Reynolds - Sociology Cristina Rios - Teacher Ed., PC Campus David Rowell - Theatre Eugene Ryerson - Medicine Shridhar Sathe - Nutr., Food & Exer. Sci. Annette Schwabe - Sociology Patricia Spears - Biological Science Kathryn Tillman - Sociology Molly Wasko - Mgmt. Information Systems Kaifeng Yang - Public Administration

#### 2012-13

Jennifer Atkins - School of Dance Michael Buchler - College of Music Eric Coleman - Political Science Nancy de Grummond - Classics James Dever - Management Roberto Fernandez - Modern Languages Laurel Fulkerson - Classics Adam Gaiser - Religion Michele Garber – Nutr., Food & Exer. Sci. Young-Suk Kim - Teacher Education Eric Klassen - Mathematics Feng Lan - Modern Languages David Landau - College of Law Alfred Mele - Philosophy Dennis Moore - English Richard Morris - Comm. Sci. & Disorders William Parker - Earth, Ocean & Atmos. Sci. Amy Polick - Psychology, PC Campus Nancy Rogers - College of Music Jonathan Sheppard - History Katie Showman - Economics Phyllis Underwood - Teacher Education Jeanne Wanzek - Teacher Education Thomas Welsh - School of Dance James Wooland - Mathematics

#### 2016-17

Whitney Bendeck - International Affairs Anthony Ciarlariello - Motion Picture Arts Ronald Doel - History Gregory Erickson - Biological Science Debra Fadool - Biological Science Alisha Gaines - English Melissa Hanson - Law Lucas Hopkins - Marketing Mark Kearly - Chemistry & Biochemistry David Kirby - English Leonard LaPointe - Comm. Sci. & Disorders David Markell - Law Jason Maurer - Motion Picture Arts Rick McCullough - Dance Lenore McWey - Family & Child Sciences Katherine Mooney - History Stephen Paris - Mathematics Spencer Pierce - Accounting Ebrahim Randeree - Information Linda Schrader - Educational Leadership Mark Spottswood - Law Kunihiko Taira - Mechanical Engineering Melina Vastola - Computer Science Kathleen Yancey - English

#### 2009-10

Michael Bakan - Music Bruce Billings - Accounting G. Curtis Bridgeman - Law Joyce Carbonell - Psychology Amy Chan Hilton - Civil Engineering Katharine Davis - Teacher Education, PC Gregory Dudley - Chemistry & Biochem. Leigh Edwards - English Susan Fiorito - Textiles & Consumer Sci. Kathy Froelich - Teacher Education George Huston - Accounting Carrie Lane - Psychology Timothy Logan - Chemistry & Biochem. Janice McCabe - Sociology David McNaughton - Philosophy Vincent Mikkelsen - History Steve Paris - Mathematics Ebrahim Randeree - Library & Info. Stds. Allen Romano - Classics Chris Schatschneider - Psychology Timothy Stover - Classics Robert Wagoner - Dance Kathleen Yancey - English

#### 2013-14

Joseph Neil Abell - Social Work Allen Blay - Accounting Judy Bowers - College of Music William Christiansen - Finance Angela Davis - Teacher Education William Dewar - Earth, Ocean & Atmos. Sci Andrew Epstein - English Read Gainsford - College of Music Ishkhan Grigorian - Mathematics Monica Hurdal - Mathematics Lynn Jones - Art History Kelley Kline - Psychology (Panama City) Sandra Lewis - Teacher Education Andrei Malaev - Theatre Donna Nudd - Communication Michael Ormsbee - Nutr, Food & Exer Sci. Jorge Piekarewicz - Physics Mark Pietralunga - Modern Languages Arthur Raney - Communication Patricia Spears Terebelski - Biology Julie Stierwalt - Comm. Science & Disorders Jennifer Wells - English

#### 2017-18

Samer Al-Saber - School of Theatre Paolo Annino - College of Law Randy Blass - Management Christy Chatmon - College of Comm. & Info. Russell Clayton - School of Communication Vanessa Dennen - Ed. Psych. & Learning Sys. Bridget DePrince - Chemistry & Biochemistry John Dorsey - Chemistry & Biochemistry Nina Efimov - Modern Languages Mary Frances Hanline - Teacher Education Kenneth Hanson - Chemistry & Biochemistry Alexander Jiménez - College of Music Dale Jordan - Theatre Justin Kennemur - Chemistry & Biochemistry Maxine Montgomery - English Antje Muntendam - Modern Languages Jeremiah Murphy - Physics Justin Sevier - College of Law Holly Sudano - Accounting Phyllis Underwood - Teacher Education Lisa Waxman - Interior Design Gwen Welliver - School of Dance

#### University Teaching Awards (continued)

#### 2018-19

Austin Mast - Biological Science Paul Trombley - Biological Science Nora Underwood - Biological Science Brian G. Miller - Chemistry & Biochemistry Michael Roper - Chemistry & Biochemistry Michael Neal - English Elizabeth Coggeshall - Modern Languages Birgit Maier-Katkin - Modern Languages Adam Gaiser - Religion Landon Mauler - Accounting Darren Brooks - Management Paul Marty - Information Daniel Mears - Criminology Angela Davis - Teacher Education Maria Mendoza - Teacher Education Adam Jolles - Art History Steven Webber - Art History Kristen Greene - Family & Child Sciences Michele Garber - Nutr., Food & Exer. Sci. Benjamin Smith - Phy. Assist. Prac. Robert Tomko - Phy. Assist. Prac. Ronald Honn - Motion Picture Arts Marcía Porter - Music Bruce Manciagli - Social Sciences Miranda Waggoner - Sociology Lisa Schelbe - Social Work

2019-20

Cameron Beatty - Ed. Leadership & Policy Anel Brandl - Modern Languages Sindy Chapa - Communication Jessica H. Clark - Classics Jennifer Grill - Intensive English Studies Debra Hale - Theatre Leah Hollingsworth - Mathematics Yuko Hori - Physics Shalay Jackson - Social Work Nari Jeter - Family & Child Sciences Orenda Johnson - Psychology Ayesha Khurshid - Ed. Leadership & Policy Penelope Kirby - Mathematics Tanu Kohli Bagwe - Ctr. For Global Eng. David Landau - Law Kaitlin Lansford - Comm. Sci. & Disorders Marcia Mardis - Comm. Sci. & Disorders Steve Marks - Biological Science Chad Marzen - Risk Mgmt/Insurance Keithen Mathis - Social Work Catherine McClive - History Jason Pappas - Sport Management Jorge Piekarewicz - Physics Laura Reina - Physics Angela Sehgal - Nutr., Food & Exercise Sci. Andrew Syder - Motion Picture Arts Shannon Trem Thomas - Music Jillian Turanovic - Crim. & Crim. Justice Diana Williams - Psychology Heidi Williams - Music Allison Wing - Earth, Ocean & Atmos. Sci.

2020-21

Marisa Agama - Inter. Medical Sciences Ken Armstrong - Bus. Anal., Info. Sys. & Supply. Erdem Bangi - Biological Science John Bastin - Physician Assistant Practice Laura Bell - Teacher Education Justin Benavidez - Music Scott Burgess - Biological Science Sonia Cabell - Teacher Education Marie Charrel Dennis - Biological Science Jonathan Dennis - Biological Science Adam Dewan – Psychology Benjamin Dodds – History Kristin Dowell - Art History Emily DuVal - Biological Science Katie Flanagan - Sport Management Daniel Georgiadis - Industrial Engineering Kristen Guynes - Comm. Sci. & Disorders Amy Huber - Interior Design Lynn Jones - Art History Brittany Kraft - Biological Science Carla Laroche – Law Michelle Laurents - Communication Radha Modi - Social Sciences Lisa Munson - Sociology Kathleen Prantil - Modern Languages Maximillian Scholz - History Jenna Scott - Family and Child Sci. Michelle Stebleton - Music Cynthia Wilson - Family and Child Sci. Mark Winegardner – English

#### 2021-22

Charla Perdue - Applied Studies Karen Works - Applied Studies Geoffrey Thomas - Anthropology Geoffrey Strouse - Chem. & Biochemistry Svetoslava Slaveva-Griffin - Classics Jeffrey Chagnon - Earth, Oc. & Atmo. Sci. Iaclyn Fiscus-Cannaday - English Kristina Bowers - Mathematics Yaineli Valdés - Mathematics Therese Kemper - Psychology Alexandria Meyer - Psychology Elizabeth Cecil - Religion Laura McTighe - Religion Keith Ferguson - Marketing Chuck Viosca - Marketing Malia Bruker - Communication Brendan Lantz - Crim. & Crim. Justice Lara Perez-Felkner - Ed. Leader. & Policy Phil Hiver - Teacher Education Jim Dawkins - Interior Design Yelena McLane - Interior Design Stephanie Sickler - Interior Design Lisa Griffiths - Nutrit. & Int. Physiology Erin Rvan - Law Darby Scott - Law Gregory Springer - Music Joseph Calhoun - Economics Michael Hammock - Economics Onsurang Norrbin - Economics Dawn Carr - Sociology Patricia Homan - Sociology Teresa Roach - Sociology Tisha Holmes - Urban & Regional Plan. Lisa B. Johnson - Social Work

#### 2022-23

Jamila Holcomb - Human Development and Family Science Marin Wenger - Criminology & Criminal Justice Ed Hansen - Psychology Ronald E. Doel - History Tyler Towne - Psychology (Panama City) Wendy Ritz - Business (Panama City) Brenda Garner - Entrepreneurship Doug Norton - Economics Kari Adams - Music Nathan Line - Hospitality Christopher Holmes - Earth, Ocean, and Atmos. Science Carrie Lee - Economics Michael Furman - Classics James Frederich - Chemistry and Biochemistry Mark Zeigler - Communication Jennifer Proffitt - Communication Jonathan Epstein - Fine Arts Eric Ludwig - Education Nancy Gerber - Art Education Nancy Rogers - Music Jeffrey Springer - Music Jenny Root - Education Jessi Halligan - Anthropology Jessica Ridgway Clayton - Entrepreneurship Hank Bass - Biological Science Lyndsay Jenkins - Education Charles Fleischer - Medicine Tarez Graban - English Christine Andrews-Larson - Education Rasheda Haughbrook - Psychology Zach Weston - of Hospitality Michael Bishop - Philosophy Matthew Pietryka - Social Sciences and Public Policy

## **Distinguished Research Professor Awards**

#### <u>1991</u>

William Harper James O'Brien Christopher Tam

#### <u>1994</u> Kirby W. Kemper

Charles B. Nam Ralph V. Turner

#### <u>1997</u>

Richard Pfeffer Joseph Torgesen Steven Van Sciver

<u>2000</u> Stanley Gontarski Robert Holton

<u>2003</u>

Nar S. Dalal Doron Nof Walter Tschinkel

#### <u>2006</u>

Jeffrey Chanton John Kelsay Stephan von Molnar Richard Wagner

### <u>2009</u>

Suzanne Johnson Harrison Prosper R. Jay Turner

#### <u>2012</u>

Bernd Berg Zuoxin Wang Eric Chassignet Gary Taylor

#### 2015 David Gilbert

Alan Spector

#### <u>2018</u>

Pamela Keel Hedi Mattoussi

<u>2021</u>

Neil Charnes Daniel Mears Peng Xiong Studio Art Meteorology/Oceanography Mathematics

Physics Sociology History

Meteorology Psychology Mechanical Engineering

English Chemistry

Chemistry & Biochemistry Oceanography Biological Sciences

Oceanography Religion Physics Psychology

Medical Hum./Social Sci. Physics Sociology

Physics Psychology Earth, Ocean & Atmos. Sci. English

Biological Science Psychology

Psychology Chemistry and Biochemistry

#### Psychology Criminology Physics

<u>1992</u> Daniel B. Eisenberg David E. Loper Glenn R. Parker

<u>1995</u> John L. Bryant Marc E. Freeman Joseph F. Owens, III

<u>1998</u> Sharon Nicholson Vasken Hagopian John Myles

<u>2001</u> Timothy Cross Allan Clarke Dale Olsen

#### <u>2004</u> Karen Berkley Pamela Perrewé Jayne Standley

2007 Thomas Joiner Mark A. Riley Shridhar K. Sathe Mark Winegardner

2010 William Burnett Bruce Locke Per Arne Rikvold Amy Wetherby

<u>2013</u> Rufina Alama Brad Schmidt David Whalley

#### <u>2016</u> Betsy Jane Becker Jorge Piekarewicz

<u>2019</u> Richard Bertram Kun Yang Elizabeth Slate

Bruce Thyer

#### 2022

James Kimbrell Washington Mio Kimberly Hughes Markus Huettel Modern Languages Mathematics Policy Sciences

Mathematics Biological Science Physics

Meteorology Physics Sociology

Chemistry Oceanography Music

Psychology Business Music

Psychology Physics Nutr., Food & Exercise Sci. English

Oceanography Chemical Engineering Physics Clinical Sciences

Chemical Engineering Psychology Computer Science

Education Psychology Physics Social Work

Mathematics Physics Statistics

English Mathematics Biological Science Earth, Ocean, & Atmos. Sci. <u>1993</u> Bruce L. Benson Pasquale P. Graziadei De Witt L. Sumners

<u>1996</u> Myles Hollander Frances James Melvin Stern

<u>1999</u> David Balkwell Barry Hirsch Alan Marshall

<u>2002</u> John Fenstermaker Samuel Tabor Kenneth Taylor

<u>2005</u> James Brooks Namas Chandra Ken Roux

<u>2008</u> Nancy de Grummond Efstratios Manousakis Joseph Schlenoff

2011 Christopher Lonigan Hsu-Pin "Ben" Wang Kathleen B. Yancey Huan-Xiang Zhou

<u>2014</u> Dean Falk Darrin McMahon Anuj Srivastava

<u>2017</u> John Corrigan Laura Reina

<u>2020</u> Christopher Patrick Debra Fadool Economics Biological Science Mathematics

Statistics Biological Science Oceanography

Biological Science Economics Chemistry

English Physics Biological Sciences

Physics Mechanical Engineering Biological Sciences

Classics Physics Chemistry & Biochemistry

Psychology Industrial Engineering English Physics

Anthropology History Statistics

Religion Physics

Psychology Biological Science For Developing Scholar Award recipients in 1977-78 to 1982-83, please reference the 2021-22 and earlier versions of the university fact book.

#### <u>1983-84</u>

Meinrat O. Andreae Russell J. Dalton Larry W. Isaac Gerald P. Schatten Harold E. Van Wart

#### <u>1986-87</u>

Pamela K. Coats Dennis W. Duke Melissa A. Hardy Christopher Lingle Charles M. Tolbert

1989-90

Anthony J. Arnold Pamela P. Peterson Janet E. Kodras Michael Meredith

#### <u>1992-93</u>

Paul D. Cottle John E. Kelsay Pamela E. Perrewe Bruce Stiftel W. Jeffrey Tatum

#### <u>1995-96</u>

Elbio Dagotto Stuart E. Dryer Bruce R. Locke Joseph B. Schlenoff Linda Vinton

#### <u>1998-99</u>

Paolo Aluffii Richard Lee Hyson David Johnson Jeffrey Mondak Peter Wainwright

2001-02 Susan Blessing Michael Bakan James Sickinger Michael Mascagni Iean Graham-Iones Donald Odita

#### 2004-05

Jerold Pope Jorge Piekarewicz John Bertot Amy Sang David Houle

#### 2007-08

Gregory M. Erickson Biological Science Debra Fadool Hong Li Peng Xiong Kun Yang

Oceanography Political Science Sociology Biological Science Chemistry

Finance Physics Sociology Biological Science Sociology

Geology Finance Geography Biological Science

Physics Religion Management Urban & Regional Planning Classics

### Physics **Biological Science**

Chemical Engineering Chemistry Social Work

Mathematics Psychology English Political Science **Biological Science** 

#### Physics Music Classics Computer Science Modern Languages Art

Music Physics Information Studies Chemistry & Biochemistry **Biological Science** 

**Biological Science** 

Physics

Physics

Chemistry & Biochemistry

#### 2008-09

Frederick Davis Robin Goodman Mark Horner Jon Maner Jill Pable Louis St. Laurent Finance Oceanography Management Physics **Biological Science** 

<u>1984-85</u>

Ronald C. Braswell

Allan J. Clarke

Mark J. Martinko

Samuel L. Tabor

Joseph Travis

<u>1987-88</u> David Balkwill

Marta Harley

Lawrence Dennis

Sharon Nicholson

Timothy A. Cross Sharon J. Derry

Phillip D. Morgan

Bruce T. Boehrer

N. Chandrasekaran

Angelo M. Collins

Timothy Moerland

Michael Overton

Harrison Prosper

Justin Schwartz

Kathleen Erndl

Thomas Joiner

Evan Ringquist

Darryl Dickson-Carr

Carol Anne Clayson

Thomas Houpt

Anui Srivastava

Daniel Vitkus

Joel Kostka

David J. Ketchen

Elna Green

Rolf Zwaan

Will Moore

2005-06

Paul Trombley

2002-03 Nicholas Bonesteel

Neil S. Lundberg

Lori J. Walters

Amy Wetherby

Efstratios Manousakis

Isaac Eberstein

<u>1990-91</u>

<u>1993-94</u>

<u>1996-97</u>

<u>1999-00</u>

Pedro Arce

**Biological Science** Physics English Meteorology Center for the Study of Population

Chemistry Psychology Physics History Communication Disorders

English Mechanical Engineering Curriculum & Instruction Geology Modern Languages

Chemical Engineering **Biological Science** Human Science Physics Mechanical Engineering

Religion History Psychology Political Science Psychology

Physics English Management Political Science **Biological Science** 

Meteorology **Biological Science** Oceanography Statistics English

History English Geography Psychology Interior Design Oceanography

<u>1985-86</u>

Gregory G. Dess W. Ross Ellington Kathleen A. Kemp S. Douglass Seaton Timothy C. Verdon

1988-89 George W. Bates Glen H. Doran Marcy Driscoll David R. Peterson Bernd A. Berg

1991-92 William Dewar Marie E. Kraft David Levinthal Jean Mitchell Charles Ouimet

<u>1994-95</u> Howard A. Baer Wendy Bishop Jeffrey Chanton Jerzy Cioslowski Sam Huckaba Robert T. Walker

1997-98 Emmanuel Collins, Jr. Piotr G. Fajer K. Michele Kacmar Adriana Moreo Christopher J. Patrick

2000-01 Michael Chapman Cathy Levenson Don Levitan Christopher Lonigan Nathan Stoltzfus

2003-04 Farrukh Alvi Vladimir Dobrosavljevic Zuoxin Wang

2006-07

Richard Bertram Darrin McMahon Laura Reina Oliver Steinbock Gary Tyson

2009-10

Stephanie Al Otaiba Julianna Baggott Carol Connor Min Deng Gregory Dudley Ingo Wiedenhoever

Management Biological Science Political Science Music Art History

**Biological Science** Anthropology Educational Research Finance Physics & Supercomputer

Oceanography Chemistry Physics Economics Psychology

Physics English Oceanography Chemistry Mathematics Geography

Mechanical Engineering **Biological Science** Management Physics Psychology

Chemistry Nut., Food & Exer. Sci. **Biological Science** Psychology History

Mechanical Engineering

Physics Psychology

> Mathematics History Physics Chemistry & Biochemistry Computer Science

Teacher Education English Psychology **Biological Science** Chemistry & Biochemistry Physics

#### Developing Scholar Awards (continued)

#### 2010-11

Matthew J. Goff Mohamed Kabbaj Michael P. Kaschak Piyush Kumar Kathryn H. Tillman

#### 2013-14

Joseph Hellweg Brian Miller Michael Shatruk Young-Suk Kim Ming Ye

#### 2016-17

Jonathan Dennis Fengfeng Ke Alan Lemmon Emily Lemmon Takemichi Okui

#### 2019-20

Dawn Carr Kenneth Hanson lie Yang Yan-Yan Hu

#### 2022-23

Justin Kennemur Derek Nee James Palmer Alina Dana Weber

Religion **Biomedical Sciences** Psychology Computer Science Sociology

#### Religion Chemistry & Biochemistry Chemistry & Biochemistry Teacher Education Scientific Computing

**Biological Science** Ed. Psych. & Learning Sys. Scientific Computing **Biological Science** Physics

Sociology Chemistry & Biochemistry Computer Science Chemistry & Biochemistry

# Chemistry & Biochemistry

History

History

History

Statistics

Meteorology

Music

Psychology History Modern Languages & Ling.

#### 2004-05

Jonathan Grant Donald Horward James P. Jones Clifford Madsen James O'Brien

#### 2007-08

Henry Fuelberg Don Levitan Maricarmen Martinez Pamela Perrewe Anuj Srivastava

#### <u>2010-11</u>

Joseph Beckham Nina Efimov Richard Feiock Amy Sang Phillip Steinberg

#### <u>2013-14</u>

Kevin Beaver Ming Cui Arthur Raney Alysia Roehrig Kathleen Yancey

Meteorology Biological Science Humanities Management

#### Ed. Leadership/Policy St. Modern Languages Public Administration Chemistry & Biochemistry Geography

Criminology Family & Child Sciences Communication Educational Psychology English

#### 2011-12

Alexander Volya Carlos Bolanos Hengli Tang Chad Van Iddekinge

#### 2014-15

Jeanne Wanzek Ken Knappenberger Michael Roper Marcia Mardis Yiyuan She

### 2017-18

Sara Hart Kunihiko Taira

#### 2020-21

Sarah Eyerly Colleen Ganley Yan Li

Physics Psychology Kathleen McCullough Risk Mgmt/Ins, Real Estate & Legal Stds. **Biological Science** 

School of Information Statistics

M. Elizabeth Stroupe Robert Spencer

Xin Zhang

Management Svetla Slaveva-Griffin Classics Center for Reading Rsrch. Chemistry & Biochemistry Chemistry & Biochemistry

> Psychology Mechanical Engineering **Biological Science** Earth, Ocean & Atmos. Sci.

Music

Psychology Chem. & Bio. Engineering Statistics

#### 2012-13

Meegan Hanson Susan Latturner William Oates Wei Yang

#### 2015-16

Walter Boot Eric Coleman James Justus Scott Stagg Changchun Zeng

### 2018-19

Andrea U. de Giorgi Kevin Huffenberger Zhi Wang John Schwenkler Eugene DePrince

#### 2021-22

Mariana Fuentes Daniel Hallinan Jeremy Owens Lingjiong Zhu

English Chemistry & Biochemistry Mechanical Engineering Chemistry & Biochemistry

Psychology Political Science Philosophy Chemistry & Biochemistry Industrial Engineering

Classics Physics Computer Science Philosophy

Sonia Cabell

Chemistry & Biochemistry Teacher Education EOAS

Chem. & Bio. Engineering EOAS Mathematics

### Graduate Faculty Mentor Award

# 2005-06

Mark Winegardner Lisa Waxman Gerald Ferris David Whalley

### 2008-09

Nancy de Grummond Classics William Hillison Frank Kowalsky Richard Liang Daniel McGee

### 2011-12

Reb Braddock Michael Brady Stanley Gontarski Richard Hyson Valerie Scoon

### 2014-15

Anne Barrett John Geringer Michael Shatruk Valerie Shute Anuj Srivastava

Psychology English Interior Design Management Computer Science

Accounting Music Industrial Engineering Statistics

Motion Picture Arts Marketing English Psychology Motion Picture Arts

Sociology Music Education Chemistry & Biochemistry Ed. Psych. & Learning Sys. Statistics

#### 2006-07

Thomas C.S. Keller, III Tiruvalam Krishnamurti Alan R. Lang Irene Padavic Jayne Standley

#### 2009-10

Stephanie Al Otaiba Carol Anne Clayson Yun-Hwa Hsieh Norman Schmidt

#### <u>2012-13</u>

Vanessa Dennen Debra Fadool Robert Hart Geoffrey Strouse Zuoxin Wang

#### <u>2015-16</u>

Nicholas Cogan David Gilbert Michael Leeser Lenore McWev Daniel Mears

**Biological Science** Meteorology Psychology Sociology Music

Teacher Education Meteorology Nut., Food & Exer. Sci. Psychology

Ed. Psychology & LS **Biological Science** Earth, Ocean, Atmos. Chemistry & Biochem. Psychology

Mathematics **Biological Science** Modern Languages Family & Child Sciences Criminology

Thomas Joiner

#### Graduate Faculty Mentor Award (Continued)

Chemistry

Psychology

Psychology

Art History

Criminology

English

Modern Languages

Nut, Food & Exer. Sci.

Nut., Food and Exer. Sci.

Chemistry & Biochemistry

#### 2016-17

Richard Bertram Eric Chicken Kathy Guthrie Jill Pable Jorge Piekarewicz

#### 2019-20

Laura Arpan Betsy Becker Dean Grubbs Christopher Patrick Heidi Williams

2012-13

2015-16

Igor Alabugin

Stephen McDowell

Ashby Plant

Hank Bass Pamela Keel Lara Reglero Mathematics Statistics Leadership & Social Change Interior Design Physics

Communication Ed. Psych. & Learning Sys. FSU Coastal & Marine Lab Psychology Music

#### 2022-23

Adrian Barbu Lingjiong Zhu Statistics **Biological Science** Psychology Modern Languages Mathematics

### Chemistry & Biochemistry Psychology

Communication & Info.

2018-19 Paul Conway

2021-22 Michael Franklin Honors Program

Psychology

#### 1994-95 Marie Osmond

<u>1997-98</u>

<u>2000-01</u>

Sociology

Religion

English

Chem. & Biochemistry

Mark G. Cooper

2003-04 Kenneth Goldsby

Tessa Bartholomeusz

2006-07 Joseph Hellweg Lisa Scott

<u>2009-10</u> David Kirby Irene Padavic

2012-13 Wu-Min Deng Jon Maner

2015-16 Sara Hart

2018-19 Not Awarded

2021-22 Debra Fadool **Biological Science** Psychology

Anthropology

English

Sociology

### Psychology

**Biological Science** 

Pamela Keel 2016-17 Karl Anders Ericsson Lorilee Medders

2019-20 Ned Stuckey-French

2022-23 Emily Lemmon

Psychology

Psychology

Risk Mgmt/Ins, Real Estate

English

**Biological Science** 

2018-19

Giray Okten Elizabeth Plant Lara Perez-Felkner Carl Kitchens James Elsner

#### 2021-22

Jonathan Dennis Elizabeth Slate Hedi Mattoussi Nora Underwood Mathematics Psychology Ed. Leadership/Policy St. Economics Geography

**Biological Science** Statistics Chemistry & Biochemistry **Biological Science** 

#### Undergraduate Research Mentor Award

<u>2013-14</u> Elizabeth Stroupe

2016-17

2019-20

2022-23

Patricia Born

1995-96

<u>1998-99</u>

2001-02

2004-05

2007-08

Anthony Arnold

Colleen Kelley

Mark Zeigler

William Belford

Suzanne M. Sinke

Laura Weingarden

Elizabeth Coggeshall

2017-18

Geoffrey Strouse

Mark Winegardner

Michael Ormsbee

Thomas Joiner

Qinchun Rao

Stephanie Leitch

Michael Shatruk

Jillian Turanovic

Jesse Cougle

2020-21

Gretchen Sunderman

**Biological Science** 

Art History

Business Honors Thesis Mentor Award

Geology

Psychology

Modern Languages

<u>2014-15</u> Charles Upchurch

History

2017-18 Meredith McQuerry

Retail, Merch, and Prod. Dev.

2020-21 Robert Tomko

**Biomedical Sciences** 

1996-97 David B. Levenson

<u>1999-00</u>

Doron Nof

Religion

Oceanography

Philosophy

2002-03 Edward Nahmias

2005-06 Steven McClung

2008-09 Philip Steinberg Carla Wood Jackson

2011-12 Walter Boot Ingo Wiedenhöver

2014-15 Richard Hyson Brian Chadwick

2017-18 Nick Cogan Megan MacPherson

2020-21 Douglas Ahler

## Communication

Geography Commun. Disorders

Psychology Physics

Psychology Biological Science

Mathematics Comm. Sci. & Disorders

Political Science

Florida State University - Office of Institutional Research - ir.fsu.edu

**Biological Sciences** Nutrition, Food & Exer. Sci.

> Psychology Criminology & Crim. Justice

**Biological Science** 

& Legal Stds

Susanne Cappendijk Communication Disorders Cathy Levenson

<u>2010-11</u>

Jesse Cougle Daniel Maier-Katkin

2013-14 Jonathan Dennis

Communication

English History

## **University Advising Awards**

#### <u>1989-90</u>

Bettye Case James Cobbe Gary Fournier Henry Fuelberg Phillip Leamon Lloyd Price George Weaver

#### 1992-93

Linda Forsythe Diane Morris Judy Waters

<u>1995-96</u> Michelle Bushong Sandra Lewis Marina Sarg-Mendez

1998-99 Carol Bullock Jane Clendinning

2001-02 Bonnie Greenwood Brett Kemker M Kim Maddox Thomas McCaleb Judy Nunez

2004-05

T. Berne-Anderson Carol Bullock Scott Thorp

#### 2007-08

D. Craig Filar Henry Fuelberg Susan Glaser Robbin Hand Janice Lindsley Betty Stanton

2010-11 Tanya Hayes Perry Jessica Rollins

2013-14 Cathy Badger Esther Diaguila Kacy King

Korey Lowry

2016-17 Shellie Camp Jessica Ridgway Clayton

#### 2020-21

Ashley Blakely Business Bonnie Garcia-Gloeckner Biological Science Shanika Mungin Athletics Rachel Ward Music

Mathematics Economics Economics Meteorology Curriculum & Instruction Communication Disorders Psychology

1990-91

Christy Baker

Ann Durham

Lorie Fridell

Geraldine Frost

Stephen Leach

Deborah Perry

Paul Piccard

Jon Ahlquist

Donna Bostwick

George Buzyna

Dante Laudadio

Kathleen Smith

Lisa Velez Davis

Robert Braswell

Virginia Walker

David Butler

Jon Bailey

1996-97

1999-00

2002-03

2005-06

<u>2008-09</u>

2011-12

2014-15

Eric Crosier

Brandy Haddock

Samantha Spiers

Sean Hawkeswood

Jeff Badger

Robert Lovins

Alice Earp

Susan Garis

Deborah Perry

Elizabeth Foster

Pamela Graham

Nancy Benavides

Ann DelRossi

Kimberly Hicks

Deborah Perry

Kimberly Amos-Tata

<u>1993-94</u>

Ruth Williams

Undergraduate Studies Psychology Criminology

Computer Science Special Education Psychology

Economics Music

Human Sciences Communication Disorders Social Work Economics Theatre

Medicine Economics Information

**Biological Science** Meteorology College of Education Sociology College of Business Computer Science

Undergraduate Studies Business

Student-Athlete Academic Computer Science Student-Athlete Academic Human Sciences

Arts and Sciences Retail, Merch. & Prod. Dev.

2017-18 Lauren Dimmer Elizabeth Kistner Schanell Hylton

> 2021-22 Mia Hines Korey Lowry

Mathis Adrienne Stephenson

Social Work English Criminology Social Sciences Computer Science History Political Science Psychology

Meteorology Psychology **Business Administration** Mechanical Engineering Hospitality Administration Medical Sciences Arts & Sciences

Industrial Engineering Interior Design Communication Disorders

Undergraduate Studies Business History

Medicine (Psychology) Social Work

Law Social Sciences Business History

> Nursing **Biological Science** Military Science

Exploratory Studies English Advising First-English

Social Work

Psychology Economics

College of Business

The Graduate School

College of Education College of Human Sciences 1991-92

Kenneth Goldsby Sally Hansen-Gandy Barbara Jones Emilie Morlock Judith Parsons Phyllis Straus Shirley Wilder

Chemistry

Education

Art

Home Economics Ed.

Undergraduate Studies

Arts & Sciences

**Biological Science** 

Study Abroad Programs

Academic Advising Center

Advising First (UG Studies)

Advising First (UG Studies)

Nutr., Food & Exercise Sci

Mechanical Engineering

Biological Sciences

Interior Design

Panama City Campus

Modern Languages

Multicultural Stud. Affairs

Chemistry and Biochemistry

Chemistry and Biochemistry

Computer Science

Retention Center

Art

Art

English

Business

Undergraduate Studies

Honors/Scholars Program

<u>1994-95</u> Melanie Booker Sue Capitani Linda Mahler

<u>1997-98</u> Christine Boyd Rickey Spain Phyllis Straus

2000-01 Patricia Stith

2003-04 Doug Mikutel Nikki Raimondi Robert Reeves Shridhar Sathe Chiang Shih Phyllis Straus

<u>2006-07</u> David Butler Stephanie Cameron Norma Dexter William Hudson

2009-10 Igor Alabugin Shellie Camp Mary LePoer Mark Roof

2012-13 Will Leparulo Fabian Tata

2015-16

Andrea Renee Dyehouse International Affairs William Leparulo, Jr. Engineering

2022-23 Timothy McGann Mary Correia

Earth, Ocean, and Atmos. Science Motion Picture Arts

Note: University Advising Award was not awarded in 2018-19.

Florida State University - Office of Institutional Research - ir.fsu.edu

Emily Saras

2019-20

Office of National Fellowships



Dr. Martin Luth	er King, Jr.	Distinguished	Service Award
	0.0	0	

1986	William R. Jones	Black Studies	2007	Davis Houck	Communication
1987	Na'im Akbar	Psychology	2008	Jose Rodriguez	Medicine
1988	David L. Ammerman	History	2009	Tamara Bertrand Jones	Student Affairs
1989	Douglas G. St. Angelo	Political Science	2010	Maxine Montgomery	English
	Maxine D. Jones	History	2011	Vanessa Solomon	Leadership & Civic Ed.
1990	Melvin T. Štith	Marketing	2012	Jimmy Pastrano	Leadership & Civic Ed.
1991	Joe M. Richardson	History	2013	Kendall Campbell	College of Medicine
1992	Sandra Rackley	Undergraduate Studies	2014	Penny Ralston	Human Sciences
1993	Freddie Groomes	Human Resources	2015	Rhea Lathan	English
1994	R. Bruce Bickley, Jr.	English	2016	Bruce Lamont	ESIS
1995	Fred Seamon	Public Administration	2017	Darryl Marshall	Financial Aid
1996	Andre J. Thomas	Music		Okenwa Okoli	Engineering
1997	Sheila Ortiz-Taylor	English	2018	Fabian Tata	C.Ă.R.E.
1998	Joy M. Bowen	Student Affairs		Joedreka Brown Speights	s Medicine
1999	Jawole Willa Jo Zollar	Dance	2019	Thesla Berne-Anderson	Medicine
2000	Edward Love	Sculptor		Donald J. Weidner	Law
2001	Billy R. Close	Criminology	2020	Huan Chen	NHMFL
2002	Jenice Rankins	Nutr., Food & Exercise Sci.	2021	Gregory J. Harris	Human Sciences
2003	Earle Lee	Boys' Choir		Earl Levison	Student Affairs
2004	Roberta Christie	International Center	2022	Sabrina L. Dickey	Nursing
2005	Angela Richardson	C.A.R.E.	2023	Rose Skepple	Education
2006	Retha Bowman	Building Services		* *	

#### Latinx Distinguished Service Award

2022 David Rodriguez

Libraries

2020	Delia Poey	Modern Languages
2021	Eugenia Millender	Nursing
	Carlos Gomez	Student Affairs
	Charlotte Souffront-Garcia	Students Affairs

#### Max Carraway Employee of the Year Award

	Debra Brock Janice Finney	English Admissions		Chandra Myrick Sue Andres	University Housing Human Resources
	Laurie Swiger	Athletics		Margarita Frankenberger	
	Frank Cuevas	University Housing		Denise Mercier	University Housing
2011	Gilman Page	Controller's Office		Andrew Brady	Institutional Research
	Betty Lyons	Arts & Sciences	2020	Kim Barber	Enrollment Management
2013	Kenneth Hays	Information Technology Service	2021	Joe Brigham	Information Technology Service
2014	Lindsay Hensley	College of Motion Picture Arts	2022	Alisa Duke	Law

#### **Distinguished University Scholars**

The Distinguished University Scholars President's Continuing Education Awards were awarded annually from 2007-08 through 2014-15. Please refer to the 2015-16 edition of the Florida State University Fact Book for a complete list of winners.

#### Ralph Stair Prize for Innovation in Education (biennial award)

<u>2013</u> Todd Bacile Michael Neal	Business English	<u>2015</u> Machelle Madsen Thompson	n Social Work	<u>2017</u> Rabieh Razzouk Learning Systems Institute
<u><b>2019</b></u> Andy Opel	Communication	<u>2021</u> Elcin Haskollar Tanu Kohli Bagwe Marlo Ransdell	C.G.E C.G.E Inter. Arch. & Des.	<u>2023</u> Stephanie Zuilkowski Education

Note: A complete list of winners for the following awards can be found in the 2005-06 edition of the Florida State University Fact Book: the President's Technology Awards (awarded annually from 1998-99 through 2001-02), the President's Continuing Education Awards (awarded annually from 1990-91 through 2003-04), and the Robert A. Holton Award for Research Excellence (awarded in 2000).

Source: Office of Human Resources; Office of the President; Office of the Provost

The Ross Oglesby Award is presented each year on Homecoming weekend by the Garnet and Gold Key to a faculty or staff member who has given distinguished service to students and to the university.

1070		
1973	Stephen S. Winters	Dean, Basic Studies and Professor of Geology
1974	Robert O. Lawton	Special Asst. to the President & Professor of English
1975	Thomas G. Wright	Professor, Music
1976	Sara K. Srygley	Professor, Library Science
1977	Bernard F. Sliger	President Des General Chamister
1978	Katherine B. Hoffman	Professor, Chemistry
1979	Sherrill W. Ragans	Director, Housing
1980	John J. Carey	Professor, Religion
1981	Daisy P. Flory Bishard C. Faller	Dean of the Faculties
1982	Richard G. Fallon	Dean and Professor, Theatre
1983 1984	Bobby E. Leach Merrill B. Hintikka	Vice President, Student Affairs
		Associate Professor, Philosophy
1985	Sandra W. Rackley	Associate Professor, Communication Dean of Students
1986	James A. Hayes Gilbert Lazier	
1987	William P. Barco	Dean, School of Theatre
1988		Associate Director, Alumni Affairs
1989	Sally J. Karioth	Associate Professor, Nursing
1990	Ray Solomon Kurt G. Hofer	Dean, College of Business Professor, Richard Science
1991		Professor, Biological Science Director, Collins Center
1992 1993	Stephen MacNamara Nancy A. Turner	
1993	Maxine Jones	Director, Oglesby Union Associate Professor, History
1994	Robert Braswell	Professor, Engineering
1995	Robert Brasweil Robert Reeves	Associate Professor, Biological Science
1990	Clifford K. Madsen	Professor, Music
1997		
1998	Kenneth A. Goldsby Joseph Beckham	Associate Professor, Chemistry Chairman Dopt, of Educational Leadership
2000	Mark G. Striffler	Chairman, Dept. of Educational Leadership Associate Director, Oglesby Union
2000		Associate Director, FSU Alumni Association
2002	Betty Lou Joanos Max Carraway	University Registrar
2002	Reubin Askew	Alumnus and Former Governor of Florida
2003	Mark Bertolami	Director of Facilities Planning
2004	Alicia Crew	Director of Campus Recreation
2005	William Woodyard	Associate Professor, Business Law & Real Estate
2007	Mark Edenfield	FSU Police Department
2007	Timothy Matherly	*
2009	Thomas Kent "TK" Wetherell	Associate Professor, Management President
2010	Lawrence G. "Larry" Abele	Provost
2010	Susan Blessing	Professor, Physics
2012	Linda Mahler	Associate Dean, Undergraduate Studies
2012	Mary Coburn	Vice President for Student Affairs
2013	Laura Osteen	Center for Leadership and Social Change
2015	Joseph B. Schlenoff	Chemistry and Biochemistry
2015	Craig Filar	National Fellowships
2017	Eva Killings	University Dining
2017 2018	Miguel Hernandez	Center for Leadership and Social Change
2018 2019	Not Awarded	Not Awarded
2019 2020	Not Awarded	Not Awarded
2020	Leonard Hamilton	Head Coach, Men's Basketball
2021 2022	Sally McRorie	Provost
2022	Sany WERONE	1 101021

Online Resource: The Garnet and Gold Key's website can be accessed online at: <u>https://www.fsugarnetandgoldkey.com/</u>

<u>Year</u>	Name	Field of Distinction	Doctoral Title
1912	Rowena Longmire	Education	Master of Arts
1935	Ruth Bryan Owen Rhode	Public Service	Laws
1950	Henri Bonnet	International Affairs	Humane Letters
	Mark Frederick Boyd	Medicine	Science
1952	Wouter Bleeker	Science	Science
1955	William Morrison Robinson, Jr.	History	Humanities
1956	Millard Fillmore Caldwell	Public Service	Laws
	LeRoy Collins	Public Service	Laws
	William George Dodd	Education	Literature
	Spessard Lindsey Holland	Public Service	Laws
	Philip Wylie	Literature	Literature
1957	Doak Sheridan Campbell	Education	Laws
	Ernst von Dohnanyi	Music	Music
	George A. Smathers	Public Service	Laws
1959	J. Velma Keen	Business	Laws
1960	Cyril O. Houle	Education	Laws
1961	Glen T. Seaborg	Science	Science
	Vivian Ahlsweh Williams	Literature	Literature
1962	Leonard J. Brass	Science	Science
	Thomas B. Swann	Business/Public Service	Laws
1963	Pablo Casals	Music	Music
	Luther H. Hodges	Public Service/Business	Laws
	Karl Zerbe	Art	Fine Arts
1964	Cecil Farris Bryant	Public	Laws
	Edwin A. Menninger	Science	Science
	Dorothy Barclay Thompson	Journalism	Humane Letters
1965	Arthur Statan Adams	Science/Public Service/Education	Laws
	J. J. Daniel	Law/Business	Laws
	Robert J. Van de Graaff	Science	Science
1968	Michael E. DeBakey	Medicine	Science
	Lamar Dodd	Art & Education	Fine Arts
	Robert L. Shaw	Music	Music
1969	Lucius D. Battle	Public Service	Humane Letters
	Andres Segovia	Music	Music
1970	Alan S. Boyd	Public Service	Laws
	Audrey Wood Liebling	Literature	Humane Letters
	Gregor Piatigorsky	Music	Music
	Nelson Poynter	Public Service	Humane Letters
1051	Paul M. Rudolph	Architecture	Fine Arts
1971	Ed V. Komarek	Science	Science
1972	Wilbur J. Cohen	Education	Humanities
1072	John Mackay Shaw	Poetry	Humanities
1973	Karl Dietrich Bracher	History	Humane Letters
	William D. McElroy	Science	Science
	Allen Morris	Public Service	Humane Letters
1075	Julia V. Morton	Science	Science
1975	Philip Handler Halap Hayas MagArthur	Science	Humanities
	Helen Hayes MacArthur King Hussein I (Hashamita lordan)	Theatre Public Service	Humane Letters
	King Hussein I (Hashemite-Jordan)		Humane Letters

Year	Name	Field of Distinction	Doctoral Title
<u>1976</u>	Chester H. Ferguson	Education/Public Service	Humane Letters
1770	Stephen C. O'Connell	Education/Law	Humane Letters
1977	Mae Knight Clark	Education	Humane Letters
1777	Lee Strasberg	Theatre	Fine Arts
	Herbert Spencer Zim	Science/Education	Science
1978	Lillian Gordy Carter	Public Service	Humane Letters
1770	Michael Butler Yeats	International Affairs	Laws
	William H. Werkmeister	Philosophy	Humane Letters
1979	Rev. Charles K. Steele, Sr.	Public Service	Humane Letters
19/9	William Styron	Literature	Literature
1980	B. K. Roberts	Public Service/Law	Humane Letters
1980		Theatre	Humane Letters
1981	Burt Reynolds	Theatre	Humane Letters
	Roger L. Stevens	Public Service	Laws
1983	Ricardo De La Espriella Beth Walton Moor	Public Service	
	William C. Norris		Humane Letters
1004		Business/Public Service	Humane Letters
1984	Rafael Caldera	Public Service/Education	Humane Letters
1005	John P. McGovern	Medicine Dublic Service	Science Humane Letters
1985	Claude Pepper	Public Service	Science
1986	Don Fuqua Daisy Parker Flory	Public Service/Science Public Service	Humane Letters
	, , , , , , , , , , , , , , , , , , ,	Theatre	Humane Letters
1988	Joseph Papp Reubin Askew	Public Service	
1900		Public Service	Humane Letters Humane Letters
1989	Toshiaki Ogasawara		Humane Letters
1989	George Langford G. William Miller	Business/Public Service	
1000		Finance/Public Service	Humane Letters
1990	D. Burke Kibler	Business/Public Service	Humane Letters
1991	Gunther Schuller	Music	Music
	Gus A. Stavros	Business/Public Service	Humane Letters
	Robert Edward Turner, III	Business/Public Service	Humane Letters
	Marguerite Neel Williams	Public Service	Humane Letters
1002	Ada Belle Winthrop-King	Modern Languages Public Service	Humane Letters
1992	Louise Ireland Humphrey		Humane Letters
1002	Oscar Arias Sanchez Wielen Lenien "Ded" Derhen	Public Service	Humane Letters
1993	Walter Lanier "Red" Barber	Public Broadcasting	Humane Letters
1004	D. Allan Bromley	Public Service	Science
1994	Betty Mae Jumper Simon Ostrach	Public Service	Humane Letters
	Rosa L. Parks	Space Science/Engineering	Engineering Science Humane Letters
1995		Civil Rights Public Service	Humane Letters
1995	C. DuBose Ausley William R. Mote	Marine Science	Science
1990			Science
1007	Sir James Lighthill Russell V. Ewald	Mathematics Public Service	
1997		Public Service	Humane Letters Humane Letters
	Louis J. Hector Ben Weider	Public Service	Humane Letters
		Business	Humane Letters
	James M. Moran Richard W. Ervin	Public Service	Laws
	Charles B. Reed	Education	Laws Humane Letters
1998	Rod M. Brim, Sr.	Business	Humane Letters
1770	John Paul Stevens	U. S. Supreme Court	Laws
	Godfrey Smith	Business	Humane Letters
		1003111035	1 Iumane Letters

<u>Year</u>	Name	Field of Distinction	Doctoral Title
1999	Mart Pierson Hill	Public Service	Humane Letters
	Carl A. DeSantis	Business	Humane Letters
	Thomas F. Petway, III	Business	Humane Letters
2000	James C. Smith	Public Service	Humane Letters
2001	Ann Reinking	Dance/Theatre/Film	Fine Arts
	Reid B. Hughes	Business/Public Service	Humane Letters
2002	Charlotte Edwards Maguire	Medicine/Public Service	Humane Letters
2003	Herbert F. Morgan	Public Service	Humane Letters
2005	DeVoe L. Moore	Business/Public Service	Humane Letters
	Carlisle Floyd	Music/Opera	Humane Letters
	Jim Shore	Business/Public Service	Laws
2006	Tom Brokaw	Broadcasting & Journalism	Humane Letters
2007	Mary Lou Norwood	Public Service	Humane Letters
	Albert J. Dunlap	Business	Humane Letters
	Mark S. Wrighton	Chemistry	Humane Letters
	Kitty B. Hoffman	Chemistry	Science
	Edward W. Rabin	Business	MBA
2008	Ernest Cook	Medicine	Humane Letters
	Charles A. Smith	Business	MBA
2009	Paul Kagame	Public Service	Laws
2012	Lee Corso	Media and Communication	Humane Letters
	Edward O. Wilson	Evolutionary Biology	Humane Letters
	Judith A. Dunlap	Philanthropy	Humane Letters
	Tommie Wright	Music	Music
2013	Margaret "Maggie" Allesee	Choreography	Humane Letters
2014	Robert "Bobby" Bowden	Athletics/Public Service	Humane Letters
	Louise Jones Gopher	Public Service	Humane Letters
2015	Lucy Ho	Public Service	Humane Letters
2016	Christopher Still	Art	Humane Letters
	Grace Dansby	Philanthropy/Public Service	Humane Letters
2019	Allan Bense	Public Service	Humane Letters
2021	William T. Hold	Business	Humane Letters

Source: Office of the President

## The James D. Westcott Distinguished Service Medal

The President of the University, having received the advice and consent of the Faculty Senate Steering Committee, may award to appropriate persons The James D. Westcott Distinguished Service Medal. A recipient of the Westcott Medal will be a person whose distinguished service merits exceptional recognition and whose life and work exemplifies the Vires, Artes, and Mores, which the University seeks to nurture in its students.

### Westcott Medal Recipients

1989	T. LeRoy Collins	2021	Dr. Myra Hurt
1991	Herbert F. Morgan		Talbot "Sandy" D'Alemberte
	Dr. Augustus B. Turnbull III		·
1995	Senator Robert M. Johnson		
	Dr. Norman E. Thaggard		
2003	Dr. Steve Edwards		
2007	Louise Jones Gopher		
2009	David Coburn		

# **Support Services**



Photo: FSU News Photo Gallery

The new Student Union at Florida State University provides outstanding services and opportunities for the entire Seminole community.

Institutes and Research Centers are entities proposed by universities, the Legislature, or the Florida Board of Education (FBOE); approved by the Board of Governors (BOG) and/or the Chancellor or a university president (depending on the type of institute/center); and established by the universities for the purpose of coordinating intra- and/or inter-institutional research, service, and training activities that supplement and extend existing departmental instruction, research, and service programs. In some instances, institutes/centers are established by law, in which case they operate in accordance not only with State University System policies, rules, and procedures, but also with state statutes. FSU's institutes and centers, along with their directors, are listed below. This list is accurate as of December 2022.

#### **INSTITUTE OR CENTER**

#### DIRECTOR(S)

The Frederick L. Jenks Center for Intensive English Studies	Dr. Patrick Kennell
College of Arts and Sciences	
Institute of Molecular Biophysics	Dr. Piotr Fajer
Statistical Consulting Center	Dr. Steve Ramsier
Geophysical Fluid Dynamics Institute	Dr. Kevin Speer
Institute for Cognitive Sciences	Dr. Michael Kaschak
Institute on Napoleon and the French Revolution	Dr. Rafe Blaufarb
Center for Ocean-Atmospheric Prediction Studies	Dr. Eric Chassignet
Florida State Climate Center	Dr. Eric Chassignet
Institute on World War II and the Human Experience	Dr. G. Kurt Piehler
Winthrop-King Institute for Contemporary French and Francophone Studies	Dr. Martin Munro
Middle East Center	
	Dr. Zeina Schlenoff
Karst Environmental Center	Dr. Bill Hu
Center for Anchored Phylogenomics	Drs. Allan and Emily Lemmon
Center for Native American and Indigenous Studies	Dr. Andrew Frank
Institute for Quantum Science and Engineering (Joint Institute	Dr. Michael Shatruk
with College of Arts and Sciences)	
College of Business	
Real Estate Research Center	Ms. Yvonne Baker
Center for Risk Management Education and Research	Dr. Paul Schriefer
Human Resource Management Center	Dr. Darren Brooks
Institute for Applied Business Research	Mr. Jeffery Horton
Jim Moran Institute for Global Entrepreneurship	Ms. Melissa Roberts
Carl DeSantis Center for Executive Management Education	Dr. Darren Brooks
College of Communication and Information	
Communication Research Center	Dr. Art Raney
L.L. Schendel Speech and Hearing Clinic	Dr. Tricia Montgomery
Center for Hispanic Marketing Communication	Dr. Sindy Chapa
FSU Project Management Center	Dr. John DuBard
Institute for Intercultural Communication and Research (Joint Institute with Student Affairs)	Drs. Stephen McDowell and Cynthia Green
Communication and Early Childhood Research and Practice Center	Dr. Juliann Woods
Information Use Management and Policy Institute	Dr. Marcia Mardis
Institute for Digital Information and Scientific Communication	Dr. Austin Mast
•	
College of Criminology and Criminal Justice	Dr. Thomas Plambara
Center for Criminology and Public Policy Research	Dr. Thomas Blomberg
College of Education (and Health and Human Science)	
Center for the Study of Technology in Counseling and Career Development	Drs. Casey Dozier and Debra Osborn
Hardee Center for Leadership and Values	Dr. Kathy Guthrie
Center for Sport, Health and Equitable Development	Dr. Joshua I. Newman
Center for Education Research in Mathematics, Engineering and Science	Dr. Sherry Southerland
Center for Postsecondary Success	Dr. Shouping Hu
FSU COACH: Interdisciplinary Center for Athletic Coaching	Dr. Timothy Baghurst
Center for Couple and Family Therapy	Dr. Kristen Greene
Florida State University Family Institute	Dr. Frank Fincham
Center for Advancing Exercise and Nutrition Research on Aging	Dr. Bahram Arjmandi
Institute of Sports Sciences and Medicine (Joint Institute with the College of Medicine)	Dr. Michael J. Ormsbee
Center on Better Health and Life for Underserved Populations	Dr. Penny Ralston
Florida Health Equity Research Institute	Dr. Penny Ralston

## **INSTITUTE OR CENTER**

## DIRECTOR(S)

FAMU-FSU College of Engineering	
Center for Intelligent Systems, Control and Robotics	Dr. Jonathan Clark
High Performance Materials Institute	Dr. Richard Liang
Energy and Sustainability Center	Dr. Juan Ordonez
Florida Center for Advanced Aero-Propulsion	Dr. Rajan Kumar
Center for Advanced Power Systems	Dr. Roger McGinnis
Aero-propulsion, Mechatronics and Energy Center	Dr. Chiang Shih
Center for Accessibility and Safety for an Aging Population	Dr. John Sobanjo
Center for Transportation and Public Safety	Dr. Lisa Spainhour
Center for Resilient Infrastructure and Disaster Response	Dr. Eren Erman Ozguven
Institute for Quantum Science and Engineering (Joint Institute	Dr. Michael Shatruk
with College of Arts and Sciences)	
College of Entrepreneurship (Moran)	
The Retail Center	Ms. Ann Langston
College of Fine Arts	
Maggie Allesee National Center for Choreography	Ms. Carla Peterson
College of Hospitality (Dedman)	
International Center for Hospitality Research and Development	Dr. Woody Kim
Institute of Science and Public Affairs	
John Scott Dailey Florida Institute of Government	Mr. Jeff Hendry
Institute of Science and Public Affairs	Mr. Stephen Hodge
Florida Resources and Environmental Analysis Center	Mr. Stephen Hodge
Center for Economic Forecasting and Analysis	Dr. Julie Harrington
Florida Natural Areas Inventory	Mr. Frank Price
Florida Conflict Resolution Consortium and FCRC Consensus Center	Mr. Harald Beardall
Center for Prevention and Early Intervention Policy	Dr. Mimi Graham
Center for the Advancement of Human Rights	Mr. Terence Coonan
The Florida Center for Prevention Research	Dr. Cynthia B. Wilson
Center for Information Management and Educational Services Institute for Academic Leadership	Mrs. Amy Finley Dr. Lawrence G. Abele
College of Law	
Center for Environment, Energy and Land Use Law	Dr. Erin Ryan
Center for Law and Business	Ms. Ava Striplin
College of Medicine	
Florida Blue Center for Rural Health Research and Policy	Dr. M. Bryant Howren
Center on Medicine and Public Health	Dr. George Rust
Center for Behavioral Health Integration	Dr. Heather Flynn
Autism Institute	Dr. Amy Wetherby
Institute of Sports Sciences and Medicine (Joint Center with the College of Health and Human Sciences)	Dr. Michael J. Ormsbee
Center for Brain Repair	Dr. Pradeep Bhide
Center for Child Stress and Health	Dr. Elena Reyes
Center on Global Health	Dr. Charles Fleischer
Center for Translational Behavioral Science	Dr. Sylvie Naar
College of Motion Picture Arts	
Torchlight Center for Motion Picture Innovation and Entrepreneurship	Dr. Reb Braddock
College of Music	
Center for Music Research	Dr. John Geringer
Center for Music of the Americas	Dr. Panayotis League
Institute for Infant and Child Medical Music Therapy	Dr. Jayne Standley

## **INSTITUTE OR CENTER**

## DIRECTOR(S)

College of Nursing	
Tallahassee Memorial HealthCare Center for Research and Evidence Based Practice	Dr. Marsha Hartline/Dr. Eileen Cormier
Center of Population Sciences for Health Equity	Dr. Frankie Wong and Dr. Eugenia Millender
Institute on Digital Health and Innovation	Dr. Lisa Hightow-Weidman
Brain Science and Symptom Management Center	Dr. Hyochol Brian Ahn
brain belence and bymptom management center	
College of Social Sciences and Public Policy	
Pepper Institute on Aging and Public Policy	Dr. Miles Taylor
Center for Demography and Population Health	Dr. John Taylor
DeVoe L. Moore Center for the Study of Critical Issues	Dr. Samuel Staley
in Economic Policy and Government	
Center for the Study of Democratic Performance (inactive)	Dr. William Berry
Claude Pepper Center	Dr. Dawn Carr
Florida Center for Public Management	Dr. Linda Jimenez-Lopez
Center for Disaster Risk Policy	Dr. David Merrick
Gus A. Stavros Center for the Advancement of	Dr. Joseph Calhoun
Free Enterprise and Economic Education	
LeRoy Collins Institute	Dr. Lonna Atkeson
Center for Civic and Nonprofit Leadership	Dr. David Berlan
L. Charles Hilton Center for the Study of Economic Prosperity and	Dr. Shawn Kantor
Individual Opportunity	
Institute of Politics at Florida State University	Dr. Hans Hassell
FSU Civil Rights Institute	Dr. Ted Ellis
0	
College of Social Work	
Institute for Family Violence Studies	Dr. Karen Oehme
Trinity Institute for the Addictions (inactive)	Dr. James Clark
Florida Institute for Child Welfare	Dr. Jessica Pryce
Center for the Study and Promotion of Communities, Families and Children	Dr. Ellen Piekalkiewicz
Institute for Justice Research and Development	Dr. Kerensa P. Lockwood
Provost, Office of the	
Institute for Successful Longevity	Dr. Neil Charness
Learning Systems Institute	Mr. Rabieh Razzouk
Center for Academic and Professional Development	Mr. William H. Lindner
Research, Office of the Vice President for	
Center for Advanced Power Systems	Dr. Roger McGinnis, Sr.
Florida Center for Reading Research	Dr. Nicole Patton-Terry
Honda Center for Reading Research	DI. INCOL I atton- reny
Student Affairs, Office of the Vice President for	
Florida Center for Interactive Media	Mr. Andrew Denard
Institute for Intercultural Communication and Research (Joint Center	Drs. Stephen McDowell and Cynthia Green
with the College of Communication and Information)	Die stephen nied offen und Offenne Offen
0	
Source: Office of the Provost and Executive Vice President for Academic Affairs	

University Libraries provide collections, resources, and services to enhance the learning, teaching, research, and service activities of the Florida State University. The Libraries' collections include over 4.5 million titles, and the website offers access to 653 databases, and more than 119,159 electronic journals. Materials not available online or at the Libraries may be requested through interlibrary loan or the statewide UBorrow system, offering FSU faculty and students access to millions of books from 39 other state university and college libraries. The Library Express Delivery Service (LEDS) delivers books and articles to faculty, postdocs, graduate, teaching, and research assistants daily.

Strozier and Dirac Libraries fully reopened in the Fall of 2022 after limited hours during the COVID-19 pandemic. For 2021-2022, both libraries reported over one million visitors, down from pre-pandemic visitor counts, but up from last fiscal year when libraries' hours varied from closed and partially reopened.

Typically, Strozier Library, FSU's largest library, is open 134 hours each week to provide around-the-clock research assistance and other services like free academic tutoring and a full range of academic support throughout the day and late into the night. Students and faculty can choose learning spaces, from the Scholars Commons' quiet Reading Room to the Starbucks coffee shop, to the collaborative buzz of the first floor Learning Commons. Library faculty offer classes and consultations to teach critical research and thinking skills. For distant learners and other off-campus library users, online research services are available, and the library staff offers outreach services across campus.

Campus libraries offer many of the same services and resources customized to complement the disciplines they serve. Libraries include Robert Manning Strozier Library (Main), Paul A. M. Dirac Science Library, Mildred and Claude Pepper Library, the FAMU-FSU College of Engineering Library, and FSU Panama City—Florida Library and Learning Center. The following are designated dean-directed libraries: Warren Allen Music Library, College of Law Legal Research Center, College of Medicine Medical Library, and the John & Mable Ringling Museum of Art Library in Sarasota, Florida. International Programs study centers in London, Florence, Valencia, and Panama also provide library services, resources, and spaces.

	<u>2017-2018</u>	<u>2018-2019</u>	<u>2019-2020</u>	<u>2020-2021</u>	<u>2021-2022</u>
Libraries Collections					
Print Volumes in Libraries	1,891,180	2,145,937	2,240,685	2,380,236	1,780,611
E-books	2,846,897	1,825,069	2,361,474	1,642,108	2,124.245
Databases	446	409	632	652	653
Electronic Journals	335,627	334,556	378,681	371,783	119,159*
Public Services					
Reference Transactions	21,899	20,249	17,067	17,156	17,597
Classes Taught	939	967	897	516	343
Library-Managed Tutoring Sessions	7,326	4,574	3,376	890	3,460
Financial Information					
Staff Salaries (including Student Assistants)	\$9,029,094	\$9,478,411	\$9,528,089	\$9,441,254	\$9,772,293
Expenditures - Books & Related Materials	\$10,652,587	\$8,571,725	\$10,486,479	\$9,837,095	\$15,347,858
Total Library Expenditures	\$20,831,074	\$19,142,148	\$21,054,927	\$20,154,475	\$25,671,507
Library Expenditure per FTE Student	\$513.92	\$470.94	\$502.48	\$472.82	\$584.68
Library Expenditures as a Percentage of	3.49%	3.09%	2.70%	2.92%	2.71%
University Totals (% of E&G)					

Note: Includes Strozier, Dirac, Claude Pepper, Engineering, Law, Medicine, FSUPC, Ringling, Music, and the Heritage Museum for FY 2020-2021 (does not include Republic of Panama Libraries)

\* New platform for counting serials resulted in a more accurate count than years past.

Source: University Libraries Assessment Department (ACRL/IPEDS survey statistics), does not include Republic of Panama. Online Resource: The University Libraries' website can be accessed at: <u>www.lib.fsu.edu</u>

## BUILDINGS OF FLORIDA STATE UNIVERSITY SOME HISTORY, SOME FACTS, SOME DESCRIPTIONS

Many buildings on campus remain today from the pre-Florida State University era; however, none are still standing from the nineteenth century. The current university is built from a core of buildings that remain from the years of the Florida State College for Women. The oldest building on campus, Bryan Hall, was built during the days of the Florida Female College, immediately prior to the FSCW designation.

### BRYAN HALL

Bryan Hall, the oldest existing structure on the Florida State University campus, was originally built in 1908 and named in honor of United States Senator William James Bryan. The building served as a residence hall until 1969 when a fire in the Westcott Building forced administrators to seek office space in Bryan Hall. Although some offices later returned to Westcott, others remained until the construction of the University Center made the hall available for restoration as a residence hall. The two-year renovation project was completed in January 1997 and the building was opened again as a residence hall in August 1997.

### WESTCOTT BUILDING

The Westcott Building and Westcott Auditorium were constructed in 1909 and occupied in 1911. Westcott was known as the Administration Building until 1936 when it was officially named the James D. Westcott, Jr. Memorial Building by the Board of Control, the governing body of higher education in Florida at the time. James D. Westcott, Jr. was born in Tallahassee in 1893 and served the State of Florida as Attorney General and as a Supreme Court Justice. The Westcott Building burned in 1969, and when it was renovated, the fourth floor, previously an attic, was added as regular office space. In 1971, the Westcott Auditorium was named the Ruby Diamond Auditorium after Miss Ruby Diamond who attended Florida State College for Women and later became a benefactor of the University. In 2008, the auditorium was closed for renovation. It reopened in October of 2010 as the Ruby Diamond Concert Hall.

### REYNOLDS HALL

Reynolds Hall was constructed in 1913 and named for Melissa E. Cochrane Reynolds, the first Lady Principal of The Florida State College for Women. Reynolds Hall was one of five historic residence halls to be renovated in a multi-million dollar project. During the renovation, the historical and aesthetic value of the building was preserved, in addition to providing up-to-date comfort and safety for students. Reynolds reopened in 1996 as a residence hall.

### WILLIAM JOHNSTON BUILDING

Constructed in 1913, for over 60 years this building was known as the Dining Hall. When first constructed, it housed all the food operations including a bakery, creamery, and cannery. The eastern portion of the building, called the Suwannee Arcade, was the informal dining facility, while the western portion of the building contained two grand formal dining rooms with the President's private dining area above and between. At one time, all the dormitories and the infirmary were connected to the dining hall by a series of arcades, making it possible for students to reach the dining facilities and avoid any inclement weather. The Suwannee Arcade was restored and reopened in Spring 2006 as a student dining facility. The west wing of the Johnston Building was renovated and reopened in fall 2011. The building was named in the early 1980s for William H. Johnston.

### BROWARD HALL

Broward Hall was constructed in 1917 and is one of the oldest residence halls on campus. It was named for Napoleon Bonaparte Broward, the 19th governor of Florida from 1905 to 1909, during whose term the Buckman Act reorganized higher education in the state and designated the Tallahassee school as the Florida State College for Women. Broward Hall was reopened in August 1998 as a coeducational hall after being closed for two years of renovation.

### CRIMINOLOGY AND CRIMINAL JUSTICE BUILDING

This building was constructed in 1918 and is one of the last remaining classroom buildings on campus from the pre-FSU era. After serving as the home to Education programs for its early years, it was known simply as the Psychology Building until the university's sesquicentennial celebration in 2001, when it was named in honor of Francis Eppes, a seven-term Tallahassee mayor and grandson of U.S. President Thomas Jefferson. In 2008, the Psychology Department moved to its new building on the west side of campus. Eppes Hall was fully renovated in 2012 and became the home to the College of Criminology and Criminal Justice in 2013. In 2021, Francis W. Eppes' name was removed from the College of Criminology and Criminal Justice Building.

#### REGIONAL REHABILITATION CENTER

This building was originally constructed in 1919 as the College Infirmary. As the College and Tallahassee grew, its role changed from student hospital to campus clinic, and is remembered as the Clinic Building. In 1966, a new student health center was built and the Clinic was given to various departments for use as office space. In the mid-1970s, the building was renovated, and the back half of the building, with its connecting arcade, was demolished. In June of 2012, the Regional Rehabilitation Center was demolished and was replaced in the fall of 2013 by the Honors, Scholars, and Fellows House.

#### JENNIE MURPHREE HALL

This building was constructed in 1921 and was a women's dormitory until 2015. The hall was named for Mrs. Jennie Murphree, a native of Tallahassee and the wife of Albert A. Murphree, the first president of Florida Female College. Today, the beauty of the Jacobean Revival architecture remains intact while the interior boasts state-of-the-art systems. The building was renovated in 1993, and became coeducational in 2015.

#### DODD HALL

Dodd Hall was constructed in 1923. It was the library for FSCW and then FSU until 1956 when a new modern library was constructed. It is named for William George Dodd who joined the faculty of Florida State College for Women in 1910, became the head of the Department of English and went on to serve as the Dean of the College of Arts and Sciences for Florida State University. In 1982 the main library portion of the building was renovated and named the Pepper Library in honor of Claude and Mildred Pepper. The library has since been relocated to the Claude Pepper Center, and replaced by the Werkmeister Reading Room. In 1993, the Dodd Hall Auditorium was added to the building. Inscribed over the entrance to Dodd Hall in gold letters is "The Half of Knowledge, is to Know Where to Find Knowledge."

#### GILCHRIST HALL

Gilchrist Hall was constructed in 1925 and named after Albert Waller Gilchrist, the 20<sup>th</sup> governor of Florida, who gave unwavering support to the Florida State College for Women as a state agency. Its gabled terra cotta roof, Gothic stonework and gently curved entrance clearly recall medieval monastic architecture. This collection is reflected in the hall's main lounge, which features an intricately carved fireplace, dark multi-toned tile flooring, and grapevine motif doorway moldings. In August, 1998, Gilchrist reopened as a coeducational hall, after being closed for two years of renovation.

#### WILLIAMS BUILDING

This building was constructed in 1926. It was known as the History Building until 1963 when it was named in honor of Arthur Williams. Dr. Williams, historian and Bible scholar, was the only vice president that Florida State College for Women ever had. Conradi Auditorium, located in a wing of this building, is named for Augusta Conradi, wife of Dr. Edward Conradi who served as President of Florida State College for Women for 32 years. In 2001, extensive renovation of the Williams Building was completed. While the renovation resolved many of the building's notable design quirks, its historical appearance was maintained.

#### MONTGOMERY GYM

This building, constructed in 1938 as the physical education facility of Florida State College for Women, contains a heated indoor swimming pool, basketball court, and at the time of its completion, a bowling alley. The facility has been the home of the synchronized swimming team, The Tarpons, since its beginning. The bowling alley no longer exists but the pool, renovated in the mid-1980s, still is in operation. The building was named for Dr. Katherine Williams Montgomery, Miss Katie, as she was known to all, a 1918 graduate of FSCW. In 1920 she became an instructor of Physical Education at the College and in 1923 was named director of Physical Education. Dr. Montgomery died on October 1, 1958-the day she was to have retired officially from her duties at the Florida State University. In early 2004, major renovations to Montgomery Gym were completed.

### LONGMIRE BUILDING

This building was constructed in 1938 and was known for many years as the Alumni Building. It was originally constructed as a dormitory/hotel for visitors and returning alumni. The building had a working kitchen in the basement, with a large dining room and small parlor. The large dining room and parlor were used as reception rooms by the Alumni Association. The building was named for Miss Rowena Longmire. Miss Longmire was an English professor and also served as faculty advisor to the Alumni Association of FSCW, and in 1917 was president of the Alumni Association.

#### LANDIS HALL

Landis Hall was completed in 1939 and was originally designated as a Seniors Hall. The building later became a coed facility. Landis Hall was named for Cary D. Landis, who was an Attorney General during the 1930s. The dormitory was renovated and reopened in fall 2006. Landis Hall sits at the south end of the courtyard known as Landis Green, with Strozier Library situated at the other end. Landis Hall is home to the FSU Honors Community. To celebrate Heritage Day in 2005, the Landis Green Legacy Fountain was unveiled. The fountain commemorates the history of the university with three sculptures representing the era between 1915-1947 and three depicting present day life on campus.

Source: Special reports; University Housing Office; Physical Plant Office Online Resources: The University Housing Office's website can be accessed online at: <u>www.housing.fsu.edu</u> FSU Facilities Design and Construction can be accessed online at: <u>www.facilities.fsu.edu/depts/designConstr/</u> This listing of buildings contains all buildings owned or leased by Florida State University as of June 2023.

Sin L + Main Campus         124,073.00 JUAB         01.01         Stande Balair         226,02         450         0810         Bischell Transpire Linging         15,13         600         150        15	Code	Building Name	Sq. Ft.	Rms	Code	Building Name	Sq. Ft.	Rms	Code	Building Name	Sq. Ft. R	Rms
0020         William Bidding         97,48         342         041         Encick Deckarge         9,092         122         The Cock Didding         71,46         133           0030         William Bidding         71,46         132         123         123         124	Site 1	Main Campus	12,047,804 3	3,634	0134	Strozier Library	229,492	426	0819	Basketball Training Facility	55,995	136
0000         Wallam, Building         19002         283         440         Cage Wards         11,081         33           0010         Continuitogo, & Ciminuly Jusice         73,79         10         02         Line - Clabely Linericos / Caymon         2,301         12         4001         COM. Transfer Building         14,029         442           0010         Continuitogo, & Ciminuly Jusice         73,79         13         14         14         14,029           0010         Helmy Building         147,10         74         74         14         14         14,029         14,029           0010         Herny Building         147,10         74         74         14         <		ē			0135	Sandels Building			0945	Stadium Place - Training Center	11,000	37
0010         Dodd Hull         -         54,35         259         92         4011         COM: Transor Funklog         156,33         157           0016         Genicology & Crimoti Justic         42,35         21         601         5,87         24         403         COM: Rescarch Building         156,33         67,79         457           0010         Finz Aras Building         42,35         27         601         1,87         24         403         500         1,87         490         500         1,87         490         500         1,87         490         500         500         1,84         490         500         1,88         490         500         500         1,88         490         500         500         1,88         490         500         500         500         1,88         490         500		~ ~				0				0		
0005         Convincinge & Correnol Justre         24.12         2.308         12         44.2         COM-Reach Building         1.47,799         44.1           0.007         Fine Arus Building         122,155         21         40.4         Psychology Dypt. Andiring         7.39         13           0.007         Fine Arus Building         122,155         21         40.4         Psychology Dypt. Andiring         7.39         13           0.007         Fine Arus Building         124,157         21         20         Building         124,157         44.4           0.001         Rearch Rearch Theoling         32,447         14         40.8         Psychology Dypt. Andiron         7.239         15           0.011         Sizer Building Main Campus         7.239         14         44.1         44.9         Psychology Dypt. Andiro Rearch Park Park Park Park Park Park Park Park		ĕ				2				ē .		
0006         Kollog Bukhing         46.33         220         0315         Law - Calabeal (Y, Gr.)         5185         24         4035         COM. PopeAlogi Dept. Baddinorium         73,49         74           0008         Behnung Hackleg         157,013         67         0355         Law - Nakos (Y, Gr.)         54.65         24         4015         Peckholog Dept. Baddinorium         73,59         35           0101         Bake Badding Main Canapau         24,035         12         0225         Cinvesting Concere - Bidg, D         24,331         854         020         024         0248         0416         0428         0416         0428         0416         0428         0416         0428         0416         0428         0416         0428         0416         0428         0416         0418						0,				0		
007         Fine Års blading         122,05         23         024         Petrology Dept. Baking         179,48         71           008         Noresidal Research Fuelty         33,47         26         622         bas stop - Northisk Acad Wa         84         1         4005         Patchology Dept. Audimina           011         Noresidal Research Fuelty         33,44         224         Liversity Canter. Bibly, A 23,758         104         4007         King Lix Science Laborations:         109,98         610           011         Noresidal Research Fuelty         243         1224         Liversity Canter. Bibly, B 33,47         24         4007         King Lix Science Laborations:         109,98         6104           0101         Roynold Mill         30,09         48         4011         CoA3 Bailing         30,294         600         50,000         600         80,000         1011         CoA3 Bailing         40,194         60,000         80,000         600         90,000         600         90,000         600         600         90,000         101         CoA3 Bailing         40,194         101         CoA3 Bailing         40,119         60,000         60,000         60,000         60,000         60,000         60,000         60,000         60,000						2				ě		
0008         Balamy Bailing <sup>-</sup> 157,13         677         020         Biser Bailing <sup>-</sup> 157,14         202         Biser Bailing <sup>-</sup> 157,10         158,14         202         Biser Bailing <sup>-</sup> 157,10         158,14         202         158,15         166,16         167,16		<i>a b</i>				. ,						
0000		ě				. ,						
0110 \$ Turbell Conference Corrér 72.29 149 022 \$ Curversity Carter - Bulg A 28,357 226 0480 \$ Chemical Science Halamores 1 10,078 802 0011 \$ Nurrelading (Mat) Carpos 1 10,078 802 0012 \$ Curversity Carter - Bulg C 24653 13 \$ 0400 \$ Chemical Science Halamores 1 10,078 802 0013 \$ Reynold Hall 7,059 246 022 \$ Curversity Carter - Bulg C 24653 13 \$ 0400 \$ Chemical Science Halamores 4,074 200 \$ 011 \$ 0.558 Bull 10,078 802 0013 \$ Reynold Hall 70,079 12 \$ 022 \$ Curversity Carter - Bulg C 20 \$ 1 \$ 0111 \$ Curversity Carter - Bulg C 20 \$ 1 \$ 0111 \$ Curversity Carter - Bulg C 20 \$ 1 \$ 0111 \$ Curversity Carter - Bulg C 20 \$ 1 \$ 0111 \$ Curversity Carter - Bulg C 20 \$ 1 \$ 0111 \$ Curversity Carter - Bulg C 20 \$ 1 \$ 0111 \$ Curversity Carter - Bulg C 20 \$ 1 \$ 0111 \$ Curversity Carter - Bulg C 20 \$ 011 \$ 0115 \$ Curversity Carter - Bulg C 20 \$ 011 \$ 0115 \$ Curversity Carter - Bulg C 20 \$ 011 \$ 0115 \$ Curversity Carter - Bulg C 20 \$ 011 \$ 0115 \$ Curversity Carter - Bulg C 20 \$ 011 \$ 0115 \$ Curversity Carter - Bulg C 20 \$ 011 \$ 0115 \$ Curversity Carter - Bulg C 20 \$ 011 \$ 0115 \$ Curversity C 215 \$ 011 \$ 0115 \$ Curversity C 215 \$ 0115		, 0				, , , , , , , , , , , , , , , , , , ,						
0111         Janow Buiking (Main Campus)         24.02         102         1000         Classnoon Buiking (RCP)         106.235         155           0131         keynabk I all         7,63         202         University (Camer - Bilg, C         24.53         854         4100         Classnoon Buiking (RCP)         104.399         104           0131         keynabk I all         7,64         102         Camma U Linice Plance Tael Namp         100         1         4111         During Success Camer         410.399         104         4112         During Success Camer         410.399         104         30.414         104         Suchab Subaling         104.22         104.22         104.23         30.414         104.23         30.414		5										
0121         Ferroris Marphine: Hall         74,09         286         0222         University Center: Blog, C. 204,51         854         400         EGASSMORT, GUESS, D. 10,53         135           0131         Beyner Hall         36,00         14         022         University Center: Blog, C. 204,51         844         000         EGASSMORT, BLOG         4431         President, House         16,00         1400         Decases Blog, P. 20,52         72,52         73,53         73,53         73,53         73,53         73,53         73,53         73,53         73,53         73,53         74,53         74,53         74,53         74,53         74,53         74,53         74,53         74,53         74,53         74,53         74,53         74,53 <td< td=""><td></td><td></td><td></td><td></td><td></td><td></td><td></td><td>,</td><td></td><td></td><td></td><td></td></td<>								,				
014         Brain Hall         36,00         14         021         Carnal Utilize Plant Jump 100         14         012         Pescianch Yours         4,014         Pescianch Yours         1,002         000           0016         Gichrist Hall         63,00         14         023         Carnal Utilize Plant Q         7,221         2           0101         Iobattom Building         31,324         36         024         Zores Minternarce         1,660         401         Parking Carnage P14         23         25,750         33           0101         Disconce Library         019,00         700         25,700         31         400         Walkwood Halis 1         80,277         321           0225         Montguercy         94,028         270         2020         Akee Mach Life Corter         60,944         402         Tradinos Halis         81,102         236           0235         Taggat Maling         41,919         273         420         27         Tradinos Halis         81,102         34           0235         Taggat Maling         41,919         274         2027         Hamaling Mach Songe         2,257         34         402         Haling Mach Songe         32,234         34           0335	0012	0 ( 1 )				, 0						
0101         Bioward Hall         980         154         Q28         Central Unities Plump 100         1         0012         Swaller Unities Plum 2         1002         2021         20	0013	Reynolds Hall	71,650	249	0226	University Center - Bldg. D	212,336	584	4010	EOAS Building	143,390	468
0101         Calchiest Hall         65,70         245         024         Marching Chief, Tower & Field         250         1         4014         Parting Cancer HL-2015         752.0         33           0101         Iobasco Building         51,551         166         025         Sports Cubs Fields Facility         2,763         9         401         Parting Cancer HL-2015         170         33           0120         Darcs Scienc Library         100,60         34         625         Westort Weetoms Centre         154         402         Traditions Hall         88,105         318           0122         Tanget Delding         44,900         173         026         Acker Switcher Lib Conter         1,942         442         4022         Traditions Hall         25,705         35           0123         Tare Molding         44,900         173         026         229         Haadook Wate Facility         1,972         5         4023         Dacimism Hall         85,715         33         36         37         33         38         36         37         34         36         36         36         36         36         36         36         36         36         36         36         36         36         36         <	0014	Bryan Hall	36,795	141	0237	Central Utilities Plant Storage	290	1	4011	Dunlap Success Center	48,914	208
0117         Johnston Buikling         1813         243         Odd         Mainterance         1.666         14         414         Parking Grang, #A - Call S:         25,730         33           0120         Dina Science Librury         10962         Maint S         88,1257         231           0121         Roverta - Buiking A         7,518         20         255         444         244         420         Wikiwood Halk S         89,115         38           0122         Korten Cont-Libruic Cur C         5         1         4402         Wikiwood Halk S         89,115         38           0123         Roverta - Buiking A         140,99         124         C22         Flancinos Hall         125,78         370           0130         Centrul Utikins Plant         7,800         15         C29         Handroso Waste Facily         1,327         5         4025         Parking Gragg, #4.5         Nagaing Maint         7,893         34           0133         Saudite Utikins Plant         7,800         15         C29         Handroso Maste Facily Nagaing         5,174         34         34         34         34         34         34         34         34         34         34         34         34         34						1						
0010         Shores Building         53.53         160         024         Spores Claber Schel Fachy         2,763         9         400         Wildwood Halls         180,257         321           0020         Dirac Schere Library         109,662         Skoresta - Building A         67,318         219         628         Gate Control Hooth-Link: Ctr C         51         1         4020         Wildwood Halls         80,0163         318           0228         Tosgget Building         44,919         217         304         Absee Swood Halls         80,0163         318           0218         Tosgget Building         44,919         217         304         424         422         Tradition Hall         84,012         328         30,014         310,013         31,013         32,017         5         402         Pointer Hall         84,012         33,234         73           0033         Building         12,319         017         1         402         Pointer Hall         32,934         73         32,934         73         32,934         73         32,934         73         32,934         73         33,932,94         73         33,932         73         34,933         110,932         144,941         144,944         148												
0225         Morgenery         94/628         219         0268         Garc Control Booth-Unix, Cr.C.         51         1         421         Widewood Halle 2         80,103         318           0226         Morgenery         94/628         27         0260         Akew Sudent Life, Center         40,20         276,607         414         422         Defentif Hall Vast         88,751         332           0208         Toggen Building         44,912         278,73         45         029         Haranbox Swate Facility         1,423         Defentif Hall Vast         88,751         332           0203         Law, Roberts Hall         72,844         129         0758         Barkstop, Tandhörn Stark, Stark Markstop, Markstop, Stark		0									,	
0025         Lack Center         90,90         Askew Sucker Life Center         00,94         244         1022         Traditions Hall         125,708         370           0026         Lack Center         140,90         244         022         Falamahok Storage         255         11         4123         DeGraff Hall Rwest         84,102         366           0036         Cartal Ublins Plan         73,60         15         0294         Hecht House         16,970         84         4123         Defraing Carage #3,0         Named Storage         4124         DeGraff Hall Rwest         84,102         36.           0133         Sudlike Ublins Plan         7,344         12         078         Packing Carage #3,0         4103         Halker Carage #3,0         4103         Houros, Schoalars & Fellows         40,33         138           0136         Romer Chemistry Lab         44,84         15         065         085         Schoal Aveconecritoria         4103         120         4101         140,84         76,84         4101         140,454         84         4101         140,452         410         140,455         160,452         160,452         160,452         160,453         141,451         100,550         4104         Waree Building         51,304												
0026         Lacab, Cernér         140,990         173         1264         Mabry Bakidng, 40,084         1,682         18         4025         DeCarif Hall East         87,751         332           0030         Central Ublicis Plant         23,737         45         1023         Law. Abors Hall         72,867         34           0031         Satellite Utilities Plant         73,807         55         1007         88         4027         Apha Delan Pravino         332,947         73           0031         Loffman Teaching Lab         72,944         29         978< Parking Garage 472		0										
0000         Central Ubikis Plant         234         1929         Harandos Waste Facility         237         5         4025         Derking Cange PS - St. Augusties         297,863         34           0033         Law - Roberts Hall         7,2469         15         (2024)         Hecht House         16,707         8         4027         Alpha Dehn P Pavilion         53.2.93         73.3           0035         Hoffman Teaching Lab         72,344         129         0378         Parking Gange P2 - Traditions         236,377         23         4029         Honors, Scholars & Fellows         40,505         33.2.934         73.           0036         Rogers Building (C3BH)         54,744         129         038         Stiles-Smith Tram Building         18,184         4         4031         The Clobe         42,444         158           0037         Biolog Unit 1         84,795         271         0393         Soccer/Softball Restrooms         1,122         4044         Bal's Bookstore         12,051         35           0041         Keen Building         54,197         170         039         Softball Hosto Logout         448         2         4061         Downery Chart         5,018         23.234         130         144         14404         140/40xo		0,					,					
0000       Cardral Ublikies Plant       23,737       45       0293       Lazardonz Wase, Facility       1,327       5       0204       Parking Carage, 45-Sc. Augustine       279,803       34         0031       Law, Mobers Hall       7,544       20       075       Busking, Carage, 47-W       4028       Parking Carage, 47-W       Neurosc. 51,324       739         0035       Loffman Teaching Lab       7,344       20       075       Naching, Carage, 47-W       4030       Cobarne       74,345       848         0076       Rogers Budding (CSB)       54,744       29       078       Student Services Building       4030       Cobarne Wellanses Center       176,858       818         0077       Fisher Learner Hall       84,958       201       0366       Soccer/Softhall Tecker/Scentry       348       4031       Child Development Center       16,544       75         0010       Durbury Hall       65,833       205       0388       Soccer/Softhall Tecker/Scentry       348       4040       Law Carbon Law       100,035       599       270         0041       Keener Building       26,107       71       0390       Soccer Softhall Tecker/Scentry       5,46       4000       Dorman Hall       100,305       599 <t< td=""><td></td><td></td><td></td><td></td><td></td><td></td><td>,</td><td></td><td></td><td></td><td></td><td></td></t<>							,					
		0				ĕ						
0035Satellie Utilies Plant 15,9402(a)							,			0 0 0		
0006Rogers Building (OSB) $54,794$ $259$ $0375$ Studen: Startic Fram Building $1,134$ $74$ $4031$ The Cohen $176,828$ $618$ 0078Fisher Lecture Hall $8,785$ $5108$ Studes-Startif Fram Building $10,312$ $24$ $4031$ The Cohen $24,244$ $158$ 0078Biology Uni I $80,755$ $271$ $038$ Soccert/Softhall Restrooms $10,12$ $24$ $4043$ Bills Posobstore $12,025$ $34$ 0040Daxbury Hall $65,833$ $205$ $0388$ Soccert/Softhall Ticker/Sccurity $348$ $2$ $4040$ Iaw School Advocacy Center $55,018$ $2237$ 0041Kcen Building $51,549$ $177$ $0590$ Soccer Pressox/Scats $777$ $6$ $4060$ Dorman Hall $102,757$ $411$ 0042Kolenska Building $26,067$ $10$ $0392$ Softhall Home Dugout $448$ $2$ $4062$ Azalex Hall $102,75$ $411$ 0045Saley Hall $22,775$ $631$ $0393$ Softhall Noiters Dugout $448$ $2$ $4062$ Azalex Hall $102,75$ $411$ 0046Saley Hall $122,717$ $631$ $993$ Sotthall Home Dugout $448$ $2$ $4062$ Azalex Hall $12,75$ $411$ 0047Law Rotunda $20,273$ $58$ $943$ Marefer Antrace Annex $1,78$ $4076$ Marinetance Ga Purpus $90,11$ 0046Law Rotunda $20,273$ $58$ $945$ $945$ <td< td=""><td>0033</td><td>Satellite Utilities Plant 1</td><td>5,940</td><td>2</td><td>0375</td><td>Bus Stop - Academic Way</td><td>271</td><td>1</td><td>4028</td><td>1</td><td>332,934</td><td>73</td></td<>	0033	Satellite Utilities Plant 1	5,940	2	0375	Bus Stop - Academic Way	271	1	4028	1	332,934	73
	0035	Hoffman Teaching Lab	72,344	129	0378	Parking Garage #2 - Traditions	236,577	23	4029	Honors, Scholars & Fellows	40,536	133
0039Dittmer Chemistry Lab144.881605036Soccer/Softball Concessions7.9434.03Child Development Center1.6,14730039Biology Unit I65,8332050388Soccer/Softball Ticker/Security104224034Bill's Bookstore12,005340041Lexbury Hall65,8332050388Soccer/Softball Ticker/Security344984041Waren Building36,0600242Collins Research Building51,0152170391Soccherpsbox/Sears77764042Winchester Building20,0000404Rogers Hall66,1271770391Softball Pressbox & Seating77664061Dorman Hall109,3050405Richards Building26,006510392Softball Visitors Dugout44824061Deviney Hall130,10611020404Saley Hall125,1766310393Softball Visitors Dugout44824061Deviney Hall112,037 10200404Law Rotunda20,273580431Mendenhall Maintenance Annex1,17894076Tamer Equipment Shed1,47410404Locuter Hall12,232290435Magnolin Hall112,037 10204004Maintenance Shed 21,22310405Building07,752240043Artareanic Balds6,6754079Maintenance Shed 283210405Houser Building B74,7		0 0( )			0379	Student Services Building	51,130		4030		176,828	618
0009         Biology Unit         80.795         271         038         Soccer/Softhall Restromes         1.012         2         404         Birls Bookscore         1.2005         34           0040         Duxbury Hall         65.33         205         0388         Soccer/Softhall Text/Socurity         348         2         4040         Law School Advocacy Center         35.049         2277           0041         Keen Building         35.549         170         030         Soccer Pressbox/Seats         777         6         4001         Doriman Hall         105,175         941           0444         Rogers Hall         66,127         177         1050         Soccer Pressbox/Seats         776         6         4000         Doriman Hall         105,175         941           0405         Step Hall         12,057         53         Softhall Textro Soccer         448         2         4062         Acale Hall         112,057         941         106,171         1030         1030         1020         114         4075         114         4077         Maintenance Shad         12,057         112,004         14,474         1         12,057         11         4007         Maintenance Shad         1,023         12         100         11						0						
0040Dusburry Hall65,8332050388Soccer/Softball Ticker/Security $^{+}$ 44824040Law School Advocacy Center55,1082230041Keen Buikling81,0562670389Softball Batting Cage1/46084041Warren Buikling21,5181130044Rogers Hall66,127177030Soccer Pressbox/Seats77764042Winchester Buikling21,5181130045Research Center (Jabry)55,691970302Softball Bressbox & Seating77664040Dorman Hall105,1739410046Salley Hall12,51766310393Softball Visitors Dugout44824062Azalea Hall130,1961020041Law Rounda20,273586431Ihendenhall Mintenance Annex1,17894076Tannere Gaipment Shed1,47410049Dodd Lecture Hall12,61894004043Tatere (Fine Arts) Annex15,805784078Maintenance Shed 178010055Korene Buikling74,7052244043Marriage And Family Clnic2,362154088Greice Failty96,131270070Parking Garage #1 - Woodward30,4221140454Howser Tickeric Aconcession3,177174091Parchice Fields Tower3,612710074Lands Hall10,6353830458Howser Tickeric Aconcession1,472		2								1		
0041Keen building81,0562670389Softhall Barting Cage14,46084041Warren Building36,0602270042Collins Research Building53,5491370300Soccer Pressbox/Seats77764061Dorman Hall109,0509590044Rogers Hall66,1271770301Softball Home Dugout44824061Dorman Hall109,0509590045Richards Building25,076310392Softball Home Dugout44824061Deviney Hall103,016 10120046Saley Hall12,5176310393Softball Wistors Dugout44824062Aralea Hall112,047 10200047Law Research Center (Library)56,891970394Starros Center1,178949476Tanner Equipment Shed1,47410049Dodd Lecture Hall12,529290435Bus Stop - Chiefran Way27114077Maintenance Shed 178010052Rooverta Building17,5202460437EA.P. Facility3,88264079Maintenance Shed 283210054Losewright Music Building17,5202460438Art Taching Labs6,675244008Maintenance Shed 21,82310055Carother Building3,2331710454Horser Taching Labs2,46214099Donlap Practice Faidity9,413270070 <td></td> <td>,</td> <td></td>											,	
0042Collins Research Building53,5491370390Socce Pressbox/Sats77764062Winchester Building21,5181130044Rogers Hall66,1271770391Softball Pressbox & Scating77664060Dorman Hall109,3059590045Richards Building26,060510392Softball Visitors Dugout44824062Azalea Hall109,3059590046Salley Hall125,1766310393Softball Visitors Dugout44824062Azalea Hall1130,19610120048Law Rotunda20,273580431Mendenhall Maintenance Annex1,17894076Tanner Equipment Shed1,47410049Dodd Lectrare Hall12,252290435Bus Stop - Chieftan Way27114077Maintenance Shed 178010055Stone Building74,7052240437E.A.P. Facility3,382364079Maintenance Shed 283210055Carothers Hall68,2213010443Marriage And Family Clinic2,362154080Maintenance Shed 212,3210055Carothers Hall68,2213010443Marriage And Family Clinic2,362154089Maintenance Shed 296,31170076Parking Ganage #1-Woodward30,4211400456Howser Fickek Scalea1,1771410010,1121414		2								5		
0044Rogers Hall66,127(77)(391)Softball Pressbox & Seating77664000Dorman Hall100,3059590045Richards Building26,060510392Softball Visitors Dugout44824061Deviney Hall105,1739410046Saley Hall125,1766310393Softball Visitors Dugout44824062Azalea Hall130,105 10120047Law Research Center (Library)56,891970394Stavros Center5,526394063Magnola Hall112,63710200048Law Rounda22,273580431Menchahll Maintenance Annex1,17894076Maintenance Gas Pumps90010050Stone Building B74,7052240435Fheatre (Fine Arts) Annex15,376784078Maintenance Shed 178010051Carothers Hall68,2213010443Harrage And Family Chric2,362154080Kaintenance Shed 31,02310055Carothers Hall68,2213044456Howser Ticker & Concession3,77174007Practice Fields Tower3610071Landis I fall06,8533830458Howser Brating Tunnel9,3991410Psychology-COM Utility Bldg,79410072Longmire Building39,2331710457Howser Brating Tunnel9,3991410Psychology-COM Utility Bldg,7		0				0 0				ē		
0045         Richards Building         26,060         51         0322         Softball Home Dugout         448         2         4061         Deviney Hall         105,173         941           0046         Salley Hall         125,176         631         033         Softball Visitors Dugout         448         2         4062         Azalea Hall         130,196         1012           0047         Law Rotunda         20,273         58         0431         Mendenhall Maintenance Anex         1,178         9         4076         Tanner Equipment Shed         1,474         1           0040         Lodd Lecture Hall         21,232         20         0435         Bus Stop - Chiefran Way         71         1         4076         Tanner Equipment Shed         1,474         1           0051         Stone Building         74,705         224         0435         Eachip Habins         6,75         24         4079         Maintenance Shed 1         78.3         1           0052         Carothers Hall         68,221         0043         Marriage And Family Chinic         2,362         15         4088         Airier Anes         16.3         1.3         2           0072         Longmire Building         304,921         134         045		0								0	,	
0046Salley Hall125,1766310393Softball Visitors Dugout44824062Azalea Hall130,196112,63710200047Law Research Center (Library)56,891970394Sawros Center5,26394063Magnolia Hall112,63710200048Law Research Center (Library)56,891970394Sawros Center5,26394063Magnolia Hall112,63710200048Law Rotunda12,329290435Bus Stop - Chieftan Way27114077Maintenance Shed 178010050Stone Building17,4702240437E.A.P. Facility3,382364078Maintenance Shed 283210051Korethes Hall107,3202860438Art Teaching Labs6,675244088Civic Cr. Bat House1510055Corthesr Hall107,3202860434Art Teaching Labs6,675214090Dunlap Practice Facility96,131270070Parking Garage #1 - Woodward304,9211340456Howser Ticnel Aservices14,575214090Dunlap Practice Fields Tower3610072Longirie Building30,2331711045Howser Batting Tunnel9,39914104Psychology-COM Utility Bldg.7410074Landis Hall106,8353860459Howser Morin Garage39914104Psychology-COM Utility Bldg. <t< td=""><td></td><td>0</td><td></td><td></td><td></td><td>0</td><td></td><td></td><td></td><td></td><td>,</td><td></td></t<>		0				0					,	
0047Law Research Center (Library)56,891970394Stavros Center5,526394063Magnolia Hall112,63710200048Law Rotunda20,273580431Mendenhall Maintenance Annex1,17894076Tanner Equipment Shed1,47410049Dodd Lecture Hall23,229200435Bus Stop - Chieffan Way27114107Maintenance Shed 178010050Stone Building126,1894600436Theatre (Fine Arts) Annex15,805784078Maintenance Shed 283210051Housewright Music Building107,3202860438Art Teaching Labs6,675244080Maintenance Shed 283210055Carothers Hall68,2213010443Matriage And Family Clinic2,362154088Gvic Ctr. Bat House1510075Peppee Building43,1211200454Library Technical Services1,475214090Dunlap Practice Faility96,131270070Parking Garage #1 - Woodward304,9211346456Howser Grounds Maintenance1,49234114Kemper Lab (OGZEB)2,576140074Landis Hall106,8353830458Howser Grounds Maintenance1,49234114Kemper Lab (OGZEB)2,576140075McCollum Hall87,573459Howser North Gare2,614109Vending Hut - Unio		U U				ē				5	,	
0049         Dodd Lecture Hall         12,329         29         0435         Bus Stop - Chieftan Way         271         1         4077         Maintenance Gas Pumps         900         1           0050         Stone Building         126,189         400         0436         Theatre (Fine Arts) Annex         15,805         78         4078         Maintenance Shed 1         780         1           0051         Roverta Building B         74,705         224         0437         E.A.P. Facility         3,382         36         4079         Maintenance Shed 2         832         1           0055         Carothers Hall         68,221         301         0443         Marriage And Family Chiic         2,362         15         4088         Civic Cr. Bat House         15         1           0070         Parking Garage #1 - Woodward         30,4921         134         0456         Howser Ticket & Concession         3,177         17         4001         Parctice Fields Tower         36         1           0072         Longmire Building         39,233         171         10457         Howser Moreads Maintenance         1,492         3114         Kernper Lab (GZEB)         2,576         14           0075         McCollum Hall         87,574	0047	5	56,891	97		~	5,526	39			112,6371	020
0050Stone Building126,1894600436Theatre (Fine Arts) Annex15,805784078Maintenance Shed 178010052Roverta Building B74,7052240437E.A.P. Facility3,382364079Maintenance Shed 283210054Houssernight Music Building107,3202240443Art Teaching Labs6,675244080Maintenance Shed 17.837.80055Carothers Hall68,2213010443Marriage And Family Clinic2,362154098Civic Cr. Bat House1510070Parking Garage #1 - Woodward304,9211340456Howser Ticket & Concession3,177174091Practice Field's Tower3610072Longmire Building39,2331710457Howser Grounds Maintenance1,49234114Kemper Lab (OGZEB)2,576140074Landis Hall106,8353830458Howser Grounds Maintenance1,49234114Kemper Lab (OGZEB)2,576140075McCollum Hall26,2761020465Alumni Center Facility20,904744109Vending Hut - Union32020076Maneehall Building A84,663206467The Lab - Building A5,871204193Kiosk - Murphree & Call13110078Mendenhall Building B17,523440467The Lab - Building B2,91474225<	0048	Law Rotunda	20,273	58	0431	Mendenhall Maintenance Annex	1,178	9	4076	0	1,474	1
0052Roverta Building B74,7052240437E.A.P. Facility3,382364079Maintenance Shed 283210054Housewright Musie Building107,3202860438Art Teaching Labs $6,675$ 244080Maintenance Shed 31,02310055Carothers Hall68,2213010444Marriage And Family Clinic2,362154088Civic Cr. Bat House1510057Pepper Building43,1211200454Library Technical Services14,575214090Dunlap Practice Fields Tower3610070Parking Garage #1 - Woodward304,9211340456Howser Tickte & Concession3,177174091Practice Fields Tower3610074Landis Hall106,8353830458Howser Grounds Maintenance1,49234114Kemper Lab (OGZEB)2,576140075McCollum Hall87,5745930459Howser North Gate26514130Wellness Parking Booth2610076Tanner Hall26,2760120466Alumni Center Facility20,04744190Vending Hut - Chieftan Way17320077Mendenhall Building A84,6632060467FDLE Mail Facility11,152134191Vending Hut - Chieftan Way17320078Speicher Tennis Center10,29440469Postal and Receiving14,532244192<	0049	Dodd Lecture Hall	12,329	29	0435	Bus Stop - Chieftan Way	271	1	4077	Maintenance Gas Pumps	900	1
0054Housewright Music Building107,3202860438Art Teaching Labs $6,675$ 244080Maintenance Shed 31,02310055Carothers Hall68,2213010443Marriage And Family Clinic2,362154088Civic Ctr. Bat House1510070Parking Garage #1 - Woodward304,9211340456Howser Ticket & Concession3,177174090Dunlap Practice Fields Tower3610072Longmire Building39,2331710457Howser Ticket & Concession3,17717410Psychology-COM Utility Bdg.79410074Landis Hall106,8353830458Howser Grounds Maintenance1,49234114Kemper Lab (OGZEB)2,576140075McCollum Hall87,5745930459Howser North Gate26511400Vending Hut - Union32020076Tanner Hall26,2761020465Alumni Center Facility20,940744190Vending Hut - Salley73430075Menchahl Building A84,663200470The Lab - Building A5,871204192Vending Hut - Salley73430076Speicher Tennis Center10,290260470The Lab - Building B2,91474223Garnet-N-Go1,80690077Speicher Tennis Center10,290260470The Lab - Building B2,91474223 <td>0050</td> <td>ē</td> <td></td> <td></td> <td></td> <td>· · · · · · · · · · · · · · · · · · ·</td> <td>15,805</td> <td></td> <td></td> <td></td> <td>780</td> <td></td>	0050	ē				· · · · · · · · · · · · · · · · · · ·	15,805				780	
0055Carothers Hall68,2213010443Marriage And Family Clinic2,362154088Civic Ctr. Bat House1510057Pepper Building43,1211200454Library Technical Services14,575214000Dunlap Practice Facility96,131270070Parking Garage #1 - Woodward304,9211340456Howser Ticket & Concession3,177174001Practice Fields Tower3610072Longmire Building39,2331710457Howser Batting Tunnel9,39914104Psychology-COM Utility Bldg.79410074Landis Hall106,8353830458Howser Grounds Maintenance1,49234114Kemper Lab (OGZEB)2,576140075McCollum Hall87,5745930459Howser North Gate26514130Wenling Hut - Union32020076Tanner Hall26,2761020465Alurni Center Facility20,940744190Vending Hut - Chieftan Way17320077Mendenhall Building A84,6632060467FDLE Mail Facility11,152134191Vending Hut - Chieftan Way17320078Mendenhall Building B7,523440469Postal and Receiving14,532244192Vending Hut - Saley73430078Seicher Tennis Center10,293200471The Lab - Building B2,9147 <td></td> <td>ē</td> <td></td> <td></td> <td></td> <td>2</td> <td></td> <td></td> <td></td> <td></td> <td></td> <td></td>		ē				2						
0057Pepper Building43,1211200454Library Technical Services14,575214000Dunlap Practice Facility96,131270070Parking Garage #1 - Woodward304,9211340456Howser Ticket & Concession3,177174019Practice Fields Tower3610072Longmire Building39,2331710457Howser Ticket & Concession3,177174019Psychology-COM Utility Bldg.79410074Landis Hall106,8353830458Howser Grounds Maintenance1,49234114Kemper Lab (OGZEB)2,576140075McCollum Hall87,5745930459Howser Korth Gate26514130Welness Parking Booth2610076Tanner Hall26,2761020465Alumni Center Facility11,152134191Vending Hut - Chieftan Way17320076Mendenhall Building A84,6632060467FDLE Mail Facility11,152134192Vending Hut - Chieftan Way17320076Speicher Tennis Center10,290260470The Lab - Building A5,871204193Kiosk - Auphree & Call13110086Pearl Tyner Welcome Center4,739320476State Starage Warehouse6,872214225Bus Stop - University Center94210089Kuersteiner Music Building91,8894040478Master Craftsma		0 0				0					,	
0070Parking Garage #1 - Woodward304,9211340456Howser Ticket & Concession $3,177$ 174091Practice Fields Tower3610072Longmire Building39,2331710457Howser Ticket & Concession $3,177$ 174091Practice Fields Tower3610074Landis Hall106,8353830458Howser Batting Tunnel $9,399$ 14104Psychology-COM Utility Bldg.79410075McCollum Hall87,5745930459Howser North Gate26514130Welness Parking Booth2610076Tanner Hall26,2761020465Alumi Center Facility20,940744190Vending Hut - Union32020077Mendenhall Building A84,6632060467FDLE Mail Facility11,152134191Vending Hut - Chieftan Way17320078Mendenhall Building B17,523440469Postal and Receiving14,532244192Vending Hut - Salley73430078Speicher Tennis Center10,290260470The Lab - Building A5,871204193Kiosk - Murphree & Call13110085Cawthon Hall93,9873200471The Lab - Building B2,91474223Garnet-N-Go1,80690091Meintesh Track & Field Bldg21,2111060480Motor Pool Gas Pumps Cover1,036142												
0072Longmire Building39,2331710457Howser Batting Tunnel9,39914104Psychology-COM Utility Bldg.79410074Landis Hall106,8353830458Howser Grounds Maintenance1,49234114Kemper Lab (OGZEB)2,576140075McCollum Hall87,5745930459Howser North Gate26514130Wellness Parking Booth2610076Tanner Hall26,2761020465Alumni Center Facility20,940744190Vending Hut - Union32020077Mendenhall Building A84,6632060467FDLE Mail Facility11,152134191Vending Hut - Chieftan Way17320078Mendenhall Building B17,523440469Postal and Receiving14,532244192Vending Hut - Salley73430079Speicher Tennis Center10,2902200470The Lab - Building B2,91474223Garnet-N-Go1,80690085Cawthon Hall93,9873200471The Lab - Building B2,91474223Garnet-N-Go1,80690098Kuersteiner Music Building91,8894040478Master Cafisman Studio5,393224240Whitcomb Facility (Band)1,34730100Campbell Stadium592,3205140480Motor Pool Gas Pumps Cover1,03614242Campus Garden			,							1	,	
0074Landis Hall106,8353830458Howser Grounds Maintenance $1,492$ 34114Kemper Lab (OGZEB)2,576140075McCollum Hall87,5745930459Howser North Gate26514130Welness Parking Booth2610076Tanner Hall26,2761020465Alumni Center Facility20,940744190Vending Hut - Union32020077Mendenhall Building A84,6632060467FDLE Mail Facility11,152134191Vending Hut - Chieftan Way17320078Mendenhall Building B17,523440469Postal and Receiving14,532244192Vending Hut - Salley73430079Speicher Tennis Center10,290260470The Lab - Building B2,91474223Garnet-N-Go1,80690085Cawthon Hall93,9873200471The Lab - Building B2,91474223Garnet-N-Go1,80690086Pearl Tyner Welcome Center4,739320476State Storage Warehouse16,872214225Bus Stop - University Center94210091Mcintosh Track & Field Bldg.21,2311060480Motor Pool Gas Pumps Cover1,03614241Campus Garden Shed6510100Campbell Stadium592,3205140486MLT rack Restrooms1,85254249Zone 3 Maintena												
0075McCollum Hall $87,574$ $593$ $0459$ Howser North Gate $265$ $1$ $4130$ Wellness Parking Booth $26$ $1$ 0076Tanner Hall $26,276$ $102$ $0465$ Alumni Center Facility $20,940$ $74$ $4190$ Vending Hut - Union $320$ $2$ 0077Mendenhall Building A $84,663$ $206$ $0467$ FDLE Mail Facility $11,152$ $13$ $4191$ Vending Hut - Chieftan Way $173$ $2$ 0078Mendenhall Building B $17,523$ $44$ $0469$ Postal and Receiving $14,532$ $24$ $4192$ Vending Hut - Salley $734$ $3$ 0079Speicher Tennis Center $10,290$ $26$ $0470$ The Lab - Building A $5,871$ $20$ $4193$ Kiosk - Murphree & Call $131$ $1$ 0085Cawthon Hall $93,987$ $320$ $0471$ The Lab - Building B $2,914$ $7$ $4225$ Bus Stop - University Center $942$ $1$ 0086Pearl Tyner Welcome Center $4,739$ $32$ $0476$ State Storage Warehouse $16,872$ $21$ $4225$ Bus Stop - University Center $942$ $1$ 0089Kuersteiner Music Building $91,889$ $404$ $0478$ Master Craftsman Studio $5,393$ $22$ $4240$ Whitcomb Facility (Band) $1,347$ $3$ 0091Mcintosh Track & Field Bldg. $21,231$ $106$ $0480$ Motor Pool Gas Pumps Cover $1,036$ $1$ $4241$ Campus Garden Shed $65$ </td <td></td> <td>0 0</td> <td></td> <td></td> <td></td> <td>8</td> <td></td> <td></td> <td></td> <td>,</td> <td></td> <td></td>		0 0				8				,		
0076Tanner Hall26,2761020465Alumni Center Facility20,940744190Vending Hut - Union32020077Mendenhall Building A84,6632060467FDLE Mail Facility11,152134191Vending Hut - Chieftan Way17320078Mendenhall Building B17,523440469Postal and Receiving14,532244192Vending Hut - Salley73430079Speicher Tennis Center10,290260470The Lab - Building B2,91474223Garnet-N-Go1,80690085Cawthon Hall93,9873200471The Lab - Building B2,91474225Bus No												
0078Mendenhall Building B17,523440469Postal and Receiving14,532244192Vending Hut - Salley73430079Speicher Tennis Center10,290260470The Lab - Building A5,871204193Kiosk - Murphree & Call13110085Cawthon Hall93,9873200471The Lab - Building B2,91474223Garnet-N-Go1,80690086Pearl Tyner Welcome Center4,739320476State Storage Warehouse16,872214225Bus Stop - University Center94210089Kuersteiner Music Building91,889400478Master Craftsman Studio5,393224240Whitcomb Facility (Band)1,47730091Mcintosh Track & Field Bldg.21,2311060480Motor Pool Gas Pumps Cover1,03614241Campus Garden Shed6510100Campbell Stadium592,3205140485Bus Stop - Stadium Dr96214242Campus Garden Pavilion55110113Carraway Building41,4281110486M.L.Track Restrooms1,85254249Zone 3 Maintenance Storage23010114Engineering Lab Building9,476360488Seminole Café Restaurant19,055344255Lewis-Greene House3,355170115Howser Stadium75,7881450490Warehouse 3 - Labor & Const.								74				
0079Speicher Tennis Center10,290260470The Lab - Building A5,871204193Kiosk - Murphree & Call13110085Cawthon Hall93,9873200471The Lab - Building B2,91474223Garnet-N-Go1,80690086Pearl Tyner Welcome Center4,739320476State Storage Warehouse16,872214225Bus Stop - University Center94210089Kuersteiner Music Building91,8894040478Master Craftsman Studio5,393224240Whitcomb Facility (Band)1,34730091Mcintosh Track & Field Bldg.21,2311060480Motor Pool Gas Pumps Cover1,03614241Campus Garden Shed6510100Campbell Stadium592,3205140485Bus Stop - Stadium Dr96214242Campus Garden Pavilion55110113Carraway Building9,476360488Seminole Café Restaurant19,055344255Lewis-Greene House3,355170115Howser Stadium75,7881450490Warehouse 3 - Labor & Const.13,452154385Soccer & Softball Storage Facility12010117Haskin Circus Complex6,072150495Ragans Hall 1 (A)52,5152984392Softball Shade Structure4,67310120Track Storage & Restrooms1,15380496Ragans Hall 2 (B	0077	Mendenhall Building A	84,663	206	0467	FDLE Mail Facility	11,152	13	4191	Vending Hut - Chieftan Way	173	2
0085Cawthon Hall93,9873200471The Lab - Building B2,91474223Garnet-N-Go1,80690086Pearl Tyner Welcome Center4,739320476State Storage Warehouse16,872214225Bus Stop - University Center94210089Kuersteiner Music Building91,8894040478Master Craftsman Studio5,393224240Whitcomb Facility (Band)1,34730091Mcintosh Track & Field Bldg.21,2311060480Motor Pool Gas Pumps Cover1,03614241Campus Garden Shed6510100Campbell Stadium592,3205140485Bus Stop - Stadium Dr96214242Campus Garden Pavilion55110113Carraway Building41,4281110486ML.Track Restrooms1,85254249Zone 3 Maintenance Storage23010114Engineering Lab Building9,476360488Seminole Café Restaurant19,055344255Lewis-Greene House3,355170115Howser Stadium75,7881450490Warehouse 3 - Labor & Const.13,452154386Soccer & Softball Storage Facility12010116Love Building101,1073880491Warehouse 4 - Parking Services8,280234386Soccer & Softball Storage Facility12010116Love Building10,1073880496Ragans H	0078	Mendenhall Building B		44	0469	Postal and Receiving	14,532	24	4192	Vending Hut - Salley	734	3
0086Pearl Tyner Welcome Center $4,739$ $32$ 0476State Storage Warchouse $16,872$ $21$ $4225$ Bus Stop - University Center $942$ $1$ 0089Kuersteiner Music Building $91,889$ 4040478Master Craftsman Studio $5,393$ $22$ $4240$ Whitcomb Facility (Band) $1,347$ $3$ 0091Mcintosh Track & Field Bldg. $21,231$ 1060480Motor Pool Gas Pumps Cover $1,036$ $1$ $4241$ Campus Garden Shed $65$ $1$ 0100Campbell Stadium $592,320$ 5140485Bus Stop - Stadium Dr $962$ $1$ $4242$ Campus Garden Pavilion $551$ $1$ 0113Carraway Building $41,428$ 1110486M.L.Track Restrooms $1,852$ $5$ $4249$ Zone 3 Maintenance Storage $230$ $1$ 0114Engineering Lab Building $9,476$ $36$ 0498Seminole Café Restaurant $19,055$ $34$ $4255$ Lewis-Greene House $3,355$ $17$ 0115Howser Stadium $75,788$ 1450490Warehouse $3$ - Labor & Const. $13,452$ $15$ $4386$ Soccer & Softball Storage Facility $120$ $1$ 0116Love Building $101,107$ $388$ 0491Warehouse $4$ - Parking Services $8,280$ $23$ $4386$ Soccer & Softball Storage Facility $120$ $1$ 0117Haskin Circus Complex $6,072$ 150495Ragans Hall $1(\Lambda)$ $52,515$ $298$ $4322$ Softball Shad		1				0				A A A A A A A A A A A A A A A A A A A		
0089         Kuersteiner Music Building         91,889         404         0478         Master Craftsman Studio         5,393         22         4240         Whitcomb Facility (Band)         1,347         3           0091         Mcintosh Track & Field Bldg.         21,231         106         0480         Motor Pool Gas Pumps Cover         1,036         1         4241         Campus Garden Shed         65         1           0100         Campbell Stadium         592,320         514         0485         Bus Stop - Stadium Dr         962         1         4242         Campus Garden Pavilion         551         1           0113         Carraway Building         41,428         111         0486         M.L. Track Restrooms         1,852         5         4249         Zone 3 Maintenance Storage         230         1           0114         Engineering Lab Building         9,476         36         0488         Seminole Café Restaurant         19,055         34         4255         Lewis-Greene House         3,355         17           0115         Howser Stadium         75,788         145         0490         Warehouse 4 - Parking Services         8,280         23         4386         Soccer & Softball Storage Facility         120         1           0116						0						
0091       Mcintosh Track & Field Bldg.       21,231       106       0480       Motor Pool Gas Pumps Cover       1,036       1       4241       Campus Garden Shed       65       1         0100       Campbell Stadium       592,320       514       0485       Bus Stop - Stadium Dr       962       1       4242       Campus Garden Shed       65       1         0113       Carraway Building       41,428       111       0486       M.L. Track Restrooms       1,852       5       4249       Zone 3 Maintenance Storage       230       1         0114       Engineering Lab Building       9,476       36       0488       Seminole Café Restaurant       19,055       34       4255       Lewis-Greene House       3,355       17         0115       Howser Stadium       75,788       145       0490       Warehouse 3 - Labor & Const.       13,452       15       4385       Soccer Storage Facility       120       1         0116       Love Building       101,107       388       0491       Warehouse 4 - Parking Services       8,280       23       4386       Soccer & Softball Storage Facility       120       1         0117       Haskin Circus Complex       6,072       15       0495       Ragans Hall 1 (A)       52,515		2				8						
0100Campbell Stadium592,3205140485Bus Stop - Stadium Dr96214242Campus Garden Pavilion55110113Carraway Building41,4281110486M.L.Track Restrooms1,85254249Zone 3 Maintenance Storage23010114Engineering Lab Building9,476360488Seminole Café Restaurant19,055344255Lewis-Greene House3,355170115Howser Stadium75,7881450490Warehouse 3 - Labor & Const.13,452154385Soccer Storage Facility12010116Love Building101,1073880491Warehouse 4 - Parking Services8,280234386Soccer & Softball Storage Facility12010117Haskin Circus Complex6,072150495Ragans Hall 1 (A)52,5152984392Softball Shade Structure4,67310120Track Storage & Restrooms1,15380496Ragans Hall 2 (B)50,3622464433Black Student Union7,248360121Harpe-Johnson Building20,595810497Ragans Hall 3 (C)51,4622934446Westside Courts Pavilion1,57440122Track Press Box and Bleachers25730498Ragans Hall 4 (D)52,5122954490Labor & Construction Storage6761		8										
0113       Carraway Building       41,428       111       0486       M.L.Track Restrooms       1,852       5       4249       Zone 3 Maintenance Storage       230       1         0114       Engineering Lab Building       9,476       36       0488       Seminole Café Restaurant       19,055       34       4255       Lewis-Greene House       3,355       17         0115       Howser Stadium       75,788       145       0490       Warehouse 3 - Labor & Const.       13,452       15       4385       Soccer Storage Facility       120       1         0116       Love Building       101,107       388       0491       Warehouse 4 - Parking Services       8,280       23       4386       Soccer & Softball Storage Facility       120       1         0117       Haskin Circus Complex       6,072       15       0495       Ragans Hall 1 (A)       52,515       298       4392       Softball Shade Structure       4,673       1         0120       Track Storage & Restrooms       1,153       8       0496       Ragans Hall 2 (B)       50,362       246       4433       Black Student Union       7,248       36         0121       Harpe-Johnson Building       20,595       81       0497       Ragans Hall 3 (C)       51,462						1				1		
0114         Engineering Lab Building         9,476         36         0488         Seminole Café Restaurant         19,055         34         4255         Lewis-Greene House         3,355         17           0115         Howser Stadium         75,788         145         0490         Warehouse 3 - Labor & Const.         13,452         15         4385         Soccer Storage Facility         120         1           0116         Love Building         101,107         388         0491         Warehouse 4 - Parking Services         8,280         23         4386         Soccer & Softball Storage Facility         120         1           0117         Haskin Circus Complex         6,072         15         0495         Ragans Hall 1 (A)         52,515         298         4392         Softball Shade Structure         4,673         1           0120         Track Storage & Restrooms         1,153         8         0496         Ragans Hall 2 (B)         50,362         246         4433         Black Student Union         7,248         36           0121         Harpe-Johnson Building         20,595         81         0497         Ragans Hall 3 (C)         51,462         293         4446         Westside Courts Pavilion         1,574         4           0122		*				1				1		
0115       Howser Stadium       75,78       145       0490       Warehouse 3 - Labor & Const.       13,452       15       4385       Soccer Storage Facility       120       1         0116       Love Building       101,107       388       0491       Warehouse 4 - Parking Services       8,280       23       4386       Soccer & Softball Storage Facility       120       1         0117       Haskin Circus Complex       6,072       15       0495       Ragans Hall 1 (A)       52,515       298       4392       Softball Shade Structure       4,673       1         0120       Track Storage & Restrooms       1,153       8       0496       Ragans Hall 2 (B)       50,362       246       4433       Black Student Union       7,248       36         0121       Harpe-Johnson Building       20,595       81       0497       Ragans Hall 3 (C)       51,462       293       4446       Westside Courts Pavilion       1,574       4         0122       Track Press Box and Bleachers       257       3       0498       Ragans Hall 4 (D)       52,512       295       4490       Labor & Construction Storage       676       1		, 0								0		
0116         Love Building         101,107         388         0491         Warehouse 4 - Parking Services         8,280         23         4386         Soccer & Softball Storage Facility         120         1           0117         Haskin Circus Complex         6,072         15         0495         Ragans Hall 1 (A)         52,515         298         4392         Softball Shade Structure         4,673         1           0120         Track Storage & Restrooms         1,153         8         0496         Ragans Hall 2 (B)         50,362         246         4433         Black Student Union         7,248         36           0121         Harpe-Johnson Building         20,595         81         0497         Ragans Hall 3 (C)         51,462         293         4446         Westside Courts Pavilion         1,574         4           0122         Track Press Box and Bleachers         257         3         0498         Ragans Hall 4 (D)         52,512         295         4490         Labor & Construction Storage         676         1												
0117         Haskin Circus Complex         6,072         15         0495         Ragans Hall 1 (A)         52,515         298         4392         Softball Shade Structure         4,673         1           0120         Track Storage & Restrooms         1,153         8         0496         Ragans Hall 2 (B)         50,362         246         4433         Black Student Union         7,248         36           0121         Harpe-Johnson Building         20,595         81         0497         Ragans Hall 3 (C)         51,462         293         4446         Westside Courts Pavilion         1,574         4           0122         Track Press Box and Bleachers         257         3         0498         Ragans Hall 4 (D)         52,512         295         4490         Labor & Construction Storage         676         1												
0120         Track Storage & Restrooms         1,153         8         0496         Ragans Hall 2 (B)         50,362         246         4433         Black Student Union         7,248         36           0121         Harpe-Johnson Building         20,595         81         0497         Ragans Hall 3 (C)         51,462         293         4446         Westside Courts Pavilion         1,574         4           0122         Track Press Box and Bleachers         257         3         0498         Ragans Hall 4 (D)         52,512         295         4490         Labor & Construction Storage         676         1		ě				0				÷ .		
0121         Harpe-Johnson Building         20,595         81         0497         Ragans Hall 3 (C)         51,462         293         4446         Westside Courts Pavilion         1,574         4           0122         Track Press Box and Bleachers         257         3         0498         Ragans Hall 4 (D)         52,512         295         4440         Labor & Construction Storage         676         1		r -				0						
	0121	0	20,595	81		0						
0132         Tully Gym         91,893         179         0499         Heritage Tower         4         1         4501         Recycling Ctr Bldg. 1         19,555         29							52,512	295	4490	Labor & Construction Storage		
	0132	Tully Gym	91,893	179	0499	Heritage Tower	4	1	4501	Recycling Ctr Bldg. 1	19,555	29

## FSU Buildings - Gross Square Feet and Number of Rooms

<b>Code</b> 4502	Building Name Recycling Ctr Bldg. 2	<b>Sq. Ft.</b> 4,682	<b>Rms</b> 27		e <b>Building Name</b> Public Broadcast Center	<b>Sq. Ft.</b> 53,013	<b>Rms</b> 169	ē .		<b>lms</b> 17
4503	Recycling Ctr Bldg. 3	2,551	8		Opera Scene Shop	7,355	6	· · · · · · · · · · · · · · · · · · ·	600	4
4504	Recycling Ctr Bldg. 4	4,150	11		Golf Course - Restroom	149	2	1012 P.C Bland Conference Ctr. 4,2	268	10
4505	Warehouse Facilities	8,671	11		Storage Bldg Mag Lab	4,941	2	1014 P.C Admin. Services Ctr. 19,8		57
4546	Tucker Civic Center	487,359	709		Middleton Golf Center	29,725	96	1015 P.C Holley Academic Ctr. 79,5	548 2	254
1985	Osceola Duplex - Dunwoody	1,888	19		Golf Course - Maintenance	5,539	9	Site 12 – Bellevue 106,5	594 2	297
Site 2 -	- FSU Ball Marine Laboratory	32,939	157		Nursery - Grounds Greenhouse	3,145	1	4500 Carnaghi Arts Building 105,5	560 2	293
)262	Marine Lab-Graduate Office	1,338	12		Facilities Campus Support FSU Police Department Unit 3	12,845 7,157	24 28	4551 Carnaghi Arts Building A 4	421	2
)405	Marine Lab-Dorm 5	2,176	17		Alumni Village Maint. Shed	1,907	20	0 0	421	1
0406	Marine Lab-Shop-Dive Program	2,396	10		Warehouse - Property Records 1	7,051	12	4553 Carnaghi Arts Building C 1	192	1
0407	Marine Lab-Classroom/Lab	2,416	9		Warehouse - Property Records 2	6,910	2	Site 13 – Ridgeway 78,6	634 3	335
)408	Marine Lab-Main Lab Building	8,573	33		Warehouse - Housing Storage 1	7,030	8	8050 FHP Academy 43,5	564 1	117
)409 )410	Marine Lab-Dorm 1 and 2 Marine Lab-Dorm 4 and 5	1,088 750	9 8		Warehouse - Housing Storage 2	7,079	1	8051 FHP Dorm 24,1		167
)411	Marine Lab-Well House	101	1		FSU Police Department Unit 1	1,535	6			50
)412	Marine Lab-Generator Building	216	1	0330	FSU Police Department Unit 2	2,413	17	8053 Primary Health Porte-Cochere	925	1
462	Marine Lab-Admin Building	5,681	33	0364	Nursery - Screened Greenhouse	1,701	1	Site 16 – Kleman Plaza		
200	Marine Lab-Fuel Pump Canopy	276	1		Nursery - Plant Storage	2,640	1	2000 Challenger Learning Center 39,1	169	99
201	Marine Lab-Storage - SATS	61	1		Nursery - Wireshed Storage	169	1	Site 17 – FAMU/FSU Engineering 227,3	327 5	593
202	Marine Lab-Carpenter Shop	413	1		Warehouse - Weatherly Facility	4,080	3	0527 FAMU/FSU Engin. Bldg. B 99,7		281
203	Marine Lab-Flammable Storage	112	1		Nursery - Carport	370	1	0577 FAMU/FSU Engin. Bldg. A 126,6		309
2204	Marine Lab-Facilities	193	1		Golf Course - Practice Lab	1,884	6		451	1
205	Marine Lab-Marine Ops	138	1		Nursery - Bldg 2 - Purple Nursery - Bldg 3 - Fertilizer Stor	116 66	1 1	5417 Engineering - Portable 1 2	280	1
206	Marine Lab-Potable Water Chlor.	53	1		Nursery - Bldg 3 - Fertilizer Stor. Nursery - Bldg 4 - Equipment	100	1	5418 Engineering - Portable 2	200	1
208	Marine Lab-Scientific Water Well	78	1		Nursery - Office - Trailer	708	5	Site 18 – Innovation Park 882,7	776 2,6	551
209	Marine Lab-Storage, Zoological	84	1		Warehouse - Business Services	8,055	11	0022 Mag Lab - General Science 201,6		507
2210	Marine Lab-Walk-in Freezer 1	105	1		Warehouse - Surplus	6,356	1	0069 Mag Lab - DC Magnet Bldg 98,9	962	91
211	Marine Lab-Storage Grubbs	121 200	1 1		IM Fields Control Bldg.	6,321	22	0269 Mag Lab - NMR Building 29,9	941	79
212 213	Marine Lab-Sea Water Tower Marine Lab-Walk-in Freezer 2	105	1		IM Fields Maintenance Bldg.	6,950	15	0380 NW Regional Data Center 23,9		47
215	Marine Lab-Storage - Faculty	710	5	8003	IM Fields Softball Control	4,313	21	0804 I.P Sliger (Bernard F.) #1 40,5		145
216	Marine Lab-Open Air Classroom	600	1	8004	IM Fields Rec Sportsplex Bldg.	7,012	25	0813 I.P Johnson (Robert M.) 41,8		132
217	Marine Lab-Conditioned Storage	792	1	8008	Morcom Aquatics Center	8,372	38	0814 I.P Shaw (Frank) Building 42,1		130
218	Marine Lab-Storage - Sea Water	201	1		Morcom Aquatics Mech. Bldg.	2,457	6	0824 Research Foundation Bldg. A 84,3		294 104
219	Marine Lab-Boat Storage	2,084	1		Multi-Purpose Education Facil.	47,238	15	0825 Research Foundation Bldg. B 85,2	280 4 215	404 1
2220	Marine Lab-Wet Table Pavilion	369	1		WFSU-TV Transmitter Bldg	466	1		721	1
2221	Marine Lab-Bridge Hatchery GH	1,509	1		FSUPD Storage Building	823 93	1 1	0828 CAPS High-Bay Lab 2 26,7		29
Site 4 -	- Alligator Point	2,205	12		Golf Course - Storage Golf Course - Fuel Storage	93 66	1	0,	215	2
0101	Alligator Pt. – President's Cottage	2,205	12		Golf Course - Fertilizer Storage	66	1	0854 Materials Research Building 50,2		121
Sito 5	- Mission Road Station	17,026	59		Nursery - Bat House	81	1	0855 AME Building 61,7		131
)230	Mission Road - New Greenhouse	2,188	4					ě	165	8
366	Mission Road - Greenhouse	5,320	3		- Sarasota (Ringling Museum)		1,222	0860 Technology Services Building 80,2	234 4	129
0367	Mission Road - Main House	7,232	42		Ringling-Ctr Performing Arts Ringling-Art Museum	103,339	348 139	Site 19 – Gadsden County (Critchfield H	(all)	
3367	Mission Road - Aviary	960	9		Ringling-Ca'd'Zan	27,178	146	2 (	4,031	61
3368	Mission Road - Pole Barn	1,326	1		Ringling-Circus Museum	35,292	32			9
ite 7 -	- FSU Reservation	27,720	101		Ringling-Grounds Bldg.	5,871	12		<b>4,212</b> 4,150	9. 9(
)277	Rez Gate House	80	101		Ringling-Caretaker's House	2,804	13		),062	1
278	Rez Caretaker's Residence	1,143	9	9006	Ringling-North Gatehouse	814	3		,002	
279	Rez Storage - Cabin 6	591	1		Ringling-Pumphouse	639	1	Site 27 – US Forest	1.970	
280	Rez Administration Building	2,131	16	9010	Ringling-West Wing	48,089	110	0	1,869	4
281	Rez Waterfront & Operations	3,377	17	9011	Ringling-Banyan Cafe	5,298	1			318
282	Rez Conference Ctr Cabin 4	5,971	22		Ringling-Pumphouse #2	450	1	1 0 1	,	10
283	Rez Dock Cover	957	1		Ringling-Utilities Plant	6,341	6	*		11
284	Rez Recreation Building	4,014	8		Ringling-Visitor's Pavilion	54,188	149	3403 Maryland Building 33	3,914	10
285	Rez Staff Residence - Cabin 5	591	5	9020	Ringling-Tibbals Learning Ctr.	60,921	89	Site 42 – North Campus		
286	Rez Dorm - Cabin 6	1,197	4		Ringling-Johnson-Blalock Ct.	70,123	138	3801 Facility for Arts Research 26	5,498	10
287	Rez Dorm - Cabin 7	1,197	5		Ringling-Facilities Admin.	2,454	12	Site 67 – Immokalee		
288	Rez Boat House	1,640	3		Ringling-Pumphouse #3 Ringling Bolger Playspace 3 LV	56 300	1 2	2600 COM Collier (Immokalee) Clinic 39	),817	172
289	Rez Storage - Cabin 7 Rez Renegade Pavilion	591 200	1 1		Ringling-Bolger Playspace 3-LV Ringling-Bolger Playspace TP	300 100	2 1			
016	NEA NELLEVALE PAVILION		1		Ringling-Tea House	420	4	University Total Square Feet	14,663,	
	~	1 600	1			7,141	4 14	University Total Rooms	40,9	920
017	Rez Large Pole Shed	1,600		9(17)8		· , · T ·	* T			
017 018	Rez Large Pole Shed Rez Gold Pavilion	100	1		Ringling-Warehouse	004 -04	111	Compared FOLL Franklink D		
017 018 019	Rez Large Pole Shed Rez Gold Pavilion Rez Chickee	100 50	1 1	Site 10	) – PC Branch Campus	206,521	616	Source: FSU Facilities Department		
7017 7018 7019 7020	Rez Large Pole Shed Rez Gold Pavilion Rez Chickee Rez Garnet Pavilion	100 50 50	1 1 1	Site 10 1004	<b>) – PC Branch Campus</b> P.C Tractor Storage	238	1	Source: FSU Facilities Department		
7017 7018 7019 7020 7021	Rez Large Pole Shed Rez Gold Pavilion Rez Chickee Rez Garnet Pavilion Rez Covered Shed/Parking	100 50 50 120	1 1 1	Site 10 1004 1005	<b>) – PC Branch Campus</b> P.C Tractor Storage P.C Barron Bldg.	238 39,853	1 109	Source: FSU Facilities Department		
7016 7017 7018 7019 7020 7021 7022 7022	Rez Large Pole Shed Rez Gold Pavilion Rez Chickee Rez Garnet Pavilion	100 50 50	1 1 1	Site 10 1004 1005 1006	<b>) – PC Branch Campus</b> P.C Tractor Storage	238	1	Source: FSU Facilities Department		

An assignable classification is determined by functionally usable space. The standards for the categories listed are used by the Florida Board of Governors based on federal room classification standards (the Facilities Inventory and Classification Manual maintained by the National Center for Education Statistics). The table does not include residential halls.

		Class	Open	Research		
College / Department	<b>Classrooms</b>	<u>Labs</u>	Labs	<u>Labs</u>	<b>Office</b>	<u>Study</u>
College of Arts & Sciences	21,606	79,247	16,604	375,129	354,063	16,974
College of Business	444	1,355	8,747	0	50,470	1,471
College of Communication & Information	3,026	3,581	10,074	2,941	37,758	2,203
College of Criminology & Criminal Justice	1,360	0	1,847	0	16,093	0
College of Education	1,538	154	2,052	0	47,967	954
College of Engineering	16,716	25,999	8,297	34,996	43,950	6,608
College of Fine Arts	8,472	74,731	36,878	18,909	42,571	3,983
College of Health and Human Sciences	483	14,943	8,314	3,526	16,317	524
College of Law	917	354	1,471	0	43,419	34,337
College of Medicine	6,808	10,762	12,221	49,588	100,790	5,016
College of Motion Picture Arts	297	9,220	3,625	2,301	8,403	797
College of Music	4,412	28,451	20,633	3,140	19,331	15,048
College of Nursing	11,451	5,352	592	349	12,184	3,214
College of Social Sciences & Public Policy	0	1,732	1,913	1,406	35,599	763
College of Social Work	0	0	0	2,427	14,642	0
General Purpose Classrooms	267,278	52,025	694	3,892	24,877	3,301
University Libraries	753	0	3,242	524	16,067	223,631
The Graduate School	2,892	0	0	20,816	7,975	0
Athletics	482	0	1,045	217	61,888	0
Student Union/Center	0	0	0	0	4,181	0
Total	348,935	307,906	138,249	520,161	958,545	318,824

	Special	General	2	Health	Total, all
College / Department	<u>Use</u>	<u>Use</u>	<u>Support</u>	<u>Care</u>	<u>Categories</u>
College of Arts & Sciences	28,074	10,439	8,005	0	911,480
College of Business	0	6,820	0	0	32,718
College of Communication & Information	5,551	978	22	0	69,207
College of Criminology & Criminal Justice	0	530	0	0	59,631
College of Education	6,177	789	0	0	46,707
College of Engineering	2,685	306	6,754	0	34,241
College of Fine Arts	0	37,006	2,068	0	19,998
College of Health and Human Sciences	1,069	1,531	0	0	17,216
College of Law	0	6,310	0	0	86,808
College of Medicine	11,905	6,775	262	36,529	41,413
College of Motion Picture Arts	0	0	360	0	66,134
College of Music	222	46,918	1,930	0	25,003
College of Nursing	0	1,099	0	0	140,085
College of Social Sciences & Public Policy	0	0	0	0	224,618
College of Social Work	0	147	0	0	146,311
General Purpose Classrooms	79,452	56,884	0	0	240,656
University Libraries	201	1,944	562	0	488,403
The Graduate School	0	1,035	0	0	246,924
Athletics	286,656	69,700	12,221	9,375	44,002
Student Union/Center	164	38,656	1,001	, 0	441,584
Total	422,156	287,867	33,185	45,904	3,383,139

Source: FSU Facilities Department as of June 2023

## Florida State University Sites

Site			Gross	Buildings		Acres
Code	<u>County</u>	Name of Site	<u>Square Ft</u> .	Owned*	Rooms	Owned**
1	Leon	Main Campus	12,047,804	210	33,634	485.7
2	Franklin	FSU Ball Marine Laboratory	32,939	30	157	82.0
3	Leon	Cascade Lake	0	0	0	79.4
4	Franklin	Alligator Point	2,205	1	12	23.5
5	Leon	Mission Road Station	17,026	5	59	13.7
6	Leon	Plant Street	0	0	0	1.0
7	Leon	FSU Rez Lakefront Park	27,720	41	101	58.9
8	Leon	Southwest Campus	268,297	45	566	599.2
9	Sarasota	Ringling Cultural Center	548,028	21	1,222	60.9
10	Bay	Panama City Campus	206,521	10	616	25.6
12	Leon	Belle Vue	106,594	4	297	15.3
13	Leon	Ridgeway	78,634	4	335	2.8
16	Leon	Kleman Plaza (Challenger Center)	39,169	1	99	0.0
17	Leon	FAMU/FSU College of Engineering	227,327	5	593	22.2
18	Leon	Innovation Park	882,776	17	2,651	49.3
19	Gadsden	Gadsden County (Critchfield Hall)	14,031	1	61	2.0
20	Leon	Southwood (FSU Research School)	0	0	0	50.4
21	Leon	Downtown	44,212	2	91	0.2
23	Leon	Heritage Grove	0	0	0	37.6
27	Leon	WFSU TV Tower	1,869	1	4	0.3
28	Bay	Lynn Haven	0	0	0	40.0
41	Leon	Commonwealth Blvd. (NW Campus)	92,120	3	318	13.8
42	Leon	North Campus	26,498	1	104	5
67	Collier	Immokalee	39,817	1	172	9.4
80	Leon	Regional Retention Facility	0	0	0	37.3
		Total	14,703,587	403	41,092	1,715.5

\*Owned buildings includes facilities that University holds a long-term lease or managed by the University. \*\*Owned acres includes land which is leased long-term and managed by the University.

## Other Official University Academic Sites

Site Code	<u>County</u>	Name of Site	<u>Country</u>
30	Non-USA	Panama City (Panama) Study Center	Republic of Panama
31	Non-USA	Florence Study Center	Italy
32	Non-USA	London Study Center	England (UK)
33	Non-USA	Valencia Study Center	Spain
34	Non-USA	Cern International Laboratory	Switzerland
61	Volusia	Daytona Beach Regional Campus	USA
62	St. Lucie	Fort Pierce Regional Campus	USA
63	Orange	Orlando Regional Campus	USA
64	Escambia	Pensacola Regional Campus	USA
65	Sarasota	Sarasota Regional Campus	USA
66	Leon	Tallahassee Regional Campus	USA
68	Jackson	Marianna Rural Training Site	USA
69	Non-Fla	Thomasville Georgia Clinical Training Site	USA

Source: University Space Management Systems as of June 2023 Online Resource: The Florida State University Facilities' website can be accessed online at: www.facilities.fsu.edu The Center for Academic & Professional Development was established to extend the resources of the Florida State University. Housed in the Augustus B. Turnbull III Florida State Conference Center, the experienced CAPD staff support a variety of learning opportunities as they provide services to colleges, departments, and students on campus and online.

## **Professional Development and Test Preparation Courses**

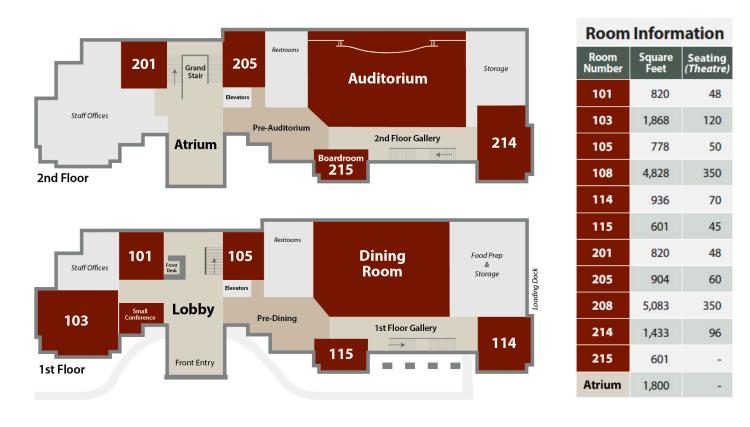
CAPD offers continuing education workshops and online courses that assist many professionals in maintaining their licenses or to stay competitive. These include courses in web design and development and a Certificate in Financial Planning, to provide the skills needed to be successful in today's work environment. The Center offers test prep courses for the GMAT, GRE and LSAT designed by a team of former standardized exam question writers and preparation experts to focus students on acceptance to graduate school.

## Academic Programs

CAPD provides academic credit courses, including part-time degree and certificate programs, for the nontraditional student and continues to identify and develop new course offerings to support lifelong learners. Courses are offered on and off campus and online. Specialized courses and teacher institutes are held each summer, including the FSU Holocaust Institute for Educators, the Orff-Schulwerk Music Teacher Education Course, and the Art Therapy Program. CAPD also coordinates the returning student scholarship for students 23 years of age or older and administers summer camps for college departments.

## Conferencing

The Augustus B. Turnbull III Florida State Conference Center, located at 555 West Pensacola Street, adjacent to FSU's five-story St. Augustine parking garage, hosts small meetings to large international conferences. Center event coordinators assist clients with planning on-site events and registration for attendees. The three-story Jacobean style Center is approximately 47,000 square feet and has 11 meeting spaces, including a 350-seat auditorium, a 280-seat dining room (with catering kitchen), an elegant atrium, 7 breakout rooms, an executive boardroom, a business meeting room, a training room, a full service video studio, and administrative offices. The Conference Center provides the latest in technology infrastructure to support on-site and off-site event presentations. In addition, recording of events through live webcasts are converted to online learning materials for training purposes. To learn more, visit at: http://learningforlife.fsu.edu.



The Florida State University Division of Student Affairs empowers and supports all students to achieve their full potential. We believe in the power of the student experience to develop graduates who positively impact the world. The Division of Student Affairs includes the following departments:

#### Campus Recreation

"Find What Moves You" with Campus Recreation. The department supports members of the FSU community in their pursuit of lifelong wellness by providing a diverse array of high-quality recreational programs, services, and facilities in the Fitness, Sports, and Outdoors realms. Access to all Campus Recreation facilities is free for students. Faculty, staff, alumni, and affiliates may purchase daily access passes or recurring memberships. Two fitness facilities, the Dr. Bobby E. Leach Center and the Fitness and Movement Clinic, offer a variety of fitness and wellness services including cardiovascular and strength training, group fitness classes, and personal training. The Leach Center also has a 16-lane, 25-yard lap pool, spa and sauna, indoor jogging track, basketball and racquetball courts. Aquatics staff provides health and safety instruction, adult and youth swim lessons, and other certification programs. The Rez: FSU's Lakefront Park and Outdoor Center is a 73-acre lakefront facility located five minutes from campus where patrons can enjoy kayaking, canoeing, sailing, or stand-up paddle boarding on Lake Bradford as well as sand volleyball, disc golf, a climbing wall, and picnic pavilions. The FSU Challenge Program facilitates teambuilding and leadership development at the high and low challenge (ropes) courses. Outdoor Pursuits facilitates outdoor adventure trips around the region including backpacking, kayaking, climbing, mountain biking, and paddling. Students can play to win or play for fun in over 40 intramural (IM) sports leagues and events each year. Nearly 2,000 students participate in one of over 30 sport clubs that provide various instructional, recreational, and competitive opportunities for the more dedicated athlete. Students can also enjoy pick-up games anytime at FSU's award-winning Rec SportsPlex outdoor sports facility, the Main Campus Fields, and Westside Courts. (https://campusrec.fsu.edu)

#### The Career Center

The Florida State University Career Center provides students and alumni with the resources and services necessary to design successful careers. With career advising, workshops, mock interviews, embedded career liaisons, recognition programs, and more, The Career Center is the go-to career resource on FSU's campus. Students and alumni can receive help with choosing a major, researching occupations, identifying opportunities, and developing job search strategies. The Career Center offers a one-to-three-credit-hour course, SDS 3340 Introduction to Career Development, that provides students with resources to help make a successful transition to their next step. The Career Center also provides a zero-credit course, SDS 3802 Experiential Learning, that allows students to document career experiences on their transcript or receive a certificate. Through more than twenty career fairs annually and the ProfessioNole Mentors program, The Career Center connects students with potential employers and a powerful network of Florida State alumni and friends of the University from across the country. Students and alumni also have exclusive access to The Career Center's career database, NoleNetwork, where they can apply for internships, part-time jobs, volunteer opportunities, full-time jobs, and discover other career events and opportunities. ProfessioNole Pathways allows students to earn digital badges by completing skill-based trainings and experiences addressing the nine key career competencies as defined by FSU. Students can also make themselves more marketable to employers or graduate programs by participating in the Garnet & Gold Scholar Society, a unique program that facilitates involvement and recognizes engaged, well-rounded students who excel within and beyond the classroom. (https://www.career.fsu.edu)

#### Center for Academic Retention & Enhancement

Florida State University and the Center for Academic Retention and Enhancement (CARE) provides first-generation and other students traditionally underrepresented in higher education with services to promote their academic success, retention, and timely graduation, including general education courses, academic advising, college life coaching, financial aid and literacy advising, tutoring, a computer lab, peer mentoring, and cultural enrichment activities. CARE's Summer Bridge Program incorporates intensive academic and social orientation to FSU during the first summer semester followed by yearly academic support and engagement that introduces the responsibilities and opportunities of college life and prepares students for personal and professional success. CARE's QUEST Scholars Program invests in student success by connecting students to academic and engagement resources provided within CARE to help enrich the college experience. The FGEN Noles Living-Learning Community provides pathways to academic and professional success for first-generation college students from all majors with support from faculty director and staff. Student Support Services (SSS) and Student Support Services-STEM (SSS-STEM) provide qualified students additional tutoring, workshops, and post-graduation planning activities. The Unconquered Scholars Program offers supplemental academic and engagement support activities for students have access to supportive peers and faculty to assist in navigating their college experience. The Renaissance MAN initiative, a multi-tiered approach to assisting men of color at FSU, focuses on goal attainment, holistic development, and college completion. The Upward Bound Program serves Gadsden County High School students from low socio-economic backgrounds, offering educational activities, access to technology, college tours, and participation stipends. (https://care.fsu.edu)

#### Center for Global Engagement

The Center for Global Engagement (CGE) facilitates international diversity, fosters global understanding and awareness, and enhances internationalization efforts throughout the FSU community. The CGE provides immigration services and ongoing support to over 2,500 international students and family members, as well as to over 150 international scholars and faculty. The CGE offers certificate programs designed to help develop a more interculturally competent campus community. The Global Citizenship Certificate prepares undergraduate students for today's global society through a combination of academic classes and co-curricular activities, and the Global Partner Certificate provides FSU's faculty and staff with the opportunity increase their intercultural competence by attending a series of workshops and intercultural events. The CGE also offers many enriching co-curricular opportunities for all FSU students to explore other cultures and current global issues. The CGE collaborates with Academic Affairs on two signature programs that increase international diversity and international study opportunities. FSU's Global Exchange Program provides students with the opportunity to study at one of over 45 international partner universities around the world and allows students from our partner universities to study at FSU for one or two semesters. The Special Academic Program serves as a feeder program to FSU's Graduate School for students from multiple universities in China who study for two semesters as non-degree students and then apply to FSU graduate programs. (https://cge.fsu.edu)

#### Center for Leadership & Social Change

The center's mission—to transform lives through identity development, leadership education, and community engagement—is woven throughout our work. We encourage students to learn, serve, and transform themselves and the world around them through a wide range of programming opportunities. The center, through two offices, provides education and development programs for students of all levels. The Office of Community-Rooted Engagement, focused on student leadership development and responsible community engagement, hosts experiences such as Leadership LOGIC, LeaderShape, and the Women's Leadership Institute. This office also serves as an outlet to engage in community action through initiatives such as EngageTLH service trips, PeaceJam Southeast, and the Moellership Program's summer of service around the globe. The Office of Representation, Inclusion & Student Equity is devoted to student diversity, equity and inclusion initiatives, including conferences, training, and cultural heritage celebrations. These include programs such as Multicultural Leadership Summit, Social Change Peer Educators, and the Social Justice Living Learning Community. This office is also home to the university's identity-based cultural agencies. With more than 30 programs across both offices, the Center provides opportunities for any schedule, ranging from low commitment of a few hours to long-term commitment of a semester, a year, or up to four years. (https://thecenter.fsu.edu)

#### Counseling & Psychological Services

Counseling & Psychological Services (CAPS), a department in the Division of Student Affairs, provides counseling services and programs to help students resolve psychological issues and personal concerns that interfere with academic progress, social development, and emotional well-being. Our goal is to help students function to the best of their abilities and make the most of their years at FSU. Because student fees cover these services, there is no out-of-pocket expense for any visit for all currently enrolled FSU Students. CAPS services are provided by licensed psychologists, licensed mental health counselors, licensed clinical social workers and trainees on varying levels. These services include but are not limited to brief individual therapy, group therapy, crisis intervention, consultation, and referrals. Outreach presentations on mental-health topics and life skills are available to students, residence halls, student organizations, faculty, and staff. The CAPS sponsors RENEW (Realizing Everyone's Need for Emotional Wellness), a peer-educator student organization whose mission is the promotion of emotional health and coping skills to FSU students. Students can receive individual instructional sections by RENEW members on various topics including time management, stress management, and test anxiety. Enrolled students may initiate counseling services by walking into the CAPS during regular office hours and requesting to speak with a clinician. When meeting with a clinician at walk-in, the clinician will determine the best plan for meeting the individual student's mental health needs. In addition, students who are experiencing a mental health crisis calls are strictly confidential and are not included in the student's University records. Confidential information will not be released to anyone without written permission unless there appears to be clear and imminent danger to the student or others. Students who are aware that they will require longer-term treatment are encouraged to plan for private care in the

#### Department of Student Support & Transitions

The primary focus of the Department of Student Support and Transitions (DSST) is to support the academic mission of Florida State University and the Division of Student Affairs by providing services, programs, and resources for all students. Case Management Services works with students to provide emotional support, brief crisis counseling, advocacy, and identify immediate needs, making appropriate referrals to campus and community resources. Cases are monitored, as needed, to ensure individuals receive the support necessary to improve their life situation. Investigations and Assessment provides investigative services for allegations of misconduct concerning Recognized Student Organizations. New Student & Family Programs (NSFP) facilitates a welcoming and inclusive transition to Florida State University for all new students and their families. NSFP coordinates New Nole Orientation, family programming, and first year initiatives, like SLS 2206: Chart Your Course. The Office of Accessibility Services (OAS) collaborates with and empowers FSU students by creating accessible and inclusive learning environments. Through the provision of academic accommodations, testing support, assistive technologies, accessible transportation services, and a space for students to feel part of the FSU community OAS creates an environment of success. The Victim Advocate Program provides confidential advocacy to primary and secondary victims of all types of crimes. An advocate is on-call twenty-four hours a day to respond to Florida State University students, faculty, and staff who are victimized, and to any person victimized on Florida State University's campus. The services offered include emotional support, court accompaniment, crisis intervention, instructor notification, academic support, referrals, and educational programming for the campus community. The Withdrawal Services staff provides support to students and their families when a student's enrollment is unexpectedly interrupted for personal, medical, or mental health reasons,

#### Fraternity & Sorority Life

The mission of Fraternity and Sorority Life is to enhance the quality of student life at Florida State University by empowering members of the Greek community through advising with a developmental approach, educating with purpose, communicating with stakeholders, and cultivating collective partnerships. FSL advocates for the expression of ritual through the shared values of leadership, scholarship, service, and brotherhood/sisterhood within the Greek community. The department is nationally recognized for the services, active advisement, support, and deep commitment to the shared values of leadership, scholarship, service, and brotherhood. FSL strives to develop a community that enables individuals to make values based decisions, learn tangible skills, and contribute to the betterment of the global community. The Fraternity and Sorority experience at Florida State University helps its members fulfill their potential, while also providing service and advocacy to the campus and Tallahassee community. The community contributes over 100,000 hours of service and over \$1 million annually to philanthropic causes. (https://fsl.fsu.edu)

#### The Office of Title IX

In accordance with Title IX, as a recipient of Federal financial aid, FSU does not discriminate on the basis of sex/gender in education programs and activities. The University's Title IX Coordinator/Director is responsible for overseeing the development of sexual misconduct policies, ensuring compliance with Title IX and relevant federal and state regulations, and investigating Title IX complaints alleging student sexual misconduct. The Human Resources Deputy Coordinator will oversee investigations of alleged sexual misconduct by employees and third parties. The Athletics Deputy Coordinator will accept Title IX incident reports to forward to the Title IX Director and will ensure athletics equity compliance. The FSUS Deputy Coordinator(s) will oversee investigations of alleged sexual misconduct by K-12 students. Report regarding Title IX, as well as concerns about and complaints of non-compliance (including complaints of sexual harassment, sex discrimination, or other sexual misconduct), should be submitted to report.fsu.edu. Additionally, any questions may be directed to the Title IX Director/Coordinator or a Title IX Deputy Coordinator.

#### Student Conduct & Community Standards

Student Conduct and Community Standards (SCCS) promotes a holistic approach to health, wellness and safety at Florida State. The mission is to promote responsible decision-making that fosters student-centered learning and accountability in alignment with community values and expectations. The staff assist students in upholding community standards as the office addresses allegations involving students who may have violated the Student and/or Student Organization Conduct Codes. The student conduct process is designed to be educational in nature and helps maintain an atmosphere within the University community that is conducive to academic pursuits. Being a member of the University community is a privilege, and the conduct process will determine if a student's conduct warrants modification of or restriction upon that privilege. The Code applies to student and organizational conduct that occurs on University premises, at University-sponsored activities, and off-campus as determined by the Student Conduct Authority. SCCS maintains Student Conduct records and students work with the office to certify their records with future graduate schools and potential employers. The department offers student leadership opportunities through peer involvement with the Student Conduct Board, and through workshop presentations for students who wish to learn more about and apply ethical decision making in their daily lives. The goals of SCCS include community wellbeing: empowering students to value and contribute to an environment which fosters a sense of wellness and belonging; student learning: developing students' ability to critically evaluate choices and personal values and apply their reflections to future decision-making; and accountability: encouraging students to acknowledge their behaviors and recognize when they do not align with their values or with university expectations. (https://sccs.fsu.edu)

#### Student Engagement

The Department of Student Engagement cultivates tailored student experiences that support students' voice, belonging, and learning. Comprised of three units, Student Organization & Involvement (SOI), Askew Student Life Center (ASLC), and Student Governance and Advocacy (SG&A), our goal is to provide pathways that allow students to connect, belong, evolve, and make an impact on the world. The Office of Student Organizations & Involvement (SOI) believes student involvement outside of the classroom contributes to important learning gains and a well-rounded college experience to prepare students for life after graduation. Students are invited to join over 650 student organizations and get involved in the Florida State University community. The SOI office serves as a catalyst to engage and involve students. The Askew Student Life Center (ASLC) houses the Student Life Cinema and the Cyber Café, where students can watch new releases, independent & foreign films, documentaries, cult classics, and advance screenings. ASLC Gaming offers PCs and consoles as well as board games. Behind the scenes of the ASLC, 6 student-run committees program and promote all events and content. The Student Government Association (SGA) and the Congress of Graduate Students (COGS) serve as the students' voice and provide leadership and accountability to constituents. All students are members of SGA, and hundreds serve in elected and appointed positions. SGA focuses on leadership and identity development, belonging and inclusion, civic engagement and participation, financial responsibility and stewardship, and supporting traditions, initiatives, and communities that benefit the student body. SGA annually allocates approximately \$13 million of Activity and Service (A&S) fees to fully or partially fund activities of the student senate, the executive branch, and numerous student organizations and University units. Most events on campus are free to FSU students. The Congress of Graduate Students (COGS) is an elected body of all post-baccalaureate, graduate, professional and doctoral students at the University. COGS is a unified voice and advocate for all graduate related matters. It also offers travel grants to graduate students, funds graduate organizations, and sponsors a variety of programs and services for students. Whether attending WelcomeFSU activities leading into the start of each semester; connecting with peers at Market Wednesday; participating in traditions like Homecoming; giving back to the community through Dance Marathon, Relay for Life, or the Big Event; joining friends at the Student Life Cinema for movies and gaming; or becoming a student leader and participating in SGA, the Department of Student Engagement provides opportunities for every student to connect and find community at FSU. (http://sga.fsu.edu & http://nolecentral.dsa.fsu.edu)

#### Student Union

The FSU Union operates as a student-centered organization that includes students in shared decision making and holistic development through employment and involvement; advocates for inclusivity and equity, fosters respect, and affirms the identities of all individuals; educates students in leadership and social responsibility and offers firsthand experiences in global citizenship; and provides gathering spaces to encourage formal and informal community interactions that build meaningful relationships. The Union cultivates high impact experiences, experiential learning, and participation in FSU campus life traditions that enhance student engagement and a sense of belonging. The Union department consists of the Art Center and Frame Shop; Campus Event Services; Information Desk and Lost & Found; Crenshaw Lanes Bowling, Billiards and Pro shop; Flying High Circus; and Union Productions, Campus Life Programming, and Club Down Under. The FSU Flying High Circus is one of only two student run collegiate circuses in the country. The circus offers a unique student experience that provides for team building, skill acquisition and performance opportunities, intentional education and community building as well as supporting University town & gown relationships. The Union facilities include Askew Student Life Center (ASLC), Haskin Circus Complex, the new Student Union building (SUB), Moore Auditorium, and the Student Services Building (SSB). In addition to these buildings, the Union's Campus Events Services supports events in other DSA facilities and throughout campus grounds. Each facility provides amenities, conveniences, programs, and services that the university community utilizes in their daily lives. (https://union.fsu.edu)

#### University Housing

University Housing provides exceptional living opportunities for students to succeed academically. University Housing offers over 6,700 on-campus beds that are suites or apartments for full-time, degree-seeking, fee-paying students. Approximately 85% of the First-Year class choose to live on campus. Residence hall staff provide resources and seek to create living environments that foster the lifelong learning of every resident through the promotion of responsible citizenship, scholarship, appreciation of differences, personal wellness, and involvement. Approximately 550 students live within eleven different academic living learning communities. First year students who live on campus earn higher GPAs and retain at a higher rate than those who live off. (https://housing.fsu.edu) FSU Childcare and Early Learning Programs provide, for a fee, care and educational experiences at the Copeland Center for approximately 133 children, ages six weeks to four years of age. Children of Florida State University students, faculty, staff, alumni, as well as children of the greater community are eligible for services, however priority for enrollment is given to FSU students, faculty and staff. Childcare and Early Learning Development Programs also provide sites for research by faculty members and graduate students in a variety of areas as well as a laboratory setting in which students may observe, complete practicums/internships, or work with young children. The Childcare and Early Learning Center is highly credentialed with full-time professional faculty leading the classrooms. (https://childcare.fsu.edu)

#### University Health Services

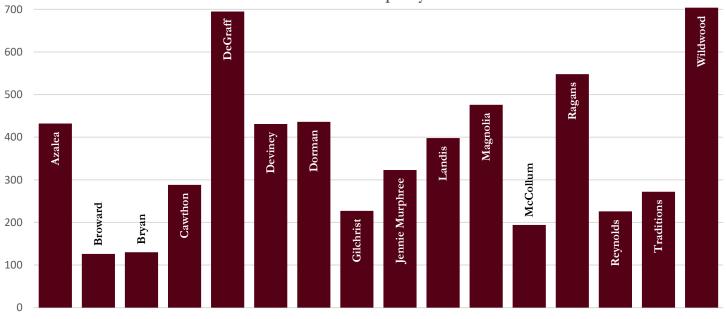
University Health Services (UHS) provides a coordinated continuum of care through prevention, intervention and treatment services. Services include general medical care, priority care, women's care, psychiatry, allergy injection clinic, immunizations, nutrition, confidential HIV testing, diagnostic imaging, physical therapy, and a medical response unit. UHS bills the student's insurance for any charges incurred. The UHS Center for Health Advocacy and Wellness (CHAW) assists students in their academic success through individual, group, and population-based health and wellness initiatives. CHAW addresses environmental factors that reduce risk and educates students about healthy lifestyles. CHAW also offers internships and educational opportunities; and mentors, trains, and advises peer health educators while encouraging creativity and leadership. UHS clinical staff includes board-certified physicians, psychiatrists, advanced registered nurse practitioners, physician assistants, licensed practical nurses, x-ray technologists, registered nurses, and dietitians. The health center has more than one hundred full-time employees and also employs many part-time and student staff members. All students must meet State Board of Education immunization requirements. Immunization requirements for FSU are explained in the Health Compliance checklist which can be found at http://www.uhs.fsu.edu under the "Admission Health Requirements" tab. All incoming full-time students are required to have health insurance coverage. As a condition of their admittance to Florida State University, all non-United States citizens on a J-1 or F-1 visa must have appropriate health insurance regardless of their credit hour load. Information about insurance policies available for students is posted on the student insurance web site at http://www.studentinsurance.fsu.edu or by calling the Health Compliance Office at (850) 644-3608. Additional services in the Health and Wellness building include dental, chiropractic, massage, and Quest diagnostics lab.

Source: Office of the Vice President for Student Affairs

Online Resource: http://studentaffairs.fsu.edu

## University Housing





	Fall	Fall 2022								
<b>Residence Hall</b>	<u>2014</u>	<u>2015</u>	<u>2016</u>	<u>2017</u>	<u>2018</u>	<u>2019</u>	<u>2020</u>	<u>2021</u>	<u>2022</u>	<u>Capacity</u>
Azalea	-	-	-	433	431	432	373	431	432	433
Broward	135	135	133	127	129	129	68	129	126	135
Bryan	131	131	131	130	130	131	88	128	130	131
Cawthon	297	296	297	296	293	291	232	295	288	297
DeGraff	706	700	705	703	698	695	423	697	695	706
Deviney	258	431	431	433	431	428	363	432	431	433
Dorman	293	439	439	438	437	437	375	437	436	433
Gilchrist	229	229	227	228	227	228	167	227	227	229
Jennie Murphree	328	327	327	323	322	323	238	323	323	328
Kellum	551	*	*	*	*	*	*	*	*	*
Landis	403	401	401	403	401	400	324	400	398	403
Magnolia	-	-	-	478	472	477	417	476	476	479
McCollum	196	196	196	196	192	195	129	181	194	196
Ragans	554	555	555	554	552	551	414	554	548	555
Reynolds	238	237	237	231	227	227	165	228	226	239
Rogers	173	176	176	175	175	172	$^{+}$	174	169	184
Salley	580	566	566	560	519	558	$^{+}$	554	562	570
Smith	571	548	*	*	*	*	*	*	*	*
Traditions	277	276	276	275	276	276	215	275	272	276
Wildwood	706	705	704	701	700	698	531	704	704	706
Total	6,626	6,348	5,801	6,684	6,612	6,648	4,522	6,645	6,637	6,733

\* Kellum Hall closed in 2015; Smith Hall closed in 2016.

\*\*Rogers Hall was opened to include upperclassmen undergraduates in 2013.

+ Rogers and Salley Hall were offline in Fall 2020 and were used to isolate students as necessary due to the COVID-19 pandemic.

Notes: The residence halls listed do not include Alumni Village (graduate facility, closed in summer 2014) or when Rogers Hall was graduate-only. Traditions Hall opened in 2012. Azalea and Magnolia Halls opened in 2017. Deviney Hall and Dorman Hall were razed and rebuilt, and opened again to residents in 2015.

Source: University Housing. Online Resource: The University Housing's website can be accessed at: <u>http://housing.fsu.edu</u>.

The FSU Office of Financial Aid exists to assist students with securing federal, state and institutional financial aid to achieve their degree. Each year, the FSU Office of Financial Aid awards and administers more than 280 million dollars in financial aid to eligible students. Students receive aid in the form of scholarships, grants, work study, and loans -- funds that help them to focus on their education and complete their degree so that they can go into the world with purpose.

Types of Aid Available:					
Loans	Need-based Scholarships and Grants				
Direct Subsidized Stafford Loans	Federal Pell				
Direct Unsubsidized Stafford Loans	SEOG				
Direct PLUS Loans	State scholarships/grants				
Federal Perkins Loans	Private scholarships				
	College/university scholarship or grant aid				

In order to award aid, a school must first establish an estimated cost of attendance. This includes fixed amounts, such as tuition and fees, as well as amounts that must be estimated such as room, board, books, transportation, and personal expenses.

Need-based aid, such as Federal Grants, Work-Study, Federal Loans, State Grants, and University Grants can be awarded up to the amount of need established through the federal formula. Loans such as the Federal Unsubsidized Stafford Loan and the Parent Loan for Undergraduate Students (PLUS) or Graduate PLUS loan can be awarded beyond the calculated need, up to the amount of the cost of attendance. The total of all aid awarded cannot exceed the cost of attendance as established by the school.

The budgets below are approximate and represent two semesters (fall 2022 and spring 2023) of regular study (13 credits per semester) at the main campus. The actual budgets used to award aid may vary slightly to comply with any regulatory changes that are made after initial estimation. These budgets are for the purpose of awarding financial aid, and may not represent the actual cost for each individual student, as enrollment and lifestyle choices will impact actual expenses. Tuition includes a differential fee that is applied to all undergraduate students who began enrollment after July 2007 (exception - students who have Florida Pre-Paid Tuition plan active as of 7/1/2007).

### Estimated Undergraduate Costs for 2022-23 Academic Year

	Florida Residents		Non-Florid	a Residents
	On/Off Campus	Living with Parents	On/Off Campus	Living with Parents
Tuition/Fees	\$5,666	\$5,666	\$18,796	\$18,796
Room (Housing)	\$7,096	\$3,548	\$7,096	\$3,548
Board (Food/Meals)	\$4,496	\$2,248	\$4,496	\$2,248
Books/Supplies	\$1,000	\$1,000	\$1,000	\$1,000
Transportation	\$1,120	\$1,120	\$2,236	\$2,236
Personal	\$4,412	\$4,412	\$4,412	\$4,412
Total	\$23,790	\$17,994	\$38,036	\$32,240

Florida State University's Student Financial Aid statistics as reported to the U.S. Department of Education's Integrated Postsecondary Education Data System (IPEDS)

	2021-22 Academic Year		
	<u>Undergraduates</u>	<b>FTICs</b>	
Total Number of Students (cohort established in Fall 2020)	32,543	5,916	
Number of students awarded grant or scholarship aid*	28,362	5,583	
Average amount of aid	\$9,413	\$10,620	
Number of students awarded Pell grants	8,331	1,491	
Average amount of aid	\$5,416	\$5,798	
Number of students awarded Federal student loans	7,620	1,118	
Average amount of aid	\$6,191	\$4,996	

\*Count grants/scholarships from the federal government, state/local government, the institution, and other sources:

Source: Office of Financial Aid Online Resource: The Office of Financial Aid's website can be accessed at: <u>http://financialaid.fsu.edu/</u>

The Florida State University - Office of Institutional Research - ir.fsu.edu

The "Seminoles" is the official designation of Florida State University (FSU) men's and women's athletic teams. The symbol of university athletics is Osceola. The official colors are Garnet and Gold. FSU competes in the Atlantic Coast Conference (ACC) for all sports except Beach Volleyball.



## Florida State University Seminoles



2021-22 ACC and NCAA Team Results Director's Cup Final Ranking (David Coburn - A.D.) 14th Baseball (Link Jarrett): ACC - 9th Basketball - Men (Leonard Hamilton): ACC - 8th Basketball - Women (Sue Semrau): ACC - 9th; NCAA First Round Beach Volleyball (Brooke Niles): CCSA Champions, NCAA - 2nd Cross Country - Men (Bob Braman): ACC - 5th, NCAA - 20th Cross Country - Women (Bob Braman): ACC - 3rd; NCAA - 19th Football (Mike Norvell): ACC - 5th Golf - Men (Trey Jones): ACC - 3rd; NCAA - 21st Golf - Women (Amy Bond): ACC - 2<sup>nd</sup>; NCAA - 5<sup>th</sup> Soccer (Brian Pensky): ACC - 1st; NCAA - 1st (National Champions) Softball (Lonni Alameda): ACC - 1st; NCAA Regional Swimming & Diving - Men (Neal Studd): ACC - 6th Swimming & Diving - Women (Neal Studd): ACC - 8th Tennis - Men (Dwayne Hultquist): ACC - 8th Tennis - Women (Jennifer Hyde): ACC - 8th; Quarterfinals Track & Field - Indoor Men (Bob Braman): ACC - 2nd; NCAA - 13th Track & Field - Outdoor Men (Bob Braman): ACC - 1st; NCAA - 4th Track & Field - Indoor Women (Bob Braman): ACC - 7th; NCAA - 33rd Track & Field - Outdoor Women (Bob Braman): ACC - 3rd; NCAA - 25th Volleyball (Chris Poole): ACC - 5th NCAA Second Round

## 2021-22 ACC Team Champions: Beach Volleyball (CCSA), Women's Soccer, Softball, Track & Field (Men's Outdoor)

All-time Team National Championships (20) (NCAA champion except where noted)

- 1951 Men's Gymnastics
- 1952 Men's Gymnastics
- 1955 Men's Volleyball (awarded by the US Volleyball Association USVA)
- 1957 Men's Volleyball (awarded by the USVA)
- 1958 Men's Volleyball (awarded by the USVA, unofficial sport at FSU in 1958)
- 1981 Softball (awarded by the Association of Intercollegiate Athletics for Women AIAW)
- 1981 Women's Golf (awarded by the AIAW)
- 1982 Softball (awarded by the AIAW)
- 1984 Women's Outdoor Track
- 1985 Women's Indoor Track
- 1993 Football
- 1999 Football
- 2006 Men's Outdoor Track
- 2007 Men's Outdoor Track (championship vacated by the NCAA)
- 2008 Men's Outdoor Track
- 2013 Football
- 2014 Women's Soccer
- 2018 Women's Soccer, Softball
- 2021 Women's Soccer

## 2021-22 Coach of the Year Honors

Amy Bond: WGCA Coach of the Year Watch

### 2021-22 ACC Player/Performer of the Year (POY) Honors

M. Cross Country: Adriaan Wildschutt

Football: Jermaine Johnson (ACC Defensive Player of the Year; PFF ACC Defensive Player of the Year)

Soccer: Jaelin Howell (MAC Hermann Award Winner, ACC Midfielder of the Year), Emily Madril (ACC Defensive Player of the Year)

Softball: Sydney Sherrill (Softball)

W. Tennis: Petra Hule (National Senior of the Year / ITA)

M. Track and Field: Trey Cunningham (Track and Field News Male Athlete of the Year)

M. Indoor Track and Field (Track): Trey Cunningham

M. Outdoor Track and Field (Track): Trey Cunningham

### 2021-22 Rookie of the Year Honors

M. Outdoor Track and Field: Sean Watkins Jr.

#### 2021-22 All-American Honors (athletes mentioned on any team by any publication are listed)

Baseball (4): Parker Messick (First Team NCBWA, Second Team Collegiate Baseball & Baseball America, Third Team D1Baseball & Perfect Game); Jaime Ferrer (Freshman, Collegiate Baseball); James Tibbs (Freshman Second Team Perfect Game); Conner Whittaker (Freshman Second Team NCBWA).

W. Basketball: Morgan Jones (HM – WBCA)

M. Cross Country (2): Adriaan Wildschutt, Ahmed Muhumed

W. Cross Country: Lauren Ryan

Football (2): Jermaine Johnson (1st – Walter Camp, CBS Sports/247 Sports, ESPN; 2nd – AP, AFCA, FWAA, The Athletic, Phil Steele); Jammie Robinson (HM – Phil Steele)

W. Golf (3): Beatrice Wallin (1st/WGCA) (2nd/Golfweek), Amelia Williamson (2nd/WGCA) (3rd/Golfweek), Charlotte Heath (HM/WGCA) (HM/Golfweek) M. Golf(2): Frederik Kjettrup (HM/GCAA), Brett Roberts (HM/GCAA)

Soccer (3): Jaelin Howell (1st), Emily Madril (1st), Yujie Zhao (2nd)

Softball (2): Sydney Sherrill (Second Team), Kathryn Sandercock (Second Team)

W. Tennis: Petra Hule

M. Indoor Track and Field (5): Trey Cunningham (1st Team), Adriaan Wildschutt (1st Team), Don'dre Swint (1st Team), Ahmed Muhumed (2nd Team), Isaac Grimes (2nd Team)

W. Indoor Track and Field (2): Lauren Ryan (1st Team), Edidiong Odiong (2nd Team)

M. Outdoor Track and Field (14): Trey Cunningham (1st Team), Jeremiah Davis (1st Team), Isaac Grimes (1st Team), Jo'Vaughn Martin (1st Team, 2nd Team), Adriaan Wildschutt (1st Team, 2nd Team), Ahmed Muhumed (2nd Team), Taylor Banks (2nd Team, Honorable Mention), Amir Willis (2nd Team), Don'dre Swint (2nd Team), Alex Collier (2nd Team), Sean Watkins Jr. (2nd Team), James Rivera (2nd Team), DaeQwan Butler (2nd Team), Jacore Irving (Honorable Mention)

Women's Outdoor Track and Field (7): Edidiong Odiong (1st Team, 2nd Team), Sara Zabarino (1st Team), Savy'on Toombs (1st Team), Ka'Tia Seymour (1st Team), Ashley Seymour (1st Team), Amani Heaven (2nd Team), Kelechi Nwanaga (2nd Team)

Volleyball: Emma Clothier (HM – AVCA; 4th – Volleyball Magazine)

Beach Volleyball (2): Brook Bauer & Maddie Anderson (1st Team - AVCA)

### 2021-22 Academic Highlights for Student Athletes

ACC Weaver-James-Corrigan Postgraduate Scholarship Award (4): Gabby Carle, Izaak Bastian, Kelechi Nwanaga, Jenna Johnson CoSIDA Academic All-District (8): Marcus Cushnie, Harrison Prieto, Gabby Carle, Kristina Lynch, Maudie Skyring, Ruby Stauber, Madison Fitzpatrick, Izaak

Bastian

ACC Scholar-Athlete of the Year (5): Gabby Carle, Adriaan Wildschutt, Madison Fitzpatrick, Trey Cunningham, Amelia Williamson

Academic All-ACC (61): Ryan Fitzgerald, Devontay Love-Taylor, Dillan Gibbons, Robert Scott Jr., Matthew Cleveland, Anthony Polite, Gabby Carle, Kristina Lynch, Jenna Nighswonger, Clara Robbins, Cristina Roque, Emily Madril, Maria Alagoa, Kirsten Pavlisko, Beata Olsson, Lauren Flynn, Adriaan Wildschutt, Ahmed Muhumed, Silas Griffith, Lauren Ryan, Maudie Skyring, Amanda Beach, Erin Phelps, Jen Lima, Agnes McTighe, Emery Dupes, Morgan Chacon, Emma Clothier, Audrey Koenig, Makayla Timpson, O'Mariah Gordon, Morgan Jones, Rebecca Moynihan, Tania Quaglieri, Nina Kucheran, Edith Jernstedt, Gloria Muzito, Mason Herbet, Izaak Bastian, Jakub Ksiazek, Madison Fitzpatrick, Kate Privett, Alaina Chacon, Maddie Anderson, Trey Cunningham, Jacore Irving, Riley Ott, Ruby Stauber, Alonie Sutton, James Rivera, Kelechi Nwanaga, Ka'Tia Seymour, Sara Zabarino, Alice Hodge, Amelia Williamson, Dan Bradbury, Frederik Kjettrup, Michael Sakane, Loris Pourroy, Petra Hule, Jaime Ferrer, Brett Roberts, Alex Toral

#### USTFCCCA XC All-Academic (7):

WXC: Lauren Ryan, Maudie Skyring, Amanda Beach, Rebecca Clark, Jen Lima

M XC: Adriaan Wildschutt, Ahmed Muhumed

#### CSCAA Scholar All-America – W Swim & Dive (Fall 2021); M Swim & Dive (Fall 2021 & Spring 2022) (20):

First Team: Izaak Bastian, Nina Kucheran, Zsofia Kurdi, Rebecca Moynihan, Jenny Halden

Second Team: Kayleigh Clark, Aryanna Fernandes, Isabel Gregersen, Maddy Huggins, Pia Murray, Sydney VanOvermeiren, Hannah Womer, Adrian Aguilar, Ian Cooper, Jesco Helling, Nick Mason, Blake Moran, Arijus Pavlidi, David Quirie, David Vargas

ITA W. Tennis Scholar Athlete Team (5): Vic Allen, Petra Hule, Lesedi Jacobs, Olympe Lancelot, Kianah Motosono

WGCA Scholar Athlete Team (5): Cecilie Finne-Ipsen, Alice Hodge, Elle Johnson, Kaylah Williams, Amelia Williamson

Srixon/Cleveland All-America Scholars (2): Frederik Kjettrup and Dan Bradbury

Source: Florida State University Sports Information Office

Online Resource: The Florida State Athletic Department's website can be accessed online at www.seminoles.com

### Bands:

**Campus Band** The Campus Band is open to all students with interest and experience. It meets weekly during both semesters, responding to students' interests and abilities while rehearsing and performing a wide and diverse literature.

**Concert Band** The Concert Band is devoted to the rehearsal, study, and performance of important band literature. While primarily for music majors, this ensemble is open to non-majors with interest and experience by audition.

**Marching Chiefs** The Marching Chiefs is a marching band of approximately 450 students that performs at all home football games and traditionally travels to two or three out-of-town games during the football season.

**Seminole Sound** Seminole Sound is the University's Athletic Pep Band consisting of over 130 members. The Seminole Sound performs for FSU Men's and Women's Basketball, FSU Women's Volleyball, and a variety of other athletic events.

**Symphonic Band** The Symphonic Band is an undergraduate wind band made up exclusively of music majors. Two performances are scheduled each semester with a focus on advanced, college-level literature for winds and percussion.

Wind Ensemble The Wind Ensemble is the top undergraduate wind band exclusively for music majors.

Wind Orchestra The Wind Orchestra is the top graduate wind band. The Wind Orchestra's campus performances are supplemented by periodic tours, selected artist concert series, conventions, and conference appearances.

#### Choral:

**Chamber Choir** The Chamber Choir is an auditioned group of graduate and undergraduate students, as well as faculty, performing repertoire particularly suitable for a 32-to-44-voice ensemble, both accompanied and a cappella.

**University Singers** The University Singers is the premier undergraduate touring choir at FSU. Their activities include public concerts, both on and off campus, as well as frequent tours and performances at professional conferences.

Men's Glee Club The Collegians, the FSU men's glee club, is open to students enrolled in the University. Public concerts are presented throughout the year, including off-campus performances.

**Women's Glee Club** The FSU Women's Glee Club, Lavana, is open to all treble singers and performs concerts throughout the year. **Vocal Jazz Ensemble** The Vocal Jazz Ensemble is a select ensemble that performs regularly on and off campus.

**Choral Union** The Choral Union is open to any student enrolled in the University who wishes to sing. Both accompanied and a cappella selections are included in its repertoire. Public concerts are presented throughout the year.

**Gospel Choir** The Gospel Choir is a popular choral ensemble on campus that explores both traditional and contemporary Gospel music. The Gospel Choir gives concerts on and off campus and frequently performs at churches throughout the city.

University Chorale/Tallahassee Community Chorus This ensemble is a large ensemble of around 200 singers that specializes in the music written for a large chorus and orchestra. The chorus is open to all students and the general public.

Opera Chorus The Opera Chorus performs in the FSU Opera productions according to the needs of each semester's repertoire.

Summer Chorale The Summer University Chorale is open to any enrolled student who enjoys singing.

**Capital Children's Choir** The Capital Children's Choir is a community outreach program for children in kindergarten through ninth grade, which is sponsored by the College of Music. Music majors at FSU also assist and lead the choirs in various activities.

**Senior Singers** The Tallahassee Senior Choir is a community outreach program in partnership with the City of Tallahassee senior services. Graduate Music Therapy students assist and lead the choir.

#### Orchestras:

**University Symphony** The University Symphony Orchestra consists of graduate and upper division undergraduate students who perform seven to eight concerts, including opera, chamber orchestra performances, and performances of major choral works.

**University Philharmonia** The University Philharmonia includes first- and second-year string players and gives four concerts a season. **Sinfonia** Sinfonia offers non-major musicians the opportunity to play in a campus orchestra and gives one concert per semester.

#### Jazz Ensembles:

**Jazz Ensembles** The College of Music has three large performing Jazz Ensembles that perform concerts both on and off campus. The top FSU Jazz Ensemble is a nationally acclaimed ensemble drawn from a select group of graduate and undergraduate students.

**Chamber Music (Jazz Combos)** Students audition and are placed in a variety of faculty and graduate assistant-led combos based on their demonstrated skill levels. These combos showcase a variety of traditional and modern jazz styles.

The Jazz/Commercial Music Ensembles The College of Music Jazz and Commercial Music Ensembles include groups of all sizes that explore a wealth of musical styles. One of these, the Jazz/Pop Vocal Ensemble puts on dynamic public performances.

#### Other Ensembles:

**Chamber Music** Various chamber ensembles are organized throughout the year offering students greater musical focus and exposure. **FSU Percussion Ensemble** The award-winning Percussion Ensemble continues to champion new composers and repertoire.

**Opera** The FSU Opera presents fully staged productions, featuring students in principal roles, chorus, orchestra, and technical support. **Early Music Ensembles** Approximately ten ensembles that specialize in historical music and performance.

**New Music Ensembles** The new music ensemble, Polymorphia, focuses on performing recent works written in the 20<sup>th</sup>/21<sup>st</sup> century. **Music Theatre** The Music Theatre Ensemble uses a revue format and performs at a variety of events throughout the year.

**World Music Ensemble** The World Music Ensemble program is one of the nation's largest, offering instruction and performance opportunities in diverse world music traditions. They have two world music festivals and a concert annually.

Source: FSU Band and Ensemble Web Page

# Appendix



Photo: FSU News Gallery

Institutional Research's undergraduate student interns are integral to the production of the FSU Fact Book. The 2022-23 intern staff: (L-R) Gabi Mastando (Post-Graduation Outcomes), Karolina Lehel (Student Success), Maverick Haghighat Schiller (Data Publications Project Lead), and Martyna Smart (Post-Graduation Outcomes).

1-			-	Offered at FSU		
t / Program	Major Code : Major Code Description	BACH	MAST	SPEC	DOCT	PROF
s						
Financial Planning	460010: Financial Planning	520804				
Law Enforcement Intelligence	462015: Law Enforcement Intelligence		430408			
Public Safety and Security	462012: Law Enforcement Operations	430107				
	_					
Nume Amosthogia	-	430107	512904			513804
						513804
(AP)						
Professional Communication	463001: Professional Communication	090900				
	463002: Corporate and Public Communication		090900			
	463003: Organizational Management and Communication		090900			
Description (Tourism and Emotion	444005, Bernardian (Thursday, and Errorate (as all out around as Herrite)	210201				
	401005: Recreation, 1 ourism, and Events (teach out, moved to Hospitality)	510501				
Anthropology	110510: Anthropology	450201	450201		450201*	
s : Other Departmental Units						
Neuroscience	115501: Neuroscience				261501	
STEM Teaching	112212: College STEM Teaching		131205			
Interdisciplinary Data Science	110010: Data Science - Computer Science		307001			
e	110015: Data Science - Statistics		507001			
	111110: Biological Science	260101	260101		260101	
	111111: Biology / FSU-Teach	260101				
Computational Biology	111112: Computational Biology - Biology	261104				
Neuroscience	111150: Neuroscience - Biology				261501*	
	111155: Cell and Molecular Neuroscience	261501**				
iochemistry						
· · · · · · · · · · · · · · · · · · ·						
Chemical Science						
Chamister		400599	400501*		400501*	
Chemistry						
		400501				
	111613: Inorganic Chemistry		400501*		400501*	
	111618: Materials Chemistry	400501			400501	
	111614: Nuclear Chemistry		400501		400501	
	111615: Organic Chemistry		400501*		400501*	
	111616: Physical Chemistry		400501*		400501*	
Classics		161200	161200		161200	
			101200			
	111912: Classical Archaeology	161200	161200			
	111915: Greek and Latin	161200	161200			
	111919: Ancient History	161200	161200			
			=			
Greek	111920: Greek	161202	161202			
Greek Latin			161202 161203			
	111920: Greek	161202				
Latin	111920: Greek 111930: Latin 116650: Computational Biology - Computer Science	161202 161203 261104	161203			
Latin	111920: Greek 111930: Latin	161202 161203 261104 110101**			110101	
Latin ce Computational Biology	111920: Greek 111930: Latin 116650: Computational Biology - Computer Science 116610: Computer Science 116611: Computer Science (BA)	161202 161203 261104 110101** 110101**	161203		110101	
Latin ce Computational Biology	111920: Greek 111930: Latin 116650: Computational Biology - Computer Science 116610: Computer Science 116611: Computer Science (BA) 116612: Computer Programming and Applications	161202 161203 261104 110101** 110101** 110101**	161203		110101	
Latin ce Computational Biology	<ul> <li>111920: Greek</li> <li>111930: Latin</li> <li>116650: Computational Biology - Computer Science</li> <li>116610: Computer Science</li> <li>116611: Computer Science (BA)</li> <li>116612: Computer Programming and Applications</li> <li>116613: Computer Programming and Applications (Panama City Campus)</li> </ul>	161202 161203 261104 110101** 110101** 110101** 110101**	161203		110101	
Latin ce Computational Biology	<ul> <li>111920: Greek</li> <li>111930: Latin</li> <li>116650: Computational Biology - Computer Science</li> <li>116610: Computer Science (BA)</li> <li>116612: Computer Programming and Applications</li> <li>116613: Computer Programming and Applications (Panama City Campus)</li> <li>116615: CS-Math / FSU-Teach</li> </ul>	161202 161203 261104 110101** 110101** 110101**	161203 110101		110101	
Latin ce Computational Biology	<ul> <li>111920: Greek</li> <li>111930: Latin</li> <li>116650: Computational Biology - Computer Science</li> <li>116610: Computer Science (BA)</li> <li>116611: Computer Programming and Applications</li> <li>116613: Computer Programming and Applications (Panama City Campus)</li> <li>116615: CS-Math / FSU-Teach</li> <li>116620: Computer and Network Systems Administration</li> </ul>	161202 161203 261104 110101** 110101** 110101** 110101**	161203 110101 110101		110101	
Latin ce Computational Biology	<ul> <li>111920: Greek</li> <li>111930: Latin</li> <li>116650: Computational Biology - Computer Science</li> <li>116610: Computer Science (BA)</li> <li>116611: Computer Programming and Applications</li> <li>116613: Computer Programming and Applications (Panama City Campus)</li> <li>116615: CS-Math / FSU-Teach</li> <li>116620: Computer and Network Systems Administration</li> <li>116645: Cyber Security</li> </ul>	161202 161203 261104 110101** 110101** 110101** 110101**	161203 110101 110101 110101		110101	
Latin re Computational Biology Computer Science	<ul> <li>111920: Greek</li> <li>111930: Latin</li> <li>116650: Computational Biology - Computer Science</li> <li>116610: Computer Science (BA)</li> <li>116611: Computer Programming and Applications</li> <li>116612: Computer Programming and Applications (Panama City Campus)</li> <li>116615: CS-Math / FSU-Teach</li> <li>116620: Computer and Network Systems Administration</li> <li>116645: Cyber Security</li> <li>116655: Cyber Criminology</li> </ul>	161202 161203 261104 110101** 110101** 110101** 110101**	161203 110101 110101		110101	
Latin ce Computational Biology Computer Science Cyber Criminology	<ul> <li>111920: Greek</li> <li>111930: Latin</li> <li>116650: Computational Biology - Computer Science</li> <li>116610: Computer Science (BA)</li> <li>116611: Computer Programming and Applications</li> <li>116613: Computer Programming and Applications (Panama City Campus)</li> <li>116615: CS-Math / FSU-Teach</li> <li>116620: Computer and Network Systems Administration</li> <li>116645: Cyber Security</li> </ul>	161202 161203 261104 110101** 110101** 110101** 110101**	161203 110101 110101 110101		110101	
Latin re Computational Biology Computer Science	<ul> <li>111920: Greek</li> <li>111930: Latin</li> <li>116650: Computational Biology - Computer Science</li> <li>116610: Computer Science (BA)</li> <li>116611: Computer Programming and Applications</li> <li>116612: Computer Programming and Applications (Panama City Campus)</li> <li>116615: CS-Math / FSU-Teach</li> <li>116620: Computer and Network Systems Administration</li> <li>116645: Cyber Security</li> <li>116655: Cyber Criminology</li> </ul>	161202 161203 261104 110101** 110101** 110101** 110101**	161203 110101 110101 110101		110101	
Latin ce Computational Biology Computer Science Cyber Criminology d Atmospheric Science	<ul> <li>111920: Greek</li> <li>111930: Latin</li> <li>116650: Computational Biology - Computer Science</li> <li>116610: Computer Science (BA)</li> <li>116612: Computer Programming and Applications</li> <li>116613: Computer Programming and Applications (Panama City Campus)</li> <li>116615: CS-Math / FSU-Teach</li> <li>116620: Computer and Network Systems Administration</li> <li>116645: Cyber Security</li> <li>116655: Cyber Criminology</li> <li>116660: Cyber Criminology - Computer Science</li> </ul>	161202 161203 261104 110101** 110101** 110101** 110101** 110101**	161203 110101 110101 110101		110101	
Latin ce Computational Biology Computer Science Cyber Criminology d Atmospheric Science	<ul> <li>111920: Greek</li> <li>111930: Latin</li> <li>116650: Computational Biology - Computer Science</li> <li>116610: Computer Science (BA)</li> <li>116612: Computer Programming and Applications</li> <li>116613: Computer Programming and Applications (Panama City Campus)</li> <li>116615: CS-Math / FSU-Teach</li> <li>116620: Computer and Network Systems Administration</li> <li>116645: Cyber Scininology</li> <li>116655: Cyber Criminology - Computer Science</li> <li>116030: Environmental Science and Policy</li> </ul>	161202 161203 261104 110101** 110101** 110101** 110101** 430403 030104	161203 110101 110101 110101		110101	
Latin ce Computational Biology Computer Science Cyber Criminology d Atmospheric Science	<ul> <li>111920: Greek</li> <li>111930: Latin</li> <li>116650: Computational Biology - Computer Science</li> <li>116610: Computer Science (BA)</li> <li>116612: Computer Programming and Applications</li> <li>116613: Computer Programming and Applications (Panama City Campus)</li> <li>116615: CS-Math / FSU-Teach</li> <li>116620: Computer and Network Systems Administration</li> <li>116645: Cyber Sciencity</li> <li>116655: Cyber Criminology</li> <li>116660: Cyber Criminology - Computer Science</li> <li>116030: Environmental Science and Policy</li> <li>116031: Environmental Science</li> </ul>	161202 161203 261104 110101** 110101** 110101** 110101** 110101** 430403 030104 030104	161203 110101 110101 110101		110101	
Latin ce Computational Biology Computer Science Cyber Criminology d Atmospheric Science Environmental Science	<ul> <li>111920: Greek</li> <li>111930: Latin</li> <li>116650: Computational Biology - Computer Science</li> <li>116610: Computer Science</li> <li>116611: Computer Science (BA)</li> <li>116612: Computer Programming and Applications</li> <li>116613: Cos-Math / FSU-Tcach</li> <li>116620: Computer and Network Systems Administration</li> <li>116655: Cyber Criminology</li> <li>116655: Cyber Criminology - Computer Science</li> <li>116030: Environmental Science and Policy</li> <li>116031: Environmental Science / FSU-Teach</li> <li>116010: Geology</li> <li>116040: Meteorology</li> </ul>	161202 161203 261104 110101** 110101** 110101** 110101** 110101** 430403 030104 030104 030104 400601 400601	161203 110101 110101 110101 110101			
Latin ce Computational Biology Computer Science Cyber Criminology d Atmospheric Science Environmental Science Geology	<ul> <li>111920: Greek</li> <li>111930: Latin</li> <li>116650: Computational Biology - Computer Science</li> <li>116610: Computer Science (BA)</li> <li>116611: Computer Programming and Applications</li> <li>116613: Computer Programming and Applications (Panama City Campus)</li> <li>116615: CS-Math / FSU-Teach</li> <li>116620: Computer and Network Systems Administration</li> <li>116645: Cyber Security</li> <li>116655: Cyber Criminology</li> <li>116660: Cyber Criminology - Computer Science</li> <li>116030: Environmental Science and Policy</li> <li>116031: Environmental Science / FSU-Teach</li> <li>116032: Environmental Science / FSU-Teach</li> <li>116030: Environmental Science / FSU-Teach</li> <li>116030: Environmental Science / FSU-Teach</li> <li>116010: Geology</li> </ul>	161202 161203 261104 110101** 110101** 110101** 110101** 110101** 430403 030104 030104 030104 400601	161203 110101 110101 110101 110101 400601		400601 400401	
Latin ce Computational Biology Computer Science Cyber Criminology d Atmospheric Science Environmental Science Geology	<ul> <li>111920: Greek</li> <li>111930: Latin</li> <li>116650: Computational Biology - Computer Science</li> <li>116610: Computer Science</li> <li>116611: Computer Science (BA)</li> <li>116612: Computer Programming and Applications</li> <li>116613: Computer Programming and Applications (Panama City Campus)</li> <li>116615: CS-Math / FSU-Teach</li> <li>116620: Computer and Network Systems Administration</li> <li>116645: Cyber Scininology</li> <li>116655: Cyber Criminology - Computer Science</li> <li>116030: Environmental Science and Policy</li> <li>116031: Environmental Science</li> <li>116040: Geology</li> <li>116040: Meteorology</li> <li>116040: Meteorology</li> <li>116040: Meteorology</li> <li>116040: Applied Geosciences / FSU-Teach</li> <li>116020: Oceanography</li> </ul>	161202 161203 261104 110101** 110101** 110101** 110101** 110101** 430403 030104 030104 030104 400601 400601	161203 110101 110101 110101 110101 110101 400601 400401 400607		400601 400401 400607	
Latin ce Computational Biology Computer Science Cyber Criminology d Atmospheric Science Environmental Science Geology Meteorology	<ul> <li>111920: Greek</li> <li>111930: Latin</li> <li>116650: Computational Biology - Computer Science</li> <li>116610: Computer Science (BA)</li> <li>116612: Computer Programming and Applications</li> <li>116613: Computer Programming and Applications (Panama City Campus)</li> <li>116615: CS-Math / FSU-Teach</li> <li>116620: Computer and Network Systems Administration</li> <li>116655: Cyber Scininology</li> <li>116660: Cyber Criminology - Computer Science</li> <li>116030: Environmental Science and Policy</li> <li>116031: Environmental Science</li> <li>116032: Environmental Science / FSU-Teach</li> <li>116010: Geology</li> <li>116050: Applied Geosciences / FSU-Teach</li> <li>116020: Oceanography</li> <li>116021: Biological Oceanography</li> </ul>	161202 161203 261104 110101** 110101** 110101** 110101** 110101** 430403 030104 030104 030104 400601 400601	161203 110101 110101 110101 110101 110101 400601 400601 400607 400607		400601 400401 400607 400607	
Latin ce Computational Biology Computer Science Cyber Criminology d Atmospheric Science Environmental Science Geology Meteorology	<ul> <li>111920: Greek</li> <li>111930: Latin</li> <li>116650: Computational Biology - Computer Science</li> <li>116610: Computer Science</li> <li>116611: Computer Science (BA)</li> <li>116612: Computer Programming and Applications</li> <li>116613: Computer Programming and Applications (Panama City Campus)</li> <li>116615: CS-Math / FSU-Teach</li> <li>116620: Computer and Network Systems Administration</li> <li>116655: Cyber Sceurity</li> <li>116655: Cyber Criminology - Computer Science</li> <li>116030: Environmental Science and Policy</li> <li>116031: Environmental Science / FSU-Teach</li> <li>116010: Geology</li> <li>116040: Meteorology</li> <li>116040: Meteorology</li> <li>116040: Meteorology</li> <li>116020: Cocanography</li> <li>116021: Biological Oceanography</li> <li>116022: Chemical Oceanography</li> </ul>	161202 161203 261104 110101** 110101** 110101** 110101** 110101** 430403 030104 030104 030104 400601 400601	161203 110101 110101 110101 110101 110101 400601 400601 400607 400607 400607		400601 400401 400607 400607 400607	
Latin ce Computational Biology Computer Science Cyber Criminology d Atmospheric Science Environmental Science Geology Meteorology	<ul> <li>111920: Greek</li> <li>111930: Latin</li> <li>116650: Computational Biology - Computer Science</li> <li>116610: Computer Science (BA)</li> <li>116612: Computer Programming and Applications</li> <li>116613: Computer Programming and Applications (Panama City Campus)</li> <li>116615: CS-Math / FSU-Teach</li> <li>116620: Computer and Network Systems Administration</li> <li>116645: Cyber Sceurity</li> <li>116655: Cyber Sceurity</li> <li>116655: Cyber Criminology</li> <li>116660: Cyber Criminology - Computer Science</li> <li>116030: Environmental Science and Policy</li> <li>116031: Environmental Science / FSU-Teach</li> <li>116010: Geology</li> <li>116040: Meteorology</li> <li>116040: Meteorology</li> <li>116020: Oceanography</li> <li>116021: Biological Oceanography</li> <li>116023: Geological Oceanography</li> </ul>	161202 161203 261104 110101** 110101** 110101** 110101** 110101** 430403 030104 030104 030104 400601 400601	161203 110101 110101 110101 110101 10101 400601 400601 400607 400607 400607 400607		400601 400401 400607 400607 400607 400607	
Latin ce Computational Biology Computer Science Cyber Criminology d Atmospheric Science Environmental Science Geology Meteorology	<ul> <li>111920: Greek</li> <li>111930: Latin</li> <li>116650: Computational Biology - Computer Science</li> <li>116610: Computer Science</li> <li>116611: Computer Science (BA)</li> <li>116612: Computer Programming and Applications</li> <li>116613: Computer Programming and Applications (Panama City Campus)</li> <li>116615: CS-Math / FSU-Teach</li> <li>116620: Computer and Network Systems Administration</li> <li>116655: Cyber Sceurity</li> <li>116655: Cyber Criminology</li> <li>116660: Cyber Criminology - Computer Science</li> <li>116030: Environmental Science and Policy</li> <li>116031: Environmental Science / FSU-Teach</li> <li>116010: Geology</li> <li>116040: Meteorology</li> <li>116040: Meteorology</li> <li>116020: Oceanography</li> <li>116021: Biological Oceanography</li> <li>116022: Chemical Oceanography</li> </ul>	161202 161203 261104 110101** 110101** 110101** 110101** 110101** 430403 030104 030104 030104 400601 400601	161203 110101 110101 110101 110101 110101 400601 400601 400607 400607 400607		400601 400401 400607 400607 400607	
	Law Enforcement Intelligence Public Safety and Security Nurse Anesthesia Nurse Anesthesia Practice (AP) Professional Communication Recreation, Tourism, and Events res Anthropology :: Other Departmental Units Neuroscience STEM Teaching Interdisciplinary Data Science	Law Enforcement Intelligence 442015: Law Enforcement Intelligence 94bile Safety and Security 442012: Law Enforcement Intelligence 442014: Crime Seene Investigations 742014: Crime Seene Intervestigations 742014: Crime Seene Intervestigation 842014: Crime Seene Intervestigation 842014: Crime Seene Intervestigation 842014: Crime Seene Intervestigation 842014: Crime Seene Intervestigation 8420144: Crimeinstry Intervestigation 842	Law Enforcement Intelligence 462015: Law Enforcement Intelligence 430107 Public Safety and Security 462012: Law Enforcement Intelligence 430107 462012: Law Enforcement Intelligence 430107 462012: Law Enforcement Intelligence 430107 462012: Law Enforcement Intelligence 430107 462012: Car Security 462012: Nurse Anesthesia Practice (NP) Professional Communication 463001: Nurse Anesthesia Practice (MP) Professional Communication 463001: Operate and Public Communication 463003: Operate and Public Chemistry 11011: Data Science - Sternific Computing 11012: Data Science - Sternific Computing 11012: Data Science - Sternific Computing 11012: Data Science - Sternific Computing 261014 Neuroscience 11110: Biology / Esuce Anthenatics 400509 Chemical Science 11160: Chemical Science / FSU-Teach 400599 Chemistry 111612: Biochemistry 400501 111613: Andread Chemistry 400501 111614: Audera Chemistry 400501 111614: Audera Chemistry 400501 111613: Audera Chemistry 400501 111614: Audera Chemistry 400501 111614: Audera Chemistry 400501 111614: Audera Chemistry 111615 Operate Chemistry 400501 111614: Nuclear Chemistry 400501 111614:	Law Enforcement Intelligence         430408           Pablic Safety and Security         462015: Law Enforcement Intelligence         430107           462015: Claw Enforcement Intelligence         430107           Nurse Anesthesia         46001: Nurse Anesthesia         513804           Nurse Anesthesia         46001: Professional Communication         090900           463003: Organizational Management and Communication         090900         090900           Recreation, Tourism, and Events         461005: Recreation, Tourism, and Events (teach out, moved to Hoppialiny)         310301           Co Dher Departmental Units         110510: Anthropology         450201         450201           Neuroscience         115201: Neuroscience         307001           STEM Teaching         11222: College STEM Teaching         131205           Interdisciplinary Data Science         307001         307001           110011: Data Science - Steintific Computing         307001           11011: Data Science - Steintific Computing         307001           11011: Data Science - Steintific Computing         307001           Computational Biology	Let Functioner Public Safery and Security40015 Law Enforcement Polentions40017 40014 (40014 Crime Securit Protectingtons40017 40014 (40014 Crime Securit Protectingtons)40017 40014 (40014 Crime Securit Protectingtons)40017 40016 (40016 Crime Securit Protectingtons)40017 40016 (40016 Crime Securit Protectingtons)40017 40010 Crime Securit Protectingtons)50000 40000 Crime Securit Protectingtons50000 40000 Crime Securit Protecting Crime Security40001 Crime Securit Protecting Crime Protecting Crime Securit Protecting Protecting Protecting Protecting Protecting Protecting Protect	Law Enforcement Intelligence         45005           Public Safety and Security         462012.1 zw Enforcement Intelligence         45007           Nore Anesthesia         462012.1 zw Enforcement Intelligence         45007           Nore Anesthesia         462001.2 Law Enforcement Intelligence         45007           Nore Anesthesia         462001.2 Law Enforcement Intelligence         45007           Nore Anesthesia         460001. Nurse Anesthesia         513604           Nurse Anesthesia         460001. Nurse Anesthesia         513604           Autorentility         70070         900900           Recreation, Tourism, and Events         46000. Recreation, Tourism, and Events (teach our, moved to Hospital)         30001           Notrobelogy         110510. Anthropology         450201         450201           Nettoretime         11501. Netroscience         20101         20101           STEM Traching         112012. College STEM Traching         307001         20101           Interdisciplinary Das Science         10010. Das Science. Conputer Science         307001         20101           Computational Biology         111102. Biological Science         20101         20101         20101           Compartitical Biological Science         11102. Biological Science         201001         20101         20101 </td

/ Denartme	ent / Program	Major Code : Major Code Description	BACH	MAST	I Offered at FSU by Degree C SPEC DOCT
/ Departine	0		DACII	WIA51	
	Physical Environmental Sciences	116033: Physical Environmental Sciences			409999
English					
	Creative Writing	114216: Creative Writing (MFA)		231302	
	English	114210: Rhetoric and Composition		230101	230101
		114212: Literature, Media, and Culture	230101	230101	230101
		114215: Creative Writing	230101		230101
		114219: Editing, Writing, and Media	230101		
History		Trippin Educing, writing, and Media	250101		
riistory		445040.11	E 404.04	E 401.01	E 101.01
	History	115210: History	540101	540101	540101
		115211: Public History		540101	
Humanities					
Institute of Mo	olecular Biophysics				
	Molecular Biophysics	117710: Molecular Biophysics			260206
	* *	117711: Biochemistry, Molecular and Cell Biology			260206*
		117712: Computational Structural Biology			260206
Mathematics		11//12. Computational officeratal biology			200200
wathematics		110	501001		
	Actuarial Science	116820: Actuarial Science	521304		
	Mathematics	116810: Mathematics	270101	270101	270101
		116811: Applied and Computational Mathematics	270101	270101	270101
		116813: Financial Mathematics		270101	270101
		116815: Biomathematics	270101	270101	270101
		116816: Mathematics / FSU-Teach	270101		
Modern I	ages and Linguistics		270101		
mouern Langu	0 0	117170; Chinese L. 1. 0.1;	4 10200	1/0202	
	East Asian Languages and Cultures	117170: Chinese Language and Culture	160399	160399	
		117171: Japanese Language and Culture	160399	160399	
		117172: Chinese and Japanese	160399		
		117173: Chinese / Business	160399		
		117174: Japanese / Business	160399		
	French	117110: French	160901	160901	160901
		117111: French / Business	160901		
		117112: French and Russian	160901		
		117113: French and Spanish	160901		
		117114: French and German	160901		
		117115: French and Italian	160901		
	German	117120: German	160501	160501	
		117121: German / Business	160501		
		117122: German and Russian	160501		
		117123: German and Spanish	160501		
		-			
		117124: German and Italian	160501		
		117125: German Studies		160501	
	Italian	117160: Italian	160902		
		117161: Italian / Business	160902		
		117162: Italian and Russian	160902		
		117163: Italian and Spanish	160902		
	Italian Studies	117164: Italian Studies		050126	
	Linguistics	117190: General Linguistics	160102		
	Linguistics	5	160102		
		117191: Linguistics and Languages			
	Middle Eastern Studies	117180: Middle Eastern Studies	050108		
	Russian	117130: Russian	160402		
		117131: Russian / Business	160402		
		117132: Russian and Spanish	160402		
	Slavic	117150: Slavic		160400	
	Spanish	117140: Spanish	160905	160905	160905
	- r	117141: Spanish / Business	160905		.00705
Dhilo'		11/171. opanisii / Dusiness	100705		
Philosophy	1 1	447/40 DI 1 1		20010	·
	Philosophy	117610: Philosophy	380101	380101	380101
		117620: Philosophy of Science		380101	
Physics					
	Physical Science	118140: Physical Science	400899		
		118151: Physical Science / FSU-Teach	400899		
	Physics	118110: Physical Science / 188 Teach	400801	400801*	400801
		118110: Physics 118111: Physics and Astrophysics	400801	100001	-100001
		118112: Physics and Materials	400801		
Psychology					
	Neuroscience	118440: Behavioral Neuroscience	261501**		
		118440: Neuroscience - Psychology			261501*
	Psychology	118409: Psychobiology		420101	
		118410: Psychology	420101**	420101	420101
		118412: Clinical Psychology	,20101	420101*	420101
		118414: Cognitive Psychology		420101*	420101
		118415: Developmental Psychology		420101*	420101
		118416: Social Psychology		420101*	420101
		118417: Applied Behavior Analysis (PC Campus)		420101	
Religion		· · · · · · · · · · · · · · · · · · ·			
	Religion	118610: Religion	380201	380201	380201
0	Religion	118610: Religion		360201	580201
0	0	ALONAL DUP 1 AND 1			
0	0	118611: Religion and Classics	380201		
5		118611: Religion and Classics 118612: Human Rights and Social Justice	380201 380201		
5	Interdisciplinary Humanities	-			

			2				
				Degree Leve	l Offered at FS	U by Degree	CIP
College / D	Department / Program	Major Code : Major Code Description	BACH	MAST	SPEC	DOCT	PROF
Scie	entific Computing						
	Computational Science	114010: Computational Science	303001	303001		303001	
		114011: Prof Science Master's in Computational Science		303001		202001	
		114020: Computational Science (Atmospheric Science) 114021: Computational Science (Biochemistry)				303001 303001	
		114022: Computational Science (Biological Science)				303001	
		114023: Computational Science (Geological Sciences)				303001	
		114024: Computational Science (Material Science)				303001	
		114025: Computational Science (Physics)				303001	
		114026: Computational Science (Fire Dynamics)				303001	
		117510: Computational Science (Geophysical Fluid Dynamics)				303001	
Stat	tistics						
	Biostatistics	119311: Biostatistics	070504	261102		261102	
	Statistics	119310: Statistics 119312: Statistical Data Science	270501	270501 270501		270501	
College of Bu	siness	119312. Statistical Data Science		270301			
-	counting						
	Accounting	210110: Accounting	520301**				
	_	210111: Assurance Services		520301			
		210112: Accounting Information Systems		520301			
		210113: Taxation		520301			
		210114: Corporate Accounting		520301			
		210115: Assurance and Advisory Services		520301			
		210116: Accounting - Generalist		520301			
Bus	siness Administration		500101**	500101		500101	
	Business Administration	211310: Business Administration (B offered at PC campus only) 211311: Accounting	520101**	520101		520101 520101	
		211311: Accounting 211312: Finance				520101	
		211312: Pinalee 211313: Management Information Systems				520101 520101	
		211314: Management				520101	
		211315: Marketing				520101	
		211316: Risk Management and Insurance				520101	
		211317: Hospitality and Tourism Management		520101			
		211322: Organizational Behavior and Human Resources				520101	
		211324: Strategy				520101	
Bus	siness Analytics, Information Systems and Supply Chain						
	Business Analytics	217013: Business Analytics		307102		520101	
	Management Information Systems	217010: Management Information Systems 217012: Management Information Systems	521201**	521201		520101	
		217012: Management Information Systems 216514: Management Information Systems	521201** 521201**	521201 521201			
		216810: Management Information Systems	521201**	521201 521201			
Fina	ance						
	Finance	214310: Finance	520801**	270305			
Mar	nagement						
	Management	216610: Management	520201**	520201			
		216612: Human Resource Management	520201**				
Mar	rketing	216710: Marketing	E 21 401 **				
	Marketing	216/10: Marketing 216711: Professional Sales	521401** 521401**				
		216712: Retail Management	521401				
Risk	k Management/Insurance, Real Estate and Legal Studies	210/12. retain management	521101				
	Real Estate	216220: Real Estate	521501**				
	Risk Management and Insurance	216210: Risk Management and Insurance	521701**	521701			
College of Co	mmunication and Information						
Sch	nool of Communication						
	Communication	410111: Mass Communication				090199*	
		410112: Speech Communication				090199*	
	Commission of Disk Matic Station	410114: Communication Theory and Research 410115: Media / Communication Studies	000703**			090199	
	Communication and Digital Media Studies	410115: Media / Communication Studies 410136: Media and Communication Studies	090702**	090702			
		410153: Digital Media Production	090702**	090702			
		410155: Digital Media Froduction 410154: Public Interest Media and Communication	050702	090702			
	Professional Communication	410140: Advertising	090900**				
		410141: Public Relations	090900**				
		410142: Integrated Marketing and Management Communication		090900			
Sch	nool of Communication Science and Disorders						
	Communication Science and Disorders	418510: Communication Science and Disorders	510204**	510204		510204	
Sch	nool of Information	41/502. To fe anno 1 a		110404	110.101	110404	
	Information	416523: Information		110401	110401	110401	
	Information Technology	416525: Information Science & Technology 416530: Information Technology	110103	110401 110103			
	monnation reelhology	416530: Information Technology 416540: Information Communication and Technology	110103	110103			
College of Cri	iminology and Criminal Justice	in mornation communication and Actinology	110105				
	minology						
	Criminology	349410: Criminology	430104	430104		430104	
		349411: Criminal Justice Studies		430104			
	Cyber Criminology	349412: Cyber Criminology - Criminology	430403				

				Degree Level	Offered at FSU	U by Degree C	CIP
ege / Departme	nt / Program	Major Code : Major Code Description	BACH	MAST	SPEC	DOCT	PROI
ge of Education							
Education : Oth	her Departmental Units						
	Athletic Coaching	220010: Athletic Coaching		131314			
Educational Le	adership and Policy Studies						
	Educational Leadership and Policy	220604: Educational Leadership / Administration		130401	130401	130401	
		220614: Education Policy and Evaluation		130401	130401*	130401	
	Foundations of Education	220609: International and Multicultural Education		130901		130901	
		220613: History and Philosophy of Education		<del>130901</del>		130901*	
	Higher Education	220602: Higher Education		130406		130406	
Educational Psy	ychology and Learning Systems						
	Counseling and Human Systems	220305: School Psychology		131101*	131101		
		220314: Career Counseling		131101*	131101		
		220315: Clinical Mental Health Counseling		131101	131101		
		220316: School Counseling		131101	131101		
	Counseling Psychology and Human Systems	220309: Counseling Psychology and School Psychology (Combined Program)				131101	
	Educational Psychology	220306: Learning and Cognition		422806	422806*	422806	
		220312: Sports Psychology		422806		422806	
	Instructional Systems and Learning Technologies	220308: Learning Design and Performance Technology				130501	
		220311: Instructional Systems and Learning Technologies		130501		130501	
	Measurement and Statistics	220301: Measurement and Statistics		130603		130603	
School of Teach							
	Curriculum and Instruction	220914: Visual Disabilities Studies		130301			
		220980: Special Education		130301	130301	130301	
		220981: Autism Spectrum Disorders		130301			
		220982: Special Education Teaching		130301			
					130301		
		220984: Elementary Education		130301	130301	120201	
		220984: Elementary Education		130301	130301	130301	
		220985: Early Childhood Education		130301	130301	130301	
		220986: English Education		130301	<del>130301</del>	130301	
		220987: English Teaching		130301			
		220989: Foreign and Second Language Education		130301	130301	130301	
		220990: Mathematics Education		130301	130301	130301	
		220992: Reading Education and Language Arts		130301	130301	130301	
		220993: Science Education		130301	130301	130301	
		220994: Social Science Education		130301	130301	130301	
		220995: Social Science Teaching		130301			
		220996: Teaching English to Speakers of Other Languages (TESOL)		130301			
	Elementary Education	220919: Elementary Education	131202**				
		220921: Education in Elementary Schools	131202**				
	English Education	220903: English Education	131305				
	Social Science Education	220909: Social Science Education	131317				
	Special Education	220922: Special Education Teaching	131001**				
	STEM Teaching	220940: Secondary STEM Teaching / FSU-Teach	131205*				
	Visual Disabilities	220913: Visual Disabilities	131009**				
	visual Distributives	220914: Visual Disabilities Studies	131009**				
		220915: Visual Disabilities Education	131009**				
Sport Managerr	pent	220715. Visual Disabilities Education	151005				
Sport Manager	Sport Management	220410: Sport Management	310504**	310504		310504	
o of Engineering	sport management	220410. sport Management	510504	510504		510504	
ge of Engineering	West Deserves and Units						
Engineering : C	Other Departmental Units						
	Materials Science and Engineering	550010: Materials Science and Engineering		401001		401001	
Chemical and F	Biomedical Engineering						
	Biomedical Engineering	556080: Biomedical Engineering		140501		140501	
		556081: Cell & Bioprocess Engineering	140501				
		556082: Biomaterials & Polymers Engineering	140501				
		ssooo2. Diomateriais et l'orymers raighteering					
		556083: Imaging & Signal Processing Engineering	140501				
	Chemical Engineering		140501 140701	140701		140701	
	Chemical Engineering	556083: Imaging & Signal Processing Engineering		140701		140701	
	Chemical Engineering	556083: Imaging & Signal Processing Engineering 556010: Chemical Engineering	140701	140701		140701	
	Chemical Engineering	556083: Imaging & Signal Processing Engineering 556010: Chemical Engineering 556011: Chemical - Environmental Engineering	140701 <del>140701</del>	140701		140701	
	Chemical Engineering	556083: Imaging & Signal Processing Engineering 556010: Chemical Engineering 556011: Chemical - Environmental Engineering 556012: Chemical - Bioengineering 556013: Chemical - Materials Engineering	140701 <del>140701</del> <del>140701</del> 140701	140701		140701	
Civil and Envir		556083: Imaging & Signal Processing Engineering 556010: Chemical Engineering <del>556011: Chemical - Environmental Engineering 556012: Chemical - Bioengineering</del>	140701 <del>140701</del> <del>140701</del>	140701		140701	
Civil and Enviro	onmental Engineering	556083: Imaging & Signal Processing Engineering 556010: Chemical Engineering 556011: Chemical - Environmental Engineering 556012: Chemical - Bioengineering 556013: Chemical - Materials Engineering 556014: Chemical - Biomedical Engineering	140701 <del>140701</del> <del>140701</del> 140701 140701				
Civil and Enviro		556083: Imaging & Signal Processing Engineering     556010: Chemical Engineering <del>556011: Chemical - Environmental Engineering     556012: Chemical - Bioengineering     556013: Chemical - Materials Engineering     556014: Chemical - Biomedical Engineering     555010: Civil Engineering </del>	140701 140701 140701 140701 140701 140801	140701 140801		140701 140801	
Civil and Envire	onmental Engineering	556083: Imaging & Signal Processing Engineering     556010: Chemical Engineering <del>556011: Chemical - Environmental Engineering     556012: Chemical - Bioengineering     556013: Chemical - Materials Engineering     556014: Chemical - Biomedical Engineering     555010: Civil Engineering     555020: Civil-Environmental Engineering </del>	140701 <del>140701</del> <del>140701</del> 140701 140701	140801			
	onmental Engineering Civil Engineering	556083: Imaging & Signal Processing Engineering     556010: Chemical Engineering <del>556011: Chemical - Environmental Engineering     556012: Chemical - Bioengineering     556013: Chemical - Materials Engineering     556014: Chemical - Biomedical Engineering     555010: Civil Engineering </del>	140701 140701 140701 140701 140701 140801				
	onmental Engineering Civil Engineering Computer Engineering	<ul> <li>556083: Imaging &amp; Signal Processing Engineering</li> <li>556010: Chemical Engineering</li> <li>556011: Chemical - Environmental Engineering</li> <li>556012: Chemical - Bioengineering</li> <li>556013: Chemical - Biomedical Engineering</li> <li>556014: Chemical - Biomedical Engineering</li> <li>555010: Civil Engineering</li> <li>555020: Civil-Environmental Engineering</li> <li>555030: Civil Engineering - MEng</li> </ul>	140701 140701 140701 140701 140701 140801 140801	140801			
	onmental Engineering Civil Engineering Computer Engineering Computer Engineering	556083: Imaging & Signal Processing Engineering 556010: Chemical Engineering 556011: Chemical - Environmental Engineering 556012: Chemical - Bioengineering 556013: Chemical - Materials Engineering 556014: Chemical - Biomedical Engineering 555010: Civil Engineering 555020: Civil Engineering 555030: Civil Engineering - MEng 558020: Computer Engineering	140701 <del>140701</del> <del>140701</del> 140701 140701 140801 140801 140901	140801 140801		140801	
Electrical and C	onmental Engineering Civil Engineering Computer Engineering Electrical Engineering Electrical Engineering	<ul> <li>556083: Imaging &amp; Signal Processing Engineering</li> <li>556010: Chemical Engineering</li> <li>556011: Chemical - Environmental Engineering</li> <li>556012: Chemical - Bioengineering</li> <li>556013: Chemical - Biomedical Engineering</li> <li>556014: Chemical - Biomedical Engineering</li> <li>555010: Civil Engineering</li> <li>555020: Civil-Environmental Engineering</li> <li>555030: Civil Engineering - MEng</li> </ul>	140701 140701 140701 140701 140701 140801 140801	140801			
Electrical and C	onmental Engineering Civil Engineering Computer Engineering Computer Engineering Electrical Engineering Manufacturing Engineering	<ul> <li>556083: Imaging &amp; Signal Processing Engineering</li> <li>556010: Chemical Engineering</li> <li>556011: Chemical - Environmental Engineering</li> <li>556012: Chemical - Bioengineering</li> <li>556013: Chemical - Materials Engineering</li> <li>556014: Chemical - Biomedical Engineering</li> <li>555010: Civil Engineering</li> <li>555020: Civil-Environmental Engineering</li> <li>555030: Civil Engineering - MEng</li> <li>558020: Computer Engineering</li> <li>558010: Electrical Engineering</li> </ul>	140701 <del>140701</del> <del>140701</del> 140701 140801 140801 140901 141001	140801 140801 141001		140801 141001	
Electrical and C	onmental Engineering Civil Engineering Computer Engineering Electrical Engineering Electrical Engineering	556083: Imaging & Signal Processing Engineering 556010: Chemical Engineering 556014: Chemical - Environmental Engineering 556012: Chemical - Bioengineering 556013: Chemical - Materials Engineering 556014: Chemical - Biomedical Engineering 555010: Civil Engineering 555020: Civil-Environmental Engineering 555030: Civil Engineering - MEng 558020: Computer Engineering 558010: Electrical Engineering 558010: Electrical Engineering	140701 <del>140701</del> <del>140701</del> 140701 140701 140801 140801 140901	140801 140801 141001 143501		140801	
Electrical and C	onmental Engineering Civil Engineering Computer Engineering Computer Engineering Electrical Engineering Manufacturing Engineering	<ul> <li>556083: Imaging &amp; Signal Processing Engineering</li> <li>556010: Chemical Engineering</li> <li>556011: Chemical - Environmental Engineering</li> <li>556012: Chemical - Bioengineering</li> <li>556013: Chemical - Materials Engineering</li> <li>556014: Chemical - Biomedical Engineering</li> <li>555010: Civil Engineering</li> <li>555020: Civil-Environmental Engineering</li> <li>555030: Civil Engineering - MEng</li> <li>558020: Computer Engineering</li> <li>558010: Electrical Engineering</li> </ul>	140701 <del>140701</del> <del>140701</del> 140701 140801 140801 140901 141001	140801 140801 141001		140801 141001	
Electrical and C	onmental Engineering Civil Engineering Computer Engineering Computer Engineering Electrical Engineering Manufacturing Engineering	556083: Imaging & Signal Processing Engineering 556010: Chemical Engineering 556014: Chemical - Environmental Engineering 556012: Chemical - Bioengineering 556013: Chemical - Materials Engineering 556014: Chemical - Biomedical Engineering 555010: Civil Engineering 555020: Civil-Environmental Engineering 555030: Civil Engineering - MEng 558020: Computer Engineering 558010: Electrical Engineering 558010: Electrical Engineering	140701 <del>140701</del> <del>140701</del> 140701 140801 140801 140901 141001	140801 140801 141001 143501		140801 141001	
Electrical and C	onmental Engineering Civil Engineering Computer Engineering Computer Engineering Electrical Engineering Manufacturing Engineering	<ul> <li>556083: Imaging &amp; Signal Processing Engineering</li> <li>556010: Chemical Engineering</li> <li>556014: Chemical - Bioengineering</li> <li>556013: Chemical - Bioengineering</li> <li>556014: Chemical - Biomedical Engineering</li> <li>555010: Civil Engineering</li> <li>555020: Civil-Environmental Engineering</li> <li>555030: Civil Engineering - MEng</li> <li>558020: Computer Engineering</li> <li>558010: Electrical Engineering</li> <li>558010: Electrical Engineering</li> <li>557010: Industrial Engineering</li> <li>557011: Engineering Management</li> </ul>	140701 <del>140701</del> <del>140701</del> 140701 140801 140801 140901 141001	140801 140801 141001 143501 143501		140801 141001	
Electrical and C	onmental Engineering Civil Engineering Computer Engineering Computer Engineering Electrical Engineering Manufacturing Engineering	<ul> <li>556083: Imaging &amp; Signal Processing Engineering</li> <li>556010: Chemical Engineering</li> <li>556012: Chemical - Environmental Engineering</li> <li>556013: Chemical - Bioengineering</li> <li>556014: Chemical - Biomedical Engineering</li> <li>555010: Civil Engineering</li> <li>555020: Civil-Environmental Engineering</li> <li>555030: Civil Engineering - MEng</li> <li>558020: Computer Engineering</li> <li>558010: Electrical Engineering</li> <li>558010: Electrical Engineering</li> <li>557010: Industrial Engineering</li> <li>557011: Engineering Management</li> <li>557012: Global Manufacturing</li> </ul>	140701 <del>140701</del> <del>140701</del> 140701 140801 140801 140901 141001	140801 140801 141001 143501 143501 143501*		140801 141001	
Electrical and C	onmental Engineering Civil Engineering Computer Engineering Electrical Engineering Manufacturing Engineering Industrial Engineering Systems Engineering	<ul> <li>556083: Imaging &amp; Signal Processing Engineering</li> <li>556010: Chemical Engineering</li> <li>556011: Chemical - Environmental Engineering</li> <li>556012: Chemical - Biomedical Engineering</li> <li>556014: Chemical - Biomedical Engineering</li> <li>555010: Civil Engineering</li> <li>555020: Civil-Environmental Engineering</li> <li>555030: Civil Engineering - MEng</li> <li>558020: Computer Engineering</li> <li>558010: Electrical Engineering</li> <li>558010: Electrical Engineering</li> <li>557010: Industrial Engineering</li> <li>557010: Industrial Engineering</li> <li>557012: Global Manufacturing</li> <li>557013: Engineering Management</li> <li>557013: Engineering Management in Orthoties and Prosthetics</li> </ul>	140701 <del>140701</del> <del>140701</del> 140701 140801 140801 140901 141001	140801 140801 141001 143501 143501 143501* <del>143501</del>		140801 141001	
Electrical and C Industrial and N	onmental Engineering Civil Engineering Computer Engineering Electrical Engineering Manufacturing Engineering Industrial Engineering Systems Engineering gineering	<ul> <li>556083: Imaging &amp; Signal Processing Engineering</li> <li>556010: Chemical Engineering</li> <li>556011: Chemical - Environmental Engineering</li> <li>556012: Chemical - Bioengineering</li> <li>556013: Chemical - Materials Engineering</li> <li>556014: Chemical - Biomedical Engineering</li> <li>555010: Civil Engineering</li> <li>555020: Civil-Environmental Engineering</li> <li>555030: Civil-Environmental Engineering</li> <li>555030: Civil Engineering - MEng</li> <li>558020: Computer Engineering</li> <li>558010: Electrical Engineering</li> <li>557010: Industrial Engineering</li> <li>557011: Engineering Management</li> <li>557012: Global Manufacturing</li> <li>557014: Engineering Management in Orthotics and Prosthetics</li> <li>557014: Systems Engineering</li> </ul>	140701 <del>140701</del> <del>140701</del> 140701 140801 140801 140901 141001 143501	140801 140801 141001 143501 143501 143501 143501 142701		140801 141001 143501	
Electrical and C Industrial and N	onmental Engineering Civil Engineering Computer Engineering Electrical Engineering Manufacturing Engineering Industrial Engineering Systems Engineering	<ul> <li>556083: Imaging &amp; Signal Processing Engineering</li> <li>556010: Chemical Engineering</li> <li>556011: Chemical - Environmental Engineering</li> <li>556012: Chemical - Biomedical Engineering</li> <li>556014: Chemical - Biomedical Engineering</li> <li>555010: Civil Engineering</li> <li>555020: Civil-Environmental Engineering</li> <li>555030: Civil Engineering - MEng</li> <li>558020: Computer Engineering</li> <li>558010: Electrical Engineering</li> <li>558010: Electrical Engineering</li> <li>557010: Industrial Engineering</li> <li>557010: Industrial Engineering</li> <li>557011: Engineering Management</li> <li>557012: Global Manufacturing</li> <li>557013: Engineering Management in Orthoties and Prosthetics</li> </ul>	140701 <del>140701</del> <del>140701</del> 140701 140801 140801 140901 141001	140801 140801 141001 143501 143501 143501* <del>143501</del>		140801 141001	

Demostration				Degree Leve	Offered at F	SU by Degree	CIP
ge / Departine	ent / Program	Major Code : Major Code Description	BACH	MAST	SPEC	DOCT	P
of Fine Arts							
Art							
	Studio Art	420610: Studio Art	500702*,**	500702			
A at T de cotie a		420620: Studio Art (BA)	500702				
Art Education	Art Education	420711: Art Education		131302*	131302	131302	
	Art Education	420714: Art Teaching		131302*	151502	151502	
		420715: Museum Education and Visitor-centered Curation		131302		131302	
		420716: Arts Administration				131302	
		420720: Art Therapy Research and Practice				131302	
	Art Therapy	420713: Art Therapy		512301			
	Arts Administration	420712: Arts Administration - Art		501002			
Art History							
	History and Criticism of Art	420810: Art History	500703	500703		500703	
		420811: Museum and Cultural Heritage Studies		500703			
Interior Archit	ecture and Design	4226101 Interior Design	500408**	500408			
	Interior Design	422610: Interior Design 422612: Interior Design (MFA)	500408***	500408 500408			
		422602: First Professional Interior Design		500408			
School of Dan	ce	220201 Hat Processional Interior Design		500100			
	Dance	422810: Dance	500301**	500301			
		422812: Studio and Related Studies		500301			
		422813: American Dance Studies		500301			
		422814: Returning Professional		500301			
School of The							
	Theatre	428010: Theatre	500501**	500501		500501	
		428015: Costume Design	500501-0	500501			
		428020: Acting	500501**	500501			
		428025: Directing 428025: Liebting Design		500501 500501			
		<del>428035: Lighting Design</del> <del>428040: Seenie Design</del>		500501 500501			
		428045: Technical Production		500501			
		428050: Theatre Management		500501			
		428060: MS for Theatre Educators		500501			
		428080: Music Theatre - Theatre	500501**				
of Health and H							
Human Develo	opment and Family Science						
	Human Development and Family Science	255315: Human Development and Family Science	190701	190701		100404	
	Linear Calconer					190101	
	Human Sciences	255312: Human Development and Family Science				511505	
Human Science	Marriage and Family Therapy	255312: Fuman Development and Family Science 255360: Marriage and Family Therapy				511505	
Human Science	Marriage and Family Therapy	255360: Marriage and Family Therapy				511505 190101*	
	Marriage and Family Therapy es						
	Marriage and Family Therapy es Human Sciences	255360: Marriage and Family Therapy	510913**				
	Marriage and Family Therapy es Human Sciences Integrative Physiology	255360: Marriage and Family Therapy 250010: Human Sciences	510913** 513102**				
	Marriage and Family Therapy es Human Sciences Integrative Physiology Athletic Training	255360: Marriage and Family Therapy 250010: Human Sciences 254491: Athletic Training					
	Marriage and Family Therapy es Human Sciences Integrative Physiology Athletic Training Dietetics	255360: Marriage and Family Therapy 250010: Human Sciences 254491: Athletic Training 254411: Dietetics 254465: Exercise Physiology 254466: Sports Sciences	513102**	260908		190101*	
	Marriage and Family Therapy es Human Sciences Integrative Physiology Athletic Training Dietetics	255360: Marriage and Family Therapy 250010: Human Sciences 254491: Athletic Training 254411: Dietetics 254465: Exercise Physiology 254466: Sports Sciences 254467: Exercise Physiology	513102**	260908			
	Marriage and Family Therapy es Human Sciences Integrative Physiology Athletic Training Dietetics Exercise Physiology	255360: Marriage and Family Therapy 250010: Human Sciences 254491: Athletic Training 254411: Dietetics 254465: Exercise Physiology 254466: Sports Sciences 254467: Exercise Physiology 254468: Sports Nutrition	513102** 260908			190101*	
	Marriage and Family Therapy es Human Sciences Integrative Physiology Athletic Training Dietetics	255360: Marriage and Family Therapy 250010: Human Sciences 254491: Athletic Training 254411: Dietetics 254465: Exercise Physiology 254466: Sports Sciences 254467: Exercise Physiology 254468: Sports Nutrition 254410: Dietetics	513102** 260908 <del>513101</del>	260908		190101*	
	Marriage and Family Therapy es Human Sciences Integrative Physiology Athletic Training Dietetics Exercise Physiology	255360: Marriage and Family Therapy 250010: Human Sciences 254491: Athletic Training 254411: Dietetics 254465: Exercise Physiology 254466: Sports Sciences 254467: Exercise Physiology 254468: Sports Nutrition <u>254410: Dietetics</u> 254440: Food and Nutrition Science	513102** 260908	260908 260908		190101*	
	Marriage and Family Therapy es Human Sciences Integrative Physiology Athletic Training Dietetics Exercise Physiology Food and Nutrition	255360: Marriage and Family Therapy 250010: Human Sciences 254491: Athletic Training 254411: Dietetics 254465: Exercise Physiology 254466: Sports Sciences 254467: Exercise Physiology 254468: Sports Nutrition 254110: Dietetics 254440: Food and Nutrition Science 254445: Nutrition and Food Science	513102** 260908 <del>513101</del>	260908		190101* 260908	
Nutrition and 1	Marriage and Family Therapy es Human Sciences Integrative Physiology Athletic Training Dietetics Exercise Physiology	255360: Marriage and Family Therapy 250010: Human Sciences 254491: Athletic Training 254411: Dietetics 254465: Exercise Physiology 254466: Sports Sciences 254467: Exercise Physiology 254468: Sports Nutrition <u>254410: Dietetics</u> 254440: Food and Nutrition Science	513102** 260908 <del>513101</del>	260908 260908		190101*	
	Marriage and Family Therapy es Human Sciences Integrative Physiology Athletic Training Dietetics Exercise Physiology Food and Nutrition	255360: Marriage and Family Therapy 250010: Human Sciences 254491: Athletic Training 254411: Dietetics 254465: Exercise Physiology 254466: Sports Sciences 254467: Exercise Physiology 254468: Sports Nutrition 254110: Dietetics 254440: Food and Nutrition Science 254445: Nutrition and Food Science	513102** 260908 <del>513101</del>	260908 260908		190101* 260908	
Nutrition and i	Marriage and Family Therapy es Human Sciences Integrative Physiology Athletic Training Dietetics Exercise Physiology Food and Nutrition	255360: Marriage and Family Therapy 250010: Human Sciences 254491: Athletic Training 254411: Dietetics 254465: Exercise Physiology 254466: Sports Sciences 254467: Exercise Physiology 254468: Sports Nutrition 254110: Dietetics 254440: Food and Nutrition Science 254445: Nutrition and Food Science	513102** 260908 <del>513101</del>	260908 260908		190101* 260908	
Nutrition and i	Marriage and Family Therapy es Human Sciences Integrative Physiology Athletic Training Dietetics Exercise Physiology Food and Nutrition Human Sciences	255360: Marriage and Family Therapy 250010: Human Sciences 254491: Athletic Training 254411: Dietetics 254465: Exercise Physiology 254466: Sports Sciences 254467: Exercise Physiology 254468: Sports Nutrition <del>254410: Dietetics</del> 254440: Food and Nutrition Science 254445: Nutrition and Food Science 254445: Nutrition and Food Science	513102** 260908 <del>513101</del>	260908 260908 513101		190101* 260908	
Nutrition and i	Marriage and Family Therapy es Human Sciences Integrative Physiology Athletic Training Dietetics Exercise Physiology Food and Nutrition Human Sciences American Law for Foreign Lawyers	255360: Marriage and Family Therapy 250010: Human Sciences 254491: Athletic Training 254411: Dietetics 254465: Exercise Physiology 254466: Sports Sciences 254467: Exercise Physiology 254468: Sports Nutrition <u>254410: Dietetics</u> 254440: Food and Nutrition Science 254445: Nutrition and Food Science 254445: Nutrition and Food Science	513102** 260908 <del>513101</del>	260908 260908 513101 220202		190101* 260908	
Nutrition and i	Marriage and Family Therapy es Human Sciences Integrative Physiology Athletic Training Dietetics Exercise Physiology Food and Nutrition Human Sciences American Law for Foreign Lawyers	<ul> <li>255360: Marriage and Family Therapy</li> <li>250010: Human Sciences</li> <li>254491: Athletic Training</li> <li>254411: Dietetics</li> <li>254465: Exercise Physiology</li> <li>254466: Sports Sciences</li> <li>254467: Exercise Physiology</li> <li>254468: Sports Nutrition</li> <li>254409: Food and Nutrition Science</li> <li>254445: Nutrition and Food Science</li> <li>254445: Nutrition and Food Science</li> <li>313420: American Law for Foreign Lawyers</li> <li>313430: Business Law</li> </ul>	513102** 260908 <del>513101</del>	260908 260908 513101 220202 220205		190101* 260908	
Nutrition and i	Marriage and Family Therapy es Human Sciences Integrative Physiology Athletic Training Dietetics Exercise Physiology Food and Nutrition Human Sciences American Law for Foreign Lawyers	255360: Marriage and Family Therapy 250010: Human Sciences 254491: Athletic Training 254411: Dietetics 254465: Exercise Physiology 254466: Sports Sciences 254467: Exercise Physiology 254468: Sports Nutrition <del>254110: Dietetics</del> 254449: Food and Nutrition Science 254449: Food and Nutrition Science 254445: Nutrition and Food Science 254445: Nutrition and Food Science 254445: Nutrition and Food Science 313420: American Law for Foreign Lawyers 313430: Business Law 313434: Health Care Regulation	513102** 260908 <del>513101</del>	260908 260908 513101 220202 220205 220205		190101* 260908	
Nutrition and i	Marriage and Family Therapy es Human Sciences Integrative Physiology Athletic Training Dietetics Exercise Physiology Food and Nutrition Human Sciences American Law for Foreign Lawyers Business Law	<ul> <li>255360: Marriage and Family Therapy</li> <li>250010: Human Sciences</li> <li>254491: Athletic Training</li> <li>254411: Dietetics</li> <li>254465: Exercise Physiology</li> <li>254466: Sports Sciences</li> <li>254467: Exercise Physiology</li> <li>254468: Sports Nutrition</li> <li>254440: Food and Nutrition Science</li> <li>254445: Nutrition and Food Science</li> <li>254445: Nutrition and Food Science</li> <li>254445: Nutrition and Food Science</li> <li>313420: American Law for Foreign Lawyers</li> <li>313430: Business Law</li> <li>313436: Financial Regulation</li> <li>313436: Financial Regulation</li> <li>313437: Cybersecutiy, Privacy, and Technology Risk Management</li> <li>313439: Employment Law and HR Risk Management</li> </ul>	513102** 260908 <del>513101</del>	260908 260908 513101 220202 220205 220205 220205 220205 220205 220205 220205		190101* 260908	
Nutrition and i	Marriage and Family Therapy es Human Sciences Integrative Physiology Athletic Training Dietetics Exercise Physiology Food and Nutrition Human Sciences American Law for Foreign Lawyers Business Law	<ul> <li>255360: Marriage and Family Therapy</li> <li>250010: Human Sciences</li> <li>254491: Athletic Training</li> <li>254411: Dietetics</li> <li>254463: Exercise Physiology</li> <li>254463: Sports Sciences</li> <li>254463: Sports Nutrition</li> <li>254463: Sports Nutrition</li> <li>254440: Food and Nutrition Science</li> <li>254445: Nutrition and Food Science</li> <li>254445: Nutrition and Food Science</li> <li>254445: Nutrition and Food Science</li> <li>313420: American Law for Foreign Lawyers</li> <li>313430: Business Law</li> <li>313434: Health Care Regulation</li> <li>313436: Financial Regulation and Compliance</li> <li>313437: Cybersecurity, Privacy, and Technology Risk Management</li> <li>313432: Employment Law and HR Risk Management</li> <li>313421: Environmental Law and Policy</li> </ul>	513102** 260908 <del>513101</del>	260908 260908 513101 220202 220205 220205 220205 220205 220205 220205 220205 220205		190101* 260908	
Nutrition and i	Marriage and Family Therapy es Human Sciences Integrative Physiology Athletic Training Dietetics Exercise Physiology Food and Nutrition Human Sciences American Law for Foreign Lawyers Business Law	<ul> <li>255360: Marriage and Family Therapy</li> <li>250010: Human Sciences</li> <li>254491: Athletic Training</li> <li>254411: Dietetics</li> <li>254465: Exercise Physiology</li> <li>254466: Sports Sciences</li> <li>254467: Exercise Physiology</li> <li>254468: Sports Nutrition</li> <li>254410: Dietetics</li> <li>254440: Food and Nutrition Science</li> <li>254445: Nutrition and Food Science</li> <li>254445: Nutrition and Food Science</li> <li>254445: Nutrition and Food Science</li> <li>313420: American Law for Foreign Lawyers</li> <li>313430: Business Law</li> <li>313434: Health Care Regulation</li> <li>313435: Financial Regulation and Compliance</li> <li>313437: Cybersecurity, Privacy, and Technology Risk Management</li> <li>313421: Environmental Law and Policy</li> <li>313423: Juris Master</li> </ul>	513102** 260908 <del>513101</del>	260908 260908 513101 220202 220205 220205 220205 220205 220205 220205 220205 220207 220201		190101* 260908	
Nutrition and i	Marriage and Family Therapy es Human Sciences Integrative Physiology Athletic Training Dietetics Exercise Physiology Food and Nutrition Human Sciences American Law for Foreign Lawyers Business Law	<ul> <li>255360: Marriage and Family Therapy</li> <li>250010: Human Sciences</li> <li>254491: Athletic Training</li> <li>254411: Dietetics</li> <li>254465: Exercise Physiology</li> <li>254466: Sports Sciences</li> <li>254467: Exercise Physiology</li> <li>254468: Sports Nutrition</li> <li>254440: Food and Nutrition Science</li> <li>254440: Food and Nutrition Science</li> <li>254445: Nutrition and Food Science</li> <li>254445: Nutrition and Food Science</li> <li>254445: Nutrition and Food Science</li> <li>313420: American Law for Foreign Lawyers</li> <li>313430: Business Law</li> <li>313434: Health Care Regulation</li> <li>313437: Cybersecurity, Privacy, and Technology Risk Management</li> <li>313432: Employment Law and Policy</li> <li>313421: Environmental Law and Policy</li> <li>313424: Health Care Regulation</li> </ul>	513102** 260908 <del>513101</del>	260908 260908 513101 220202 220205 220205 220205 220205 220205 220207 220207 220201 220201		190101* 260908	
Nutrition and i	Marriage and Family Therapy es Human Sciences Integrative Physiology Athletic Training Dietetics Exercise Physiology Food and Nutrition Human Sciences American Law for Foreign Lawyers Business Law	<ul> <li>255360: Marriage and Family Therapy</li> <li>250010: Human Sciences</li> <li>254491: Athletic Training</li> <li>254411: Dietetics</li> <li>254465: Exercise Physiology</li> <li>254466: Sports Sciences</li> <li>254467: Exercise Physiology</li> <li>254468: Sports Nutrition</li> <li>254410: Food and Nutrition Science</li> <li>254440: Food and Nutrition Science</li> <li>254440: Food and Nutrition Science</li> <li>254445: Nutrition and Food Science</li> <li>254445: Nutrition and Food Science</li> <li>313420: American Law for Foreign Lawyers</li> <li>313430: Business Law</li> <li>313434: Health Care Regulation</li> <li>313434: Financial Regulation and Compliance</li> <li>313437: Cybersecurity, Privacy, and Technology Risk Management</li> <li>3134321: Environmental Law and Policy</li> <li>313423: Juris Master</li> <li>313424: Health Care Regulation</li> <li>313425: Legal Risk Management and HR Compliance</li> </ul>	513102** 260908 <del>513101</del>	260908 260908 513101 220202 220205 220205 220205 220205 220205 220205 220207 220201 220201 220201 220201		190101* 260908	
Nutrition and i	Marriage and Family Therapy es Human Sciences Integrative Physiology Athletic Training Dietetics Exercise Physiology Food and Nutrition Human Sciences American Law for Foreign Lawyers Business Law	<ul> <li>255360: Marriage and Family Therapy</li> <li>250010: Human Sciences</li> <li>254491: Athletic Training</li> <li>254411: Dietetics</li> <li>254465: Exercise Physiology</li> <li>254466: Sports Sciences</li> <li>254467: Exercise Physiology</li> <li>254468: Sports Nutrition</li> <li>254440: Food and Nutrition Science</li> <li>254445: Nutrition and Food Science</li> <li>25445: Nutrition and Good Science</li> <li>25445: Nutrition and Good Science</li> <li>25445: Nutrition and Good Science</li> <li>313420: American Law for Foreign Lawyers</li> <li>313434: Health Care Regulation</li> <li>313436: Financial Regulation and Compliance</li> <li>313437: Cybersecurity, Privacy, and Technology Risk Management</li> <li>313421: Environmental Law and Policy</li> <li>313421: Environmental Law and Policy</li> <li>313422: Health Care Regulation</li> <li>313423: Juris Master</li> <li>313424: Health Care Regulation</li> <li>313425: Legal Risk Management and HR Compliance</li> <li>313426: Financial Regulation and Compliance</li> </ul>	513102** 260908 <del>513101</del>	260908 260908 513101 220202 220205 220205 220205 220205 220205 220205 220205 220205 220205 220201 220201 220201 220201 220201		190101* 260908	
Nutrition and i	Marriage and Family Therapy es Human Sciences Integrative Physiology Athletic Training Dietetics Exercise Physiology Food and Nutrition Human Sciences American Law for Foreign Lawyers Business Law	<ul> <li>255360: Marriage and Family Therapy</li> <li>250010: Human Sciences</li> <li>254491: Athletic Training</li> <li>254411: Dietetics</li> <li>254465: Exercise Physiology</li> <li>254466: Sports Sciences</li> <li>254467: Exercise Physiology</li> <li>254468: Sports Nutrition</li> <li>254410: Dietetics</li> <li>254440: Food and Nutrition Science</li> <li>254445: Nutrition and Food Science</li> <li>254445: Nutrition and Food Science</li> <li>254445: Nutrition and Food Science</li> <li>313420: American Law for Foreign Lawyers</li> <li>313430: Business Law</li> <li>313430: Business Law</li> <li>313436: Financial Regulation</li> <li>313436: Financial Regulation</li> <li>313437: Cybersecurity, Privacy, and Technology Risk Management</li> <li>313421: Environmental Law and Policy</li> <li>313422: Legal Risk Management and HR Compliance</li> <li>313423: Legal Risk Management and HR Compliance</li> <li>313424: Health Care Regulation</li> <li>313425: Legal Risk Management and HR Compliance</li> <li>313426: Financial Regulation and Compliance</li> <li>313427: Gybersecurity, Privacy, and Technology Risk Management</li> <li>313426: Financial Regulation</li> </ul>	513102** 260908 <del>513101</del>	260908 260908 513101 220202 220205 220205 220205 220205 220205 220205 220205 220205 220205 220201 220201 220201 220201 220201 220201 220201		190101* 260908	
Nutrition and i	Marriage and Family Therapy es Human Sciences Integrative Physiology Athletic Training Dietetics Exercise Physiology Food and Nutrition Human Sciences American Law for Foreign Lawyers Business Law	<ul> <li>255360: Marriage and Family Therapy</li> <li>250010: Human Sciences</li> <li>254491: Athletic Training</li> <li>254411: Dietetics</li> <li>254465: Exercise Physiology</li> <li>254466: Sports Sciences</li> <li>254467: Exercise Physiology</li> <li>254468: Sports Nutrition</li> <li>254440: Food and Nutrition Science</li> <li>254445: Nutrition and Food Science</li> <li>25445: Nutrition and Good Science</li> <li>25445: Nutrition and Good Science</li> <li>25445: Nutrition and Good Science</li> <li>313420: American Law for Foreign Lawyers</li> <li>313434: Health Care Regulation</li> <li>313436: Financial Regulation and Compliance</li> <li>313437: Cybersecurity, Privacy, and Technology Risk Management</li> <li>313421: Environmental Law and Policy</li> <li>313421: Environmental Law and Policy</li> <li>313422: Health Care Regulation</li> <li>313423: Juris Master</li> <li>313424: Health Care Regulation</li> <li>313425: Legal Risk Management and HR Compliance</li> <li>313426: Financial Regulation and Compliance</li> </ul>	513102** 260908 <del>513101</del>	260908 260908 513101 220202 220205 220205 220205 220205 220205 220205 220205 220205 220205 220201 220201 220201 220201 220201		190101* 260908	

				Degree Level	Offered at FSU	J by Degree	CIP
College / Departme	ent / Program	Major Code : Major Code Description	BACH	MAST	SPEC	DOCT	PROF
College of Medicine							
Medical Schoo	1						
	Medicine	621201: Medicine					511201
Health Science	es Interdisciplinary						
	Biomedical Sciences	620100: Biomedical Sciences				260102	
		620101: Research in Biomedical Sciences		260102*			
		620102: Bridge to Clinical Medicine		260102*			
	Interdisciplinary Medical Sciences	620120: Clinical Professions	510000				
		620122: Community Patient Care	510000				
	N	620124: Health Management, Policy, and Information	510000			261501	
	Neuroscience	620112: Neuroscience - BMS 620130: Dhysician Assistant Studios		510012		261501	
College of Motion Bistu	Physician Assistant Studies	620130: Physician Assistant Studies		510912			
College of Motion Pictu Film School	ire Arts						
1 min School	Motion Picture Arts	400102: Motion Picture Arts - Production	500602**	500602			
	Noton Pletale Pho	400103: Animation and Digital Arts	500602**	500002			
	Motion Picture Arts Writing	400111: Motion Picture Arts - Writing	500002	500504			
College of Music							
Music							
	Arts Administration	447208: Arts Administration - Music		501002			
	Music - Liberal Arts	449300: Music - Liberal Arts	500901**	500901			
		449320: Jazz	500901				
		449321: Sacred Music	500901				
		449322: Commercial Music	500901				
	Music Education	447250: Music Education	131312**	131312		131312	
		447251: Choral Music Education	131312**				
		447252: Instrumental Music Education	131312**				
	Music Performance	447209: Piano Pedagogy	500903**	500903			
		447210: Musie Performance	<del>500903**</del>	<del>500903</del>		<del>500903</del>	
		447221: Jazz Studies		500903			
		447223: Jazz Performance	500903				
		447231: Brass Performance	500903**	500903		500903	
		447232: Harp Performance	500903**	500903		500903	
		447233: Organ Performance	500903**	500903		500903	
		447234: Percussion Performance	500903**	500903		500903	
		447235: Piano Performance	500903**	500903		500903	
		447236: String Performance	500903**	500903		500903	
		447237: Voice Performance	500903**	500903		500903	
		447238: Woodwind Performance	500903**	500903		500903	
		447239: Harpsichord Performance	500903*,**	500903*		500903*	
		447241: Guitar Performance	500903**				
		447280: Choral Conducting		500903			
		447281: Instrumental Conducting		500903			
		447285: Accompanying		500903			
		447290: Music Theatre - Music	500903**	500903			
	Music Theory and Composition	447220: Music Composition	500904**	500904		500904	
		447270: Music Theory	500904	500904		500904	
	Music Therapy	447260: Music Therapy	512305**	512305			
	Musicology	447271: Musicology		500905		500905	
	Opera Production	447242: Opera Production		500908			
College of Nursing							
Nursing							
	Doctor of Nursing Practice	247320: Nursing Practice - Health Systems Leadership					<del>513818</del>
		247321: Nursing Practice - Family Nurse Practitioner					513818
		247322: Acute Care Nurse Practitioner					513818
		247323: Psychiatric Mental Health Nurse Practitioner					513818
		247324: Lifestyle Medicine	512001**	<del>513801</del>			513818
	Nursing	247310: Nursing	513801** 513801	<del>313001</del>			
		2 <del>47312: Nursing (RN-BSN)</del> 247 <del>313: Nursing - Accelerated BSN</del>	513801 513801				
		247314: Nursing	515001			513808	
		247315: Nursing Nurse Educator		513801		515606	
		247316: Nurse Leader		513801 513801			
		247318: Nursing - Veterans BSN	513801	51300F			
College of Social Scienc	es and Public Policy	- notor through total and the	515001				
African-Ameri	-						
	African-American Studies	328110: African-American Studies	050201				
Asian Studies							
	Asian Studies	321710: Asian Studies	050103	050103			
		321711: Asian Studies / Business	050103				
Demography		·					
017	Demography	328910: Demography		450501			
Economics							
	Applied Economics	322215: Applied Economics		450602*			
	Economics	322210: Economics	450603**	450603*		450603	

llege / Departm				-	el Offered at F		
liege / Departin	ent / Program	Major Code : Major Code Description	BACH	MAST	SPEC	DOCT	PROF
Geography							
	Environment and Society	324625: Environment and Society	030101				
	Geography	324610: Geography	450701	450701		450701	
		324620: Environmental Studies	450701				
		324630: Geographic Information Systems		450701*			
	Geographic Information Science	324640: Geographic Information Science		450702			
Health Policy	Research						
	Public Health	326120: Public Health	512201	512201			
International	Affairs						
	International Affairs	329910: International Affairs	450901	450901			
Political Scien	ce						
	Political Science	324910: Political Science	451001	451001*		451001	
		324911: Applied American Politics and Policy		451001			
Public Admin	istration	rr ···································					
	Public Administration	325110: Public Administration		440401		440401	
Russian / Fast	European Studies			110101		110101	
Russiani/ Last	Russian and East European Studies	328710: Russian and East European Studies	050105	050105			
Social Science	-	526710. Russian and East European Studies	050105	050105			
Social Science	Interdiscplinary Social Science	328810: Interdiscplinary Social Science	450101				
			050134				
	Latin-American and Caribbean Studies	328820: Latin-American and Caribbean Studies					
0.11		328821: Latin-American and Caribbean Studies / Business	050134				
Sociology							
	Sociology	329010: Sociology	451101	451101		451101	
		329011: Applied Social Research		451101			
		329012: Sociology of Aging and Health		451101			
Urban Plannir	0						
	Urban and Regional Planning	329720: Urban and Regional Planning		040301		040301	
lege of Social Work							
Social Work							
	Social Work	338910: Social Work		511503		440701	
		338911: Social Work (BSW)	440701**				
dman College of Ho	spitality						
Dedman Colle	ege of Hospitality						
	Entrepreneurship	205720: Hospitality Entrepreneurship		520101			
	Hospitality Management	205710: Hospitality and Tourism Management	520901**				
	1, 0	205712: Global Club Management and Leadership	520901**				
	Recreation and Tourism Management	206010: Recreation and Tourism Management	310301				
Moran College of H	0						
-	ollege of Entrepreneurship						
Jiin Moran Ge	Entrepreneurship	640110: Commercial Entrepreneurship	520701**				
	Entrepreneursinp	640120: Social Entrepreneurship	520701**				
			520701	520701			
		640130: Product Development		520701			
		640140: Social and Sustainable Enterprises		520701			
		640150: STEM Entrepreneurship	520701**				
	eneurship						
Retail Entrepr			190901**				
Retail Entrepr	Retail Entrepreneurship	640210: Retail Entrepreneurship	190901**				
Retail Entrepr	Retail Entrepreneurship	640210: Retail Entrepreneurship 640220: Textiles and Apparel Entrepreneurship	190901**	190901			
	Retail Entrepreneurship		190901**	190901			
)TES:			190901**	190901			
)TES: egree Program Leve	l Not Published		190901**	190901			
DTES: egree Program Leve imited Access Prog	l Not Published ram		190901**	190901			
DTES: egree Program Leve imited Access Prog	l Not Published				ст сл		~ <b>T</b>
DTES: egree Program Leve imited Access Prog	l Not Published ram <del>ling or temporary suspension.</del>		BAG	сн ма	<b>ST SP</b> 108	EC DO	CT 1 64

<u>Academic Year</u> - Usually, consecutive fall and spring semesters, currently August through April; sometimes, however, summer semester is included in the term "academic year." In Florida, the summer term precedes fall and spring semesters in the school year.

<u>Administrative and Professional (A&P)</u> - A pay plan for middle and upper level administrative and professional positions. This pay plan category combines administrative employees, who are responsible for formulating, interpreting, and implementing policies that affect the activities of the University, with professional employees, whose responsibilities are on a recognized level of comparability with the instruction and research personnel of the University.

<u>Articulation Agreement</u> - The articulation agreement between all 28 Florida state/community colleges and the twelve state universities enables students to complete an associate in arts degree at any Florida state/community college and be admitted automatically into available upper division programs for the last two years of course work at any of the twelve state universities.

<u>Board of Education, State</u> - Board consisting of the Commissioner of Education and seven appointed members. This Board oversees Florida's education from kindergarten through graduate school (K-20) and the 13-member Boards of Trustees for each of the 12 public universities. See page 9 for a complete list of the board members.

<u>Board of Governors, Florida</u> - A 17-member board which coordinates the State University System and supports the role of the 11 individual University Boards of Trustees. The Florida Board of Governors is composed of 14 appointed members, the Commissioner of Education, the Chair of the Advisory Council of Faculty Senates, and the President of the Florida Student Association. See page 9 of this Fact Book for a complete list of the board members. More information can be found online at: <u>flbog.org</u>

<u>Board of Trustees, Florida State University</u> - A 13-member board which governs Florida State University. It is composed of six members appointed by the Governor, five members appointed by the Florida Board of Governors, the chair of the Faculty Senate, and the president of the student body. The trustees are appointed by the Governor, subject to confirmation by the Senate, and serve for staggered four-year terms. The board of trustees performs duties as assigned by law or by rule of the Florida Board of Education. See page 8 for a complete list and brief biography of the board members. More information can be found online at: <u>trustees.fsu.edu</u>

<u>Chancellor of the State University System</u> - Functions as Chief Executive Officer of the SUS. Responsible for the formulation of plans and programs and for providing overall direction and management to all areas of the SUS within authority delegated by the Board of Governors. Plans and initiates programs concerning all phases of operations within the SUS. Acts as Chief Budget Officer.

<u>CIP (Classification of Instructional Programs) Discipline Code</u> - These codes represent a nationally used, common taxonomy for the classification of higher education degree programs. The CIP classification describes content of the programs at three levels with each providing varying levels of detail. A directory of the CIP codes can be found online at: <a href="https://ncse.ed.gov/ipeds/cipcode">ncse.ed.gov/ipeds/cipcode</a>

<u>Common Course Numbering System</u> - Developed in 1978, the common course numbering system is a statewide system of prefixes and numbers for courses offered by all postsecondary and participating private institutions in Florida. Its purpose is to make transferring easier by identifying equivalent courses, all of which carry the same prefix and last three digits; the title of the course may vary at different institutions.

<u>Contracts and Grants (C&G) Budget</u> - A budget entity which deals primarily with sponsored research activities and federally-funded educational grants. Also called Sponsored Research budget.

<u>Credit Hour</u> - College credit is the type of credit assigned to courses or course equivalent learning that is part of an organized and specified program leading to a graduate, baccalaureate, or associate degree. One (1) college credit is based on the learning expected from the equivalent of fifteen (15) fifty-minute periods of classroom instruction. Credits for such things as laboratory instruction, internships, and clinical experience are determined by the institution based on the proportion of direct instruction to the laboratory exercise, internship hours, clinical practice hours (Source: 6A-10.033 (1)(a), FAC).

Educational and General (E&G) Budget - A budget entity which provides instructional programs leading to formal degrees, and for research and public service programs.

<u>Faculty Assignments, Commitments, and Effort Certification Tracking (FACET)</u> - System for tracking how an employee spent his/her paid university time during the period on each major academic function/activity. Reporting is on a basis of 100% of total time (in whole numbers), and portions of that time, regardless of the level of funded semester or monthly FTE.

<u>Faculty</u> - This category includes all individuals in the educational program who hold the title of Professor, Associate Professor, Assistant Professor, and Instructor, including those with titles preceded by the term "visiting," "adjunct," "clinical," or any other designation. The collective bargaining agreement currently in force includes in the faculty population all Developmental Research School (university lab school) personnel, all University Librarian classifications, staff physicists, and the President.

Fiscal Year - A 12-month period running from July 1 through the following June 30.

<u>Florida Endowment Trust Fund for Eminent Scholars</u> - The Trust Fund established in the State Treasury for Eminent Scholars provides the opportunity for each state university to match and receive challenge grants to create endowments for selected eminent scholars to occupy Chairs within the university.

<u>FTIC (first-time-in-college)</u> - An entering freshman, or a first-year student attending college for the first time at the undergraduate level. Includes students enrolled in the fall term who attended college for the first time in the prior summer term. Also includes students who entered with advanced standing (college credits earned before graduation from high school).

<u>Full-time Equivalent (FTE) Student Calculation Factors</u> – In 2016, the Florida Board of Governors adopted the national standard for Student Full-time Equivalent. All FTE calculations in the Fact Book (including previous years) were updated to the new standard. For undergraduate credit hours, the annual sum is divided by 30. For graduate credit hours, the annual sum is divided by 24. Medical (MD) hours (Grad III) are excluded in the credit hour calculation, but the MD Headcount is added to the total generated FTE.

<u>Full-Time Equivalent (FTE) Employee</u> - A numerical designator for an appointment based on 100% for full time. An FTE for a full-time employee is 1.00. (Two people each serving in half-time faculty positions would equal, together, one FTE position.)

<u>Full-Time Equivalent (FTE) Student</u> - A measure of student enrollment based on the number of student credit hours for which students enroll. See definition of *Full-time Equivalent FTE Student Calculation Factors* for other FTE equivalencies.

<u>Full-Time Student</u> - Generally classified as an undergraduate student taking 12 hours or more in the fall or spring, 9 hours or more in the summer; or a graduate student taking 12 hours in any semester.

<u>Instruction and Research Data File (IRDF)</u> - A file generated from the Faculty Assignments, Commitments, and Effort Certification Tracking (FACET) file which contains detailed data on course section, enrollment, and credit hours, as well as funding and demographic information on instructors.

<u>IPEDS</u> (Integrated Postsecondary Education Data System) - IPEDS is the core postsecondary education data collection program in the U.S. Department of Education's National Center for Education Statistics (NCES). It was designed to help NCES meet its mandate to report full and complete statistics on the condition of postsecondary education in the United States. It is a single, comprehensive data collection system developed to encompass all institutions and organizations whose primary purpose is to provide postsecondary education. IPEDS is built around a series of interrelated surveys to collect institution-level data in such areas as enrollment, program completions, faculty and staff, and financing.

<u>Major Code</u> - A six-digit number assigned to an area of study designated as the student's major field. For internal classifying and reporting, the major code was replaced in Fall 2013 by the Academic Plan which is an alpha-numeric representation of the student major and degree type, combined. Major codes are still maintained on the Degree Program Inventory *(see Appendix A)*.

<u>Major Field of Study</u> - Students are classified as majors according to their selection of a primary field of study. This field must be selected from approved degree programs and university approved majors within each degree program.

<u>Occupation Code</u> - A four-digit code which indicates the title and general description of the position to which a person is appointed. Occupation codes range from 0001 to 9179 and 9199 to 9499 for regular salaried positions. The range 9180-9198 is reserved for student related titles. Graduate assistants, post doctorates and fellows are appointed to classifications within this range. All codes within this latter range are paid through OPS funds. Faculty, A&P, and USPS may be appointed on OPS in the entire range of occupation codes; this, however, is limited primarily to faculty appointments.

<u>Operating Budget</u> - An expenditure plan developed for each fiscal year. The plan must conform to the annual allocation/appropriation and list estimated expenditures by budget category for the year.

<u>Other Personal Services (OPS)</u> - This is one of two sources of salary funds. Persons paid from OPS are performing temporary work of some nature. There is no continuing obligation on the part of the state toward persons on OPS appointments.

<u>Preliminary Headcount Enrollment</u> - The enrollment taken from the official data files of the university as of the end of the 28th calendar day of the term. This figure includes all students, fundable and non-fundable, who are on the Student Instruction File.

<u>Race/Ethnicity</u> - Categories used to describe groups to which individuals belong, identify with, or belong in the eyes of the community. The categories do not denote scientific definitions of anthropological origins. They are used to categorize U.S. citizens, resident aliens, and other eligible non-citizens.

## **Glossary of Terms**

<u>Race/Ethnicity Categories</u> - Beginning in 2010, a new methodology for reporting race/ethnicity was required by the U.S. Department of Education (<u>https://nces.ed.gov/ipeds/Section/ana Changes to 25 2007 169</u>). United States citizens and resident aliens are asked to first designate ethnicity as: Hispanic or Latino *or* Not Hispanic or Latino. Second, individuals are asked to indicate one or more races that apply among the following: American Indian or Alaska Native, Asian, Black or African American, Native Hawaiian or Other Pacific Islander, or White.

State Fundable Student Credit Hours - Those student credit hours for which the University receives funding by the state.

Student Classification Level (from Student Information File) - Students are classified on division levels as follows:

Lower Division:	A student who has earned fewer than 60 semester credit hours, or a student who has not been admitted to upper division.
Upper Division:	A student who has earned 60 or more semester credit hours, or has an associate of arts (AA) degree, or is working toward an additional bachelor's degree.
Beginning Graduate:	A graduate student who has been formally admitted to a graduate degree program but who is not an advanced graduate student.
Advanced Graduate:	A graduate student who has been formally admitted to a recognized Doctoral or Post- Master's degree program.
Unclassified:	A student not admitted to a degree program, or not seeking a degree.
Student Course Loads (FSU Bulletin)	- Students are classified on the basis of semester hours earned as follows:
Freshman:	Zero to 29 semester hours
Sophomore:	30 to 59 semester hours
Junior:	60 to 89 semester hours and all lower division requirements
Senior:	90 semester hours or student seeking a second bachelor's degree
Graduate:	Any student admitted to a graduate program
Unclassified:	Any student not yet admitted to a degree program, including: Special Non-Degree Seeking without Baccalaureate Degree Special Non-Degree Seeking with Baccalaureate Degree Provisional Transient High School Students

<u>Student Credit Hours</u> - A measure which is equal to the product of the number of students enrolled in a course section times the number of credit hours for the course section. Student Credit Hours for which the University receives funding by the state are called State Fundable Student Credit Hours (SFSCH). Not all SCH are fundable - for instance, credit hours produced by some fee waivers and by students enrolled for audit are not state fundable.

Lower Level SCH:	Hours generated by courses numbered between 1000 and 2999.
Upper Level SCH:	Hours generated by courses numbered between 3000 and 4999.
Graduate I Level SCH:	Hours generated by courses numbered between 5000 and 8999 and not Graduate II or Graduate III courses.
Graduate II Level SCH:	Hours generated by courses numbered between 5000 and 8999 and student's classification level is Advanced Graduate or the degree level sought is Advanced Master's, Specialist, Juris Doctorate, or Doctorate. The student program category must be an authorized Doctoral degree program.
Graduate III Level SCH:	Hours generated by courses numbered between 5000 and 9999 and course section type is Medical.

<u>Student Instruction File (SIF)</u> - A Florida Board of Governor's required file prepared five times annually (summer final, fall preliminary, fall final, spring preliminary, spring final) which contains specific data on all students, enrollments, course sections, degrees, and credit hours.

<u>Tenure</u> - The condition attained by a faculty member through highly competent scholarly activities which assures the faculty member security of employment and immunity from reprisals or threats due to an intellectual position or belief which may be unpopular, and which guarantees annual reappointment for that faculty member until voluntary resignation, retirement, or removal for adequate cause.